

WH2950XL Water Hammer Arrestor

TAG____

Dimensional Data (inches and [mm]) are Subject to Manufacturing Tolerances and Change Without Notice



FEATURES

Sizes: ___ A ___B ___C __D __E ___I

Temperature range

33° F to 180°F

End connections

Threaded ANSI/ASME B1.20.1

PRESSURE

Maximum transient pressure surge, with arrestor properly sized and placed in the water supply system, will not rise above 150 psi following quick valve closure. Maximum static pressure: 150 psi. For best performance, static line pressure should not exceed 85 psi; contact the factory for proper sizing if static pressure is greater.

APPLICATION

Ideal for use where lead free fittings are required. Designed to protect residential, commercial and industrial water lines during pressure surges following quick valve closure. This excessive pressure surge is absorbed by the pre-charged cushion of air permanently sealed within the water hammer arrestor. The water hammer arrestor may be installed within a stud bay without the need for an access panel.

STANDARDS COMPLIANCE

- ASSE® Listed 1010
- ANSIA112.26.1

LEAD PLUMBING LAW COMPLIANCE

(0.25% MAX. WEIGHTED AVERAGE LEAD CONTENT)

Lead Plumbing Law Certified by IAPMO R&T

MATERIALS

Body Copper Tube (seamless, Type "L")

Tailpiece Low Lead Brass

Piston Acetal (NSF Listed) Polycarbonate or Low

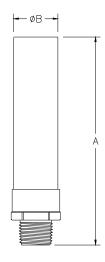
Lead Brass

O-rings Buna nitrile or EPDM (FDA approved)

Solder Lead Free

DIMENSIONS & WEIGHTS (do not include pkg.)

MODEL	PDI	MNPT	DIMENSIONS	(approximate)	AIR CHAMBER	FIXTURE	
MODEL	SIZE	THD.	А	В	VOLUME In. ³ [Cent. ³]	UNIT CAPACITY	
WH2950-A-XL	Α	1/2[15]	5 1/4[133]	1 1/8[29]	3.5[57]	1-11	
WH2950-B-XL	В	3/4[20]	5 5/8[143]	1 5/8[41]	4.3[70]	12-32	
WH2950-C-XL	С	1[25]	7 1/2[191]	1 5/8[41]	6.5[107]	33-60	
WH2950-D-XL	D	1[25]	9 5/16[237]	1 3/4[44]	10.0[164]	61-113	
WH2950-E-XL	Е	1[25]	10 1/4[260]	2 1/2[64]	22.4[367]	114-154	
WH2950-F-XL	F	1[25]	10 7/8[276]	2 7/8[73]	34.4[564]	155-330	



SPECIFICATIONS

The Water Hammer Arrestor shall be ANSI 3rd party certified to comply with states' lead plumbing law 0.25% maximum weighted average lead content requirement, consist of a copper body with a low lead brass hexagonal male pipe threaded inlet, an acetal, polycarbonate or low lead brass piston with Buna Nitrile or EPDM o-rings and lead free solder. The device shall be pre-charged and sealed at the factory.

ZURN LIGHT COMMERCIAL PLUMBING PRODUCTS ♦ 1801 Pittsburgh Ave. ♦ Erie, PA 16514 Phone: 814/455-0921 ♦ Fax: 814/454-7929 ♦ World Wide Web: www.zurn.com

> Rev. Date: 10/02/12 C.N. No. 124776 Dwg. No. 310534 Product No. WH2950XL



WH2950XL Water Hammer Arrestor

TAG

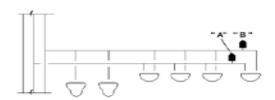
Dimensional Data (inches and [mm]) are Subject to Manufacturing Tolerances and Change Without Notice SIZING & PLACING DATA

TABLE I											
MODEL WH2950XL (SIZES)	Α	В	С	D	E	F					
FIXTURE UNITS	1 TO 11	12 TO32	33 TO 60	61 TO 113	114 TO 154	155 TO 330					

		TABLE	II							
	FIXTURE UN	IITS SIZING	INFORMA	TION						
	TYPES OF SUPPLY	FIXTURE-UNITS								
FIXTURE	TYPES OF SUPPLY		PUBLIC		PRIVATE					
	CONTROL	TOTAL	C.W	H.W	TOTAL	C.W	H.W			
WATER CLOSET	FLUSH VALVE	10	10	N/A	6	6	N/A			
WATER CLOSET	FLUSH TANK	5	5	N/A	3	3	N/A			
PEDESTAL URINAL	FLUSH VALVE	10	10	N/A	N/A	N/A	N/A			
STALL OR WALL URINAL	FLUSH VALVE	5	5	N/A	N/A	N/A	N/A			
STALL OR WALL URINAL	FLUSH TANK	3	3	N/A	N/A	N/A	N/A			
LAVATORY	FAUCET	2	1 1/2	11/2	1	1	1			
BATHTUB	FAUCET	4	2	3	2	1 1/2	1 1/2			
SHOWER HEAD	MIXING VALVE	4	2	3	2	1	2			
BATHROOM GROUP	FLUSH VALVE CLOSET	N/A	N/A	N/A	8	8	3			
BATHROOM GROUP	FLUSH TANK CLOSET	N/A	N/A	N/A	6	6	3			
SEPARATE SHOWER	MIXING VALVE	N/A	N/A	N/A	2	1	2			
SERVICE SINK	FAUCET	3	3	3	N/A	N/A	N/A			
LAUNDRY TUBS (1-3)	FAUCET	N/A	N/A	N/A	3	3	3			
COMBINATION FIXTURE	FAUCET	N/A	N/A	N/A	3	3	3			

The fixture unit valves shown in Table II represent the standard ratings used by engineers to size water distribution systems and are also used to size water hammer arrestors. Match total fixture units to correct model of water hammer arrestors required from Table I. All sizing data in this brochure are based on flow velocities of 10 F.P.S. or less. The sizing method was designed with a maximum velocity of 10 F.P.S. to offer assurance that the Water Hammer Arrestor is capable of handling shock of maximum intensity that may be encountered.

EXAMPLE - Fig 1 C.W. =26 Fixture Units Needs -2950XL-B H.W. =6 Fixture Units Needs -2950XL-A



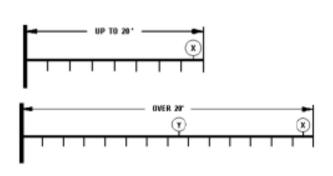
MULTI-FIXTURE BRANCH LINES

Rule 1 - Branch lines of 20 feet or less.

Water Hammer Arrestor should be placed at the end of the branch line between the last two fixtures served, as shown at right. Select required model using fixture unit sizing.

Rule 2 - Branch lines exceeding 20 feet.

An additional Water Hammer Arrestor should be placed as shown at right. Select required models using fixture unit sizing. The sum of the fixture unit ratings of units X and Y shall be equal to or greater than the demand of the branches.



LONG RUNS OF PIPING TO REMOTE EQUIPMENT

TABLE III												
FOR FLOW PRESSURES UP 85 PSIG												
LENGTH		NOMINAL PIPE DIAMETER										
OF PIPE	1/2"		3/4"		1"		1 1/4"		1 1/2"		2"	
	*	**	*	**	*	**	*	**	*	**	*	**
25'	Α	В	Α	В	В	С	С	D	D	Ε	Ε	F
50'	Α	В	В	С	С	D	D	Ε	Ε	F	F	CF
75'	В	С	С	D	D	Ε	ΑE	F	F	CF	EF	FF
100'	С	D	D	Ε	Ε	F	F	CF	CF	EF	FF	EFF
125'	С	D	D	Ε	Ε	CF	ΑF	DF	EF	FF	EFF	BFFF
150'	D	Ε	Ε	F	F	CF	DF	FF	FF	DFF	FF	FFFF

When long runs of piping are employed to serve a remote item of equipment, the Water Hammer Arrestor should be located as close as possible to the point of quick closure (see Fig. 4).

The size and quantity of Water Hammer Arrestor to be installed in branch lines is shown in Table III. Ideally, the flow pressure in branch lines serving fixtures should never exceed 55 PSIG. Pressure reducing valves should be installed to maintain proper pressure. When, however, flow pressures of 65 to 85 PSIG are used, the next larger size Water Hammer Arrester should be selected (see Table III).



ZURN LIGHT COMMERCIAL PLUMBING PRODUCTS ♦ 1801 Pittsburgh Ave. ♦ Erie, PA 16514 Phone: 814/455-0921 ♦ Fax: 814/454-7929 ♦ World Wide Web: www.zurn.com

Rev. Date: 10/02/12 C.N. No. 124776 Dwg. No. 310534 Product No. WH2950XL