

Model 975XLHBM

Hydrant Backflow Meter Assembly

Application

Designed for use in measurement of potable water from a fire hydrant or other non-permanent installation where flow is in one direction only. Protects against both backsiphonage and backpressure of contaminated water into the potable water supply. NH (NST) adapters allow for connection to 2 1/2" Fire hydrant (inlet) and 2 1/2" Fire hose (outlet). Assembly shall provide protection where a potential health hazard exists.

Standards Compliance

Model 975XLHBM Hydrant Backflow Meter meets the design requirements of most national standards. Due to the portability of the assembly, there are no national approvals available.

Meter meets the requirements of: ANSI / AWWA C701-88 Class II

Materials

Main valve body
Access covers
Cast Bronze ASTM B 584
Cast Bronze ASTM B 584
Fasteners
Stainless Steel, 300 Series
Elastomers
Silicone (FDA approved)
Buna Nitrile (FDA approved)

Polymers Noryl™, NSF Listed Springs Stainless steel, 300 series


Meter body Aluminum

Connections Cast Brass ASTM B 584 Gate Valve body Brass ASTM B 584 Alloy

C85700

Features

Sizes: 2" Backflow Preventer Maximum intermittent flow rate 250 GPM Maximum rated flow rate 160 GPM Maximum working water pressure 175 PSI Maximum working water temperature 180°F Hydrostatic test pressure 350 PSI Hose connection (2-1/2") NH (NST) Female Inlet (NFPA 1963) Male Outlet



Options

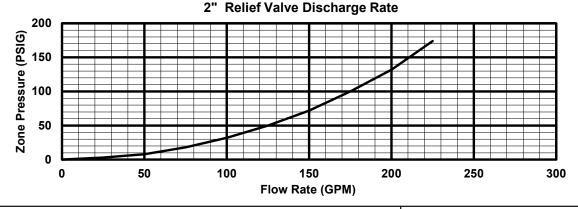
□ - With US gal. register□ CFM - With cu. ft. register□ CMM - With cu. meter register

☐ LM - Less water meter

☐ L - Less inlet and outlet hose connections (2-1/2" FNPT inlet, 2" FNPT outlet)

Accessories

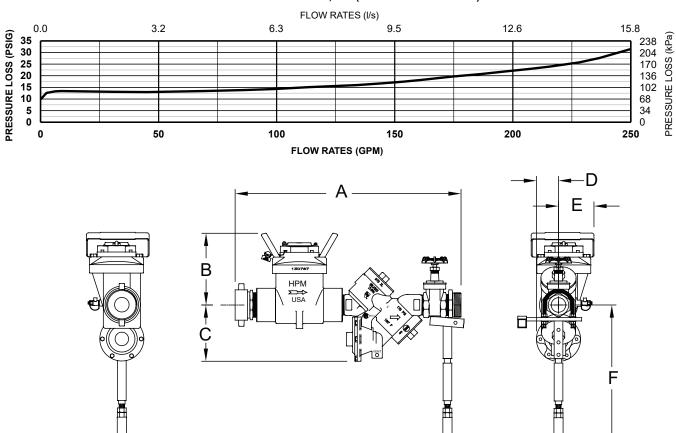
- □ Repair kit (rubber only)□ QT-SET Quick Test Fitting Set
- Utilizes approved ZURN WILKINS Reduced Pressure Principle Backflow Preventer for maximum protection against backflow conditions.
- Class II Turbine type meter insures accurate measurement.
- Check valve access covers allow for ease of maintenance without disassembly of the entire valve.
- Hard anodized aluminum meter design results in a lighter weight product ideal for temporary installations.
- Outlet shut-off valve allows for fast and easy flow adjustment.
- Inlet screen to protect meter from potential damage caused by foreign debris.
- Lifting handles allow for quick installation to hydrant.
- Adjustable support stand for positive support.
- 2-1/2" brass inlet swivel fitting for fast installation.
- Straightening vanes for increased accuracy of measurement.



Zurn Water, LLC | Wilkins
1747 Commerce Way, Paso Robles, CA U.S.A. 93446 Ph. 855-663-9876, Fax 805-238-5766
In Canada | Zurn Industries Limited
7900 Goreway Drive, Unit 10, Brampton, Ontario L6T 5W6, 877-892-5216
www.zurn.com

Rev. G Date: 3/24 Document No. BF-975XLHBM Product No. Model 975XLHBM Patent zurn.com/patents

MODEL 975XLHBM, 2" (STANDARD & METRIC)



Dimensions & Weights (Do Not Include Pkg.)

			DIMENSIONS (approximate)																
	SIZE		A		В		С .		D		E		F			WEIGHT			
													MAX		MIN				
	in.	mm	in.	mm	in.	mm	in.	mm	in.	mm	in.	mm	in.	mm	in.	mm	lbs.	kg	
Г	2	50.8	27	685.8	8	203.2	6 3/4	171.4	3	76.2	4	101.6	27 1/4	692.2	7 1/2	190.5	40.6	18.4	

