Commercial Drainage

COD0122 Customer Guide





UTHW



Effective January 1, 2022 Replaces All Previous Price Lists

ZURN.COM US 1.855.0NE.ZURN CANADA 1.877.892.5216

CODO122

UPDATE NOTIFICATION
TABLE OF CONTENTS - BY SECTION

2 2

1

UPDATE NOTIFICATION

We updated and renamed our Light Commercial Customer Guide (ZMKTG230-01). Please reference the Commercial Drainage Customer Guide (230-001) for the latest product line and information.

TABLE OF CONTENTS - BY SECTION

EZ1™

EZ-5 5" TOP ASSEMBLY ADJUSTABLE ON GRADE FLOOR DRAIN WITH EZI™ TECHNOLOG	GY 6
EZ-6 6" TOP ASSEMBLY ADJUSTABLE ON GRADE FLOOR DRAIN WITH EZI™ TECHNOLOU	GY 7
EZ1™ 5" TOP ASSEMBLY ADJUSTABLE FLOOR DRAIN WITH EZI TECHNOLOGY	8
EZ1-6 6" TOP ASSEMBLY ADJUSTABLE FLOOR DRAIN WITH DECK PLATE AND EZI™ TECHNOLOGY	9
EZ2 5" TOP ASSEMBLY ADJUSTABLE FLOOR DRAIN WITH DECK PLATE AND EZI™ TECHNOLOGY	10
EZC 5" TOP ASSEMBLY ADJUSTABLE FLOOR CLEANOUT WITH EZ1™ TECHNOLOGY	11
EZC-6 6" TOP ASSEMBLY ADJUSTABLE FLOOR CLEANOUT WITH EZI™ TECHNOLOGY	12
EZC2 5" TOP ASSEMBLY ADJUSTABLE FLOOR CLEANOUT WITH DECK PLATE AND EZI™ TECHNOLOGY	13
FD2 5" TOP ASSEMBLY ADJUSTABLE FLOOR DRAIN WITH DECK PLATE	14
CO2 5" TOP ASSEMBLY ADJUSTABLE FLOOR CLEANOUT WITH DECK PLATE	15

FLOOR DRAINS

	10
FD 3" X 4" ADJUSTABLE FLOOR DRAIN	18
FD1 ROUND TOPS	19
FD1 SQUARE TOPS	20
FD2 5" TOP ASSEMBLY ADJUSTABLE FLOOR DRAIN WITH DECK PLATE	21
FD2210 ADJUSTABLE FLOOR DRAIN	21
FD2240 WOOD DECK DRAIN CAST IRON NO-HUB CONNECTION	22
FD2283 SQUARE TOP DECORATIVE FLOOR DRAIN	22
FD2330 HEAVY-DUTY ADJUSTABLE FLOOR DRAIN	22
FD2340 MEDIUM-DUTY ADJUSTABLE FLOOR DRAIN	23
FD2350 HEAVY-DUTY FLOOR DRAIN	23
FD2360 LARGE CAPACITY FLOOR DRAIN	24
FD2200 SMALL AREA FLOOR DRAIN PVC OR ABS SOLVENT WELD CONNECTION	24
FD2200-NT SMALL AREA FLOOR DRAIN CAST IRON NO-HUB CONNECTION	25
FD2201 GENERAL PURPOSE FLOOR DRAIN 2" X 3" PVC OR ABS CONNECTION	25
FD2202 GENERAL PURPOSE FLOOR DRAIN 3" X 4" PVC OR ABS CONNECTION	26
FD2220 MEDIUM-DUTY FLOOR DRAIN	26
FD2254 SHOWER DRAIN - ROUND	27
FD2254 SHOWER DRAIN - SQUARE	28
FD2260 SHOWER STALL DRAIN	29
FD2270 SOLVENT WELD SHOWER STALL DRAIN	29

FD2275 PVC OR ABS NO-CAULK SHOWER STALL DRAIN	30
FD2275 BRASS NO-CAULK SHOWER STALL DRAIN	30
FD2380 6" X 6" BELL TRAP DRAIN	31
FD2381 9" X 9" BELL TRAP DRAIN	31
FS8 PVC FLOOR SINK	32
FS12 PVC FLOOR SINK	32
FD2375 12" X 12" A.R.E. FLOOR SINK – 6" SUMP DEPTH	33
FD2376 12" X 12" A.R.E. FLOOR SINK – 8" SUMP DEPTH	33
FD2377 12" X 12" A.R.E. FLOOR SINK – 10" SUMP DEPTH	34
FD2378 8" X 8" A.R.E. FLOOR SINK – 6" SUMP DEPTH	34
JP2210 PVC OR ABS DRAIN ADAPTOR – USED IN FD2208, FD2209, AND FD2210 MODELS	35
JP2211 PVC OR ABS 3" X 4" DRAIN ADAPTOR – USED IN FD2211, FD2212, AND FD2213 MODELS	35
JP2321 LOW PROFILE CAST IRON DRAIN ADAPTOR WITH CLAMPING COLLAR – USED IN MODELS FD2321	36
JP2322 LOW PROFILE CAST IRON DRAIN ADAPTOR - USED IN FD2322 MODELS	36

CLEANOUTS

CO 3" X 4" ADJUSTABLE FINISHED AREA CLEANOUT	38
CO1 ADJUSTABLE FLOOR CLEANOUT	39
CO2 5" TOP ASSEMBLY ADJUSTABLE FLOOR CLEANOUT WITH DECK PLATE	40
CO2450 ADJUSTABLE FLOOR CLEANOUT	41
CO2490 CLEANOUT PLUG – ABS OR PVC	41
CO2521 FINISHED AREA FLOOR ACCESS HOUSING	42
CO2530 ROUND ACCESS COVER	42

ROOF DRAINS

RD2120 MAIN AREA ROOF DRAIN - PVC OR ABS	44
RD2130 CAST IRON, COMBINATION ROOF DRAIN AND OVERFLOW	44
RD2150 REPLACEMENT ROOF DRAIN	45
RD2190 UNIVERSAL MEMBRANE CLAMP KIT	45

TABLE OF CONTENTS - BY SECTION

HYDRANTS

Z1320-CXL LEAD-FREE ECOLOTROL WALL HYDRANT	48
Z1320-CXL-BFP LEAD-FREE ECOLOTROL WALL HYDRANT	48
Z1321-CXL LEAD-FREE ECOLOTROL WALL HYDRANT	49
Z1330-C MODERATE CLIMATE ECOLOTROL WALL HYDRANT	49
Z1330-C-BFP MODERATE CLIMATE ECOLOTROL WALL HYDRANT	50
Z1333-C MODERATE CLIMATE ECOLOTROL WALL HYDRANT	50
Z1341XL LEAD-FREE WALL FAUCET	51
Z1341 WALL FAUCET BOX	51
Z1343 LAWN FAUCET	52
Z1344 WALL FAUCET	52
Z1345 WALL FAUCET	53
Z1346 WALL FAUCET	54
Z1348-BFP WALL FAUCET	55
Z1349 NARROW WALL HYDRANT	55
Z1361 ENCASED GROUND HYDRANT	56
Z1391 POST HYDRANT	56
Z1396XL LEAD-FREE YARD HYDRANT	57
Z1399XL-BFP LEAD-FREE BACKFLOW PREVENTER	57
Z1399-HG HYDRANT GUARD	57
Z1399-HGS HYDRANT GUARD STEM	57
Z1399XL-VB VACUUM BREAKER	58
Z1320-CXL/Z1320-CXL-BFP/Z1321-CXL -	
REPAIR KIT	58
Z1330-C/Z1330-C-BFP/Z1333-C - REPAIR KIT	58
Z1341XL/Z1343 REPAIR KIT	59
Z1345 REPAIR KIT	59
Z1348 REPAIR KIT	59
Z1350 REPAIR KIT	60
Z1361 REPAIR KIT	60
Z1396XL REPAIR KIT	60

INTERCEPTORS

GT2700 GREASE INTERCEPTOR	62
GT2700-EXT GREASE INTERCEPTOR EXTENSIONS – 6"	62
GT2701 LOW PROFILE GREASE INTERCEPTOR	63
GT2702 POLYETHYLENE GREASE INTERCEPTOR	64
GT2702-6-EXT	64

BASINS & SINKS

Z843M1 SERVICE SINK FAUCET	66
MS2620 MULTI-PURPOSE SINK	66
MS2624 COUNTERTOP DROP-IN SINK	67
Z1996 MOP SERVICE BASIN	67

MISCELLANEOUS

TS2900 TRAP STANDARD	70
TP2923 TRAP SEAL PRIMER	70
BW2930 BACKWATER VALVE	70
WH2950-XL LEAD-FREE WATER HAMMER ARRESTOR	71
WM2960 WASHING MACHINE VALVE	72
WM2961 ENCASED WASHING MACHINE VALVE	72
UF2970 HORIZONTAL URINAL FLANGE KIT	73
UF2971 SPIGOT FIT URINAL FLANGE KIT	73
UF2972 RADIALLY ADJUSTABLE URINAL FLANGE KIT	73
CF2982 TORQUE SET CLOSET FLANGE WITH INTEGRAL TEST CAP	74
CF2983 TORQUE SET OFF-SET CLOSET FLANGE	74
CF2984 TORQUE SET DEEP-BODIED CLOSET FLANGE	74
CF2987 3" X 4" FLUSH FLOOR CLOSET FLANGE	75
CF2988 INSIDE 3" PIPE CLOSET FLANGE	75
CF2989 FLUSH FLOOR SPIGOT CLOSET FLANGE	75
CF2990 ZURN FLO-BOWL™	76
CF2991 ZURN FLO-BOWI™ JR.	77
CD3P SPEEDFLEX AIR GAP	78
CD4P SPEEDFLEX AIR GAP	78

Zurn Commercial Drainage prides itself on offering our customers a wide variety of quality plumbing products and exceptional technical support, through a staff of qualified engineers, knowledgeable inside sales personnel, and the best known sales rep organizations in the industry.

It is our daily goal to provide the most efficient, cost effective plumbing products by giving traditional plumbing distributors the resources to service plumbing and mechanical contractors with labor-saving products, while maintaining superior quality.

At Zurn, our customer is our driver. We focus our efforts on our customers to earn their trust and repeat business. Without this our company would not exist.

PLASTIC EZ1[™] NOMENCLATURE DECODER

Shims built into the rough-in cover for tilt adjustment, screws included.

SHIM KIT -----

ROUGH-IN COVER Designed to stand up to rigourous jobsites with 3,000 lb load rating.

COVER OPTIONS EZ1-R6 = Round 6" Top EZ1-S6 = Square 6" Top EZ-R6 = Round 6" Top EZ-S6 = Square 6" Top EZ-ST = Square 5" Top EZ2-ST = Square Top

BODY OPTIONS PV = PVC Body Material AB = ABS Body Material

OUTLET SIZES 2" = 2"x3" outlet 3" = 3"x4" outlet 4" = 4" outlet

A Whole Family of Product

EZ = Slab on grade adjustable drain
EZ1 = Floor drain with clamping collar
EZ2 = Floor drain with deck plate
FD2 = Floor drain with deck plate
and no post-pour adjustment

Model Number Example

[EZ]-[PV][2]-[R][6]-[SS]

- **EZ** = Denotes post-pour adjustability **PV** = Outlet material
- 2 = Denotes outlet size
- R = Cover type (round or square)
 6 = Cover size
 SS = Cover material^{*}

*Comes standard with 5" nickel bronze cover unless otherwise noted.

ZURN INDUSTRIES, LLC Commercial Drainage Operation, 1801 Pittsburgh Avenue, Erie, PA 16502, 855-663-9876 Form No. 230-029-2, 10/17 Learn more at <u>zurn.com/ez1</u> us 1.855.ONE.ZURN CANADA 1.877.892.5216 ZURN.COM



EZ-5 5" TOP ASSEMBLY ADJUSTABLE ON GRADE FLOOR DRAIN WITH EZ1™ TECHNOLOGY	6
EZ-6 6" TOP ASSEMBLY ADJUSTABLE ON GRADE FLOOR DRAIN WITH EZ1™ TECHNOLOGY	7
EZ1 [™] 5" TOP ASSEMBLY ADJUSTABLE FLOOR DRAIN WITH EZI TECHNOLOGY	8
EZ1-6 6" TOP ASSEMBLY ADJUSTABLE FLOOR DRAIN WITH DECK PLATE AND EZ1™ TECHNOLOGY	9
EZ2 5" TOP ASSEMBLY ADJUSTABLE FLOOR DRAIN WITH DECK PLATE AND EZI™ TECHNOLOGY	10
EZC 5" TOP ASSEMBLY ADJUSTABLE FLOOR CLEANOUT WITH EZI™ TECHNOLOGY	11
EZC-6 6" TOP ASSEMBLY ADJUSTABLE FLOOR CLEANOUT WITH EZI™ TECHNOLOGY	12
EZC2 5" TOP ASSEMBLY ADJUSTABLE FLOOR CLEANOUT WITH DECK PLATE AND EZI™ TECHNOLOGY	13
FD2 5" TOP ASSEMBLY ADJUSTABLE FLOOR DRAIN WITH DECK PLATE	14
CO2 5" TOP ASSEMBLY ADJUSTABLE FLOOR CLEANOUT WITH DECK PLATE	15

EZ-5 5" TOP ASSEMBLY ADJUSTABLE ON GRADE FLOOR DRAIN WITH EZ1" TECHNOLOGY

DIM. IN INCHES [MM]

K

MAX

2-23/32 [69]

2-23/32 [69]

2-23/32[69]

2-7/8 [75]

2-7/8 [75]

2-7/8[75]

2-23/32 [69]

2-23/32 [69]

2-23/32[69]

2-7/8 [75]

2-7/8 [75]

2-7/8[75]

MIN

1-5/8 [41]

1-5/8 [41]

1-5/8[41]

1-27/32 [47]

1-27/32 [47]

1-27/32 [47]

1-5/8 [41]

1-5/8 [41]

1-5/8[41]

1-27/32 [47]

1-27/32 [47]

1-27/32 [47]

Е

4-3/4 [121]

3-3/4 [95]

3-15/16 [100]

4-3/4 [121]

3-3/4 [95]

3-15/16 [100]

4-3/4 [121]

3-3/4 [95]

3-15/16 [100]

4-3/4 [121]

3-3/4 [95]

3-15/16 [100]

A

2-3 [51-76]

3-4 [76-102]

4 [102]

2-3 [51-76]

3-4 [76-102]

4 [102]

2-3 [51-76]

3-4 [76-102]

4 [102]

2-3 [51-76]

3-4 [76-102]

4 [102]



MODEL NUMBER

EZ-PV2

EZ-PV3

EZ-PV4

EZ-PV2-ST

EZ-PV3-ST

EZ-PV4-ST

EZ-PV2-SS EZ-PV3-SS

EZ-PV4-SS

EZ-PV2-ST-SS

EZ-PV3-ST-SS

EZ-PV4-ST-SS

 Zurn EZ1 floor and shower drain, PVC or ABS solvent weld body with bottom outlet and 1/2" [13 mm] trap primer connection knockout plug and top assembly.

 EZI drainage series is engineered to simplify product installation, comprised of concrete shield, up to 1" [25 mm] of vertical post pour adjustment, pre-packaged shims for tilt correction and integrated self-contained round nickel bronze light duty strainer with rough-in cover for protection during the concrete pour.

APPROX. WT. LB

[KG]

3[1]

3[1]

3 [1]

4 [2]

4 [2]

4 [2]

3 [1]

3[1]

3[1]

4 [2]

4 [2]

4 [2]

STRAINER OPEN

AREA

6-1/4 [40]

6-1/4 [40]

6-1/4 [40]

9 [58]

9 [58]

9 [58]

6-1/4 [40]

6-1/4 [40]

6-1/4 [40]

9 [58]

9 [58]

9 [58]

Patent Pending

BODY

TYPE

PVC

FLOOR DRAINS

EZ1

SUFFIX	DESCRIPTION	ADD
-EF	3/4" [19] Extension Frame	60.00
-TSP	Trap Seal Protection Device (Size Matches Drain Outlet Selected, Not Available in 4") (See Z1072)	POA
-U	2"-3-1/4" [51-83] High Extension Adapter	23.00
-UP	1-3/4" [44] Pre-Pour Adjustment Extension Adapter	30.00
-VP	Vandal-Proof Secured Top	5.00
-Y	Sediment Bucket	15.00

LIST PRICE EACH

43.50

43.50

43.50

56.00

56.00

56.00

43.50

43.50

43.50

56.00

56.00

56.00

STRAINER TYPE

Round Nickel Bronze

Round Nickel Bronze

Round Nickel Bronze

Square Nickel Bronze

Square Nickel Bronze

Square Nickel Bronze

Round Stainless Steel

Round Stainless Steel

Round Stainless Steel

Square Stainless Steel

Square Stainless Steel

Square Stainless Steel

For additional product information, please visit www.zurn.com

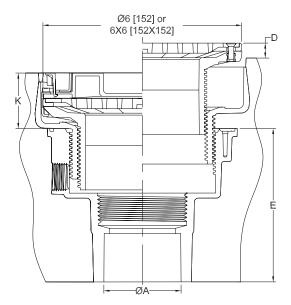
EZ-6 6" TOP ASSEMBLY ADJUSTABLE ON GRADE FLOOR DRAIN WITH EZ1[®] TECHNOLOGY



- Zurn EZI floor and shower drain, PVC or ABS solvent weld body with bottom outlet and 1/2" [13] trap primer connection knock-out plug and top assembly.
- EZ1 drainage series is engineered to simplify product installation, comprised of concrete shield, up to 1-13/16" [46] of vertical post pour adjustment, pre-packaged shims for tilt correction and integrated self-contained square or round light duty strainer in nickel bronze or stainless steel with rough-in cover for protection during the concrete pour.

Patent Pending

				DIM. IN IN	ICHES [MM]						
BODY					D		К	APPROX. WT.	STRAINER OPEN		LIST PRICE
TYPE	MODEL NUMBER	Α	E	MIN	MAX	MIN	MAX	LB [KG]	AREA	STRAINER TYPE	EACH
PVC	EZ-PV2-R6	2-3 [51-76]	4-3/4 [121]	0	13/16 [21]	1-3/4 [44]	2-13/16 [71]	4 [2]	9 [58]	Round Nickel Bronze	58.50
	EZ-PV3-R6	3-4 [76-102]	3-3/4 [95]	0	13/16 [21]	1-3/4 [44]	2-13/16 [71]	4 [2]	9 [58]	Round Nickel Bronze	58.50
	EZ-PV4-R6	4 [102]	3 -15/16 [100]	0	13/16 [21]	1-3/4 [44]	2-13/16 [71]	4 [2]	9 [58]	Round Nickel Bronze	58.50
	EZ-PV2-S6	2-3 [51-76]	4-3/4 [121]	0	3/4 [19]	2 [51]	3-1/32 [77]	5 [2]	13 [84]	Square Nickel Bronze	79.50
	EZ-PV3-S6	3-4 [76-102]	3-3/4 [95]	0	3/4 [19]	2 [51]	3-1/32 [77]	5 [2]	13 [84]	Square Nickel Bronze	79.50
	EZ-PV4-S6	4 [102]	3 -15/16 [100]	0	3/4 [19]	2 [51]	3-1/32 [77]	5 [2]	13 [84]	Square Nickel Bronze	79.50
	EZ-PV2-R6-SS	2-3 [51-76]	4-3/4 [121]	0	13/16 [21]	1-3/4 [44]	2-13/16 [71]	4 [2]	9 [58]	Round Stainless Steel	58.50
	EZ-PV3-R6-SS	3-4 [76-102]	3-3/4 [95]	0	13/16 [21]	1-3/4 [44]	2-13/16 [71]	4 [2]	9 [58]	Round Stainless Steel	58.50
	EZ-PV4-R6-SS	4 [102]	3 -15/16 [100]	0	13/16 [21]	1-3/4 [44]	2-13/16 [71]	4 [2]	9 [58]	Round Stainless Steel	58.50
	EZ-PV2-S6-SS	2-3 [51-76]	4-3/4 [121]	0	3/4 [19]	2 [51]	3-1/32 [77]	5 [2]	13 [84]	Square Stainless Steel	79.50
	EZ-PV3-S6-SS	3-4 [76-102]	3-3/4 [95]	0	3/4 [19]	2 [51]	3-1/32 [77]	5 [2]	13 [84]	Square Stainless Steel	79.50
	EZ-PV4-S6-SS	4 [102]	3 -15/16 [100]	0	3/4 [19]	2 [51]	3-1/32 [77]	5 [2]	13 [84]	Square Stainless Steel	79.50



SUFFIX	DESCRIPTION	ADD
-EF	3/4" [19] Extension Frame	60.00
-TSP	Trap Seal Protection Device (Size Matches Drain Outlet Selected, Not Available in 4") (See Z1072)	POA
-U	2"-3-1/4" [51-83] High Extension Adapter	23.00
-UP	1-3/4" [44] Pre-Pour Adjustment Extension Adapter	30.00
-VP	Vandal-Proof Secured Top	5.00
-Y	Sediment Bucket	16.00

EZ1"

FLOOR DRAINS

CLEANOUTS

INTERCEPTORS

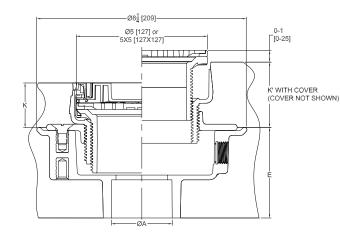
EZ1[™] 5″ TOP ASSEMBLY ADJUSTABLE FLOOR DRAIN WITH EZI TECHNOLOGY



- Zurn EZI floor and shower drain, PVC or ABS solvent weld body with bottom outlet and 1/2" [13 mm] trap primer connection knockout plug, combination invertible membrane clamp and adjustable collar with seepage slots and top assembly.
- EZ1 drainage series is engineered to simplify product installation, comprised of concrete shield, up to 1" [25 mm] of vertical post pour adjustment, prepackaged shims for tilt correction and integrated self-contained square or round light duty strainer in nickel bronze or stainless steel with rough-in cover for protection during concrete pour.
- Note: Minimum K dimension is only possible with -LR option when using square strainer

Patent Pending

				DIM. IN IN	CHES [MM]						
BODY					ĸ		('	APPROX. WT. LB	STRAINER		LIST PRICE
TYPE	MODEL NUMBER	A	E	MIN	MAX	MIN	MAX	[KG]	OPEN AREA	STRAINER TYPE	EACH
PVC	EZ1-PV2	2-3 [51-76]	3-9/16 [91]	1-25/32 [45]	2-31/32 [75]	2-9/32 [58]	3-15/32 [88]	5 [2]	6-1/4 [40]	Round Nickel Bronze	57.0
	EZ1-PV3	3-4 [76-102]	3-9/16 [91]	1-25/32 [45]	2-31/32 [75]	2-9/32 [58]	3-15/32 [88]	5 [2]	6-1/4 [40]	Round Nickel Bronze	57.0
	EZ1-PV4	4 [102]	3-13/16 [97]	1-25/32 [45]	2-31/32 [75]	2-9/32[58]	3-15/32 [88]	5 [2]	6-1/4 [40]	Round Nickel Bronze	57.0
	EZ1-PV2-ST	2-3 [51-76]	3-9/16 [91]	1-31/32 [50]	3-1/8 [79]	2-15/32 [63]	3-5/8 [92]	6 [3]	9 [58]	Square Nickel Bronze	69.5
	EZ1-PV3-ST	3-4 [76-102]	3-9/16 [91]	1-31/32 [50]	3-1/8 [79]	2-15/32 [63]	3-5/8 [92]	6 [3]	9 [58]	Square Nickel Bronze	69.5
	EZ1-PV4-ST	4 [102]	3-13/16 [97]	1-31/32 [50]	3-1/8 [79]	2-15/32 [63]	3-5/8 [92]	6 [3]	9 [58]	Square Nickel Bronze	69.5
	EZ1-PV2-SS	2-3 [51-76]	3-9/16 [91]	1-25/32 [45]	2-31/32 [75]	2-9/32 [58]	3-15/32 [88]	5 [2]	6-1/4 [40]	Round Stainless Steel	57.0
	EZ1-PV3-SS	3-4 [76-102]	3-9/16 [91]	1-25/32 [45]	2-31/32 [75]	2-9/32 [58]	3-15/32 [88]	5 [2]	6-1/4 [40]	Round Stainless Steel	57.0
	EZ1-PV4-SS	4 [102]	3-13/16 [97]	1-25/32 [45]	2-31/32 [75]	2-9/32[58]	3-15/32 [88]	5 [2]	6-1/4 [40]	Round Stainless Steel	57.0
	EZ1-PV2-ST-SS	2-3 [51-76]	3-9/16 [91]	1-31/32 [50]	3-1/8 [79]	2-15/32 [63]	3-5/8 [92]	6 [3]	9 [58]	Square Stainless Steel	69.5
	EZ1-PV3-ST-SS	3-4 [76-102]	3-9/16 [91]	1-31/32 [50]	3-1/8 [79]	2-15/32 [63]	3-5/8 [92]	6 [3]	9 [58]	Square Stainless Steel	69.5
	EZ1-PV4-ST-SS	4 [102]	3-13/16 [97]	1-31/32 [50]	3-1/8 [79]	2-15/32 [63]	3-5/8 [92]	6 [3]	9 [58]	Square Stainless Steel	69.5
ABS	EZ1-AB2	2-3 [51-76]	3-9/16 [91]	1-25/32 [45]	2-31/32 [75]	2-9/32 [58]	3-15/32 [88]	5 [2]	6-1/4 [40]	Round Nickel Bronze	57.0
	EZ1-AB3	3-4 [76-102]	3-9/16 [91]	1-25/32 [45]	2-31/32 [75]	2-9/32 [58]	3-15/32 [88]	5 [2]	6-1/4 [40]	Round Nickel Bronze	57.0
	EZ1-AB4	4 [102]	3-13/16 [97]	1-25/32 [45]	2-31/32 [75]	2-9/32[58]	3-15/32 [88]	5 [2]	6-1/4 [40]	Round Nickel Bronze	57.0
	EZ1-AB2-ST	2-3 [51-76]	3-9/16 [91]	1-31/32 [50]	3-1/8 [79]	2-15/32 [63]	3-5/8 [92]	6 [3]	9 [58]	Square Nickel Bronze	69.5
	EZ1-AB3-ST	3-4 [76-102]	3-9/16 [91]	1-31/32 [50]	3-1/8 [79]	2-15/32 [63]	3-5/8 [92]	6 [3]	9 [58]	Square Nickel Bronze	69.5
	EZ1-AB4-ST	4 [102]	3-13/16 [97]	1-31/32 [50]	3-1/8 [79]	2-15/32 [63]	3-5/8 [92]	6 [3]	9 [58]	Square Nickel Bronze	69.5
	EZ1-AB2-SS	2-3 [51-76]	3-9/16 [91]	1-25/32 [45]	2-31/32 [75]	2-9/32 [58]	3-15/32 [88]	5 [2]	6-1/4 [40]	Round Stainless Steel	57.0
	EZ1-AB3-SS	3-4 [76-102]	3-9/16 [91]	1-25/32 [45]	2-31/32 [75]	2-9/32 [58]	3-15/32 [88]	5 [2]	6-1/4 [40]	Round Stainless Steel	57.0
	EZ1-AB4-SS	4 [102]	3-13/16 [97]	1-25/32 [45]	2-31/32 [75]	2-9/32[58]	3-15/32 [88]	5 [2]	6-1/4 [40]	Round Stainless Steel	57.0
	EZ1-AB2-ST-SS	2-3 [51-76]	3-9/16 [91]	1-31/32 [50]	3-1/8 [79]	2-15/32 [63]	3-5/8 [92]	6 [3]	9 [58]	Square Stainless Steel	69.5
	EZ1-AB3-ST-SS	3-4 [76-102]	3-9/16 [91]	1-31/32 [50]	3-1/8 [79]	2-15/32 [63]	3-5/8 [92]	6 [3]	9 [58]	Square Stainless Steel	69.5
	EZ1-AB4-ST-SS	4 [102]	3-13/16 [97]	1-31/32 [50]	3-1/8 [79]	2-15/32 [63]	3-5/8 [92]	6 [3]	9 [58]	Square Stainless Steel	69.5



SUFFIX	DESCRIPTION	ADD
-EF	3/4" [19] Extension Frame	60.00
-LR	Low Rough-In (Square Only)	N/C
-SA	Stabilizer Assembly (See Z1035)	35.00
-SQ	Stabilizer Q-Deck (See Z1035-Q)	43.00
-SR	Stabilizer Ring	28.00
-TSP	Trap Seal Protection Device (Size Matches Drain Outlet Selected) (See Z1072)	POA
-U	2"-3-1/4" [51-83] High Extension Adapter	23.00
-UP	1-3/4" [44] Pre-Pour Adjustment Extension Adapter	30.00
-VP	Vandal-Proof Secured Top	5.00
-Y	Sediment Bucket	16.00

EZ1™

FLOOR DRAINS

BASINS & SINKS

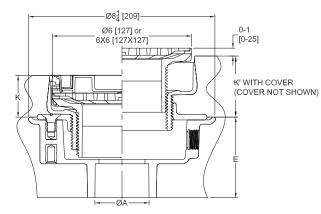
EZ1-6 6" TOP ASSEMBLY ADJUSTABLE FLOOR DRAIN WITH DECK PLATE AND EZ1" TECHNOLOGY



- Zurn EZI floor and shower drain, PVC or ABS solvent weld body with bottom outlet and 1/2" trap primer connection knock-out plug, combination invertible membrane clamp and adjustable collar with seepage slots and top assembly.
- EZ1 drainage series is engineered to simplify product installation, comprised of concrete shield, up to 1" [25] of vertical post pour adjustment, pre-packaged shims for tilt correction and integrated self-contained square or round light duty strainer in nickel bronze or stainless steel with rough-in cover for protection during concrete pour.
- Note: Minimum K dimension is only possible with -LR option

Patent Pending

		DIM. IN INCHES [MM]									
BODY				ŀ	٢		к′	- APPROX. WT.	STRAINER OPEN		LIST PRICE
TYPE	MODEL NUMBER	A	E	MIN	MAX	MIN	MAX	LB [KG]	AREA	STRAINER TYPE	EACH
PVC	EZ1-PV2-R6	2-3 [51-76]	3-9/16 [90]	1-7/8 [48]	3-1/16 [78]	2-3/8 [60]	3-9/16 [90]	5 [2]	9 [58]	Round Nickel Bronze	72.50
	EZ1-PV3-R6	3-4 [76-102]	3-9/16 [90]	1-7/8 [48]	3-1/16 [78]	2-3/8 [60]	3-9/16 [90]	5 [2]	9 [58]	Round Nickel Bronze	72.50
	EZ1-PV4-R6	4 [102]	3-11/16 [94]	1-7/8 [48]	3-1/16 [78]	2-3/8 [60]	3-9/16 [90]	5 [2]	9 [58]	Round Nickel Bronze	72.50
	EZ1-PV2-S6	2-3 [51-76]	3-9/16 [90]	2-1/8 [54]	3-9/32 [83]	2-5/8 [67]	3-25/32 [96]	6 [3]	13 [84]	Square Nickel Bronze	93.50
	EZ1-PV3-S6	3-4 [76-102]	3-9/16 [90]	2-1/8 [54]	3-9/32 [83]	2-5/8 [67]	3-25/32 [96]	6 [3]	13 [84]	Square Nickel Bronze	93.50
	EZ1-PV4-S6	4 [102]	3-11/16 [94]	2-1/8 [54]	3-9/32 [83]	2-5/8 [67]	3-25/32 [96]	6 [3]	13 [84]	Square Nickel Bronze	93.50
	EZ1-PV2-R6-SS	2-3 [51-76]	3-9/16 [90]	1-7/8 [48]	3-1/16 [78]	2-3/8 [60]	3-9/16 [90]	5 [2]	10 [65]	Round Stainless Steel	72.50
	EZ1-PV3-R6-SS	3-4 [76-102]	3-9/16 [90]	1-7/8 [48]	3-1/16 [78]	2-3/8 [60]	3-9/16 [90]	5 [2]	10 [65]	Round Stainless Steel	72.50
	EZ1-PV4-R6-SS	4 [102]	3-11/16 [94]	1-7/8 [48]	3-1/16 [78]	2-3/8 [60]	3-9/16 [90]	5 [2]	10 [65]	Round Stainless Steel	72.50
	EZ1-PV2-S6-SS	2-3 [51-76]	3-9/16 [90]	2-1/8 [54]	3-9/32 [83]	2-5/8 [67]	3-25/32 [96]	6 [3]	13 [84]	Square Stainless Steel	93.50
	EZ1-PV3-S6-SS	3-4 [76-102]	3-9/16 [90]	2-1/8 [54]	3-9/32 [83]	2-5/8 [67]	3-25/32 [96]	6 [3]	13 [84]	Square Stainless Steel	93.50
	EZ1-PV4-S6-SS	4 [102]	3-11/16 [94]	2-1/8 [54]	3-9/32 [83]	2-5/8 [67]	3-25/32 [96]	6 [3]	13 [84]	Square Stainless Steel	93.50
ABS	EZ1-AB2-R6	2-3 [51-76]	3-9/16 [90]	1-7/8 [48]	3-1/16 [78]	2-3/8 [60]	3-9/16 [90]	5 [2]	9 [58]	Round Nickel Bronze	72.50
	EZ1-AB3-R6	3-4 [76-102]	3-9/16 [90]	1-7/8 [48]	3-1/16 [78]	2-3/8 [60]	3-9/16 [90]	5 [2]	9 [58]	Round Nickel Bronze	72.50
	EZ1-AB4-R6	4 [102]	3-11/16 [94]	1-7/8 [48]	3-1/16 [78]	2-3/8 [60]	3-9/16 [90]	5 [2]	9 [58]	Round Nickel Bronze	72.50
	EZ1-AB2-S6	2-3 [51-76]	3-9/16 [90]	2-1/8 [54]	3-9/32 [83]	2-5/8 [67]	3-25/32 [96]	6 [3]	13 [84]	Square Nickel Bronze	93.50
	EZ1-AB3-S6	3-4 [76-102]	3-9/16 [90]	2-1/8 [54]	3-9/32 [83]	2-5/8 [67]	3-25/32 [96]	6 [3]	13 [84]	Square Nickel Bronze	93.50
	EZ1-AB4-S6	4 [102]	3-11/16 [94]	2-1/8 [54]	3-9/32 [83]	2-5/8 [67]	3-25/32 [96]	6 [3]	13 [84]	Square Nickel Bronze	93.50
	EZ1-AB2-R6-SS	2-3 [51-76]	3-9/16 [90]	1-5/8 [41]	3-1/16 [78]	2-3/8 [60]	3-9/16 [90]	5 [2]	10 [65]	Round Stainless Steel	72.50
	EZ1-AB3-R6-SS	3-4 [76-102]	3-9/16 [90]	1-5/8 [41]	3-1/16 [78]	2-3/8 [60]	3-9/16 [90]	5 [2]	10 [65]	Round Stainless Steel	72.50
	EZ1-AB4-R6-SS	4 [102]	3-11/16 [94]	1-5/8 [41]	3-1/16 [78]	2-3/8 [60]	3-9/16 [90]	5 [2]	10 [65]	Round Stainless Steel	72.50
	EZ1-AB2-S6-SS	2-3 [51-76]	3-9/16 [90]	1-13/16 [46]	3-9/32 [83]	2-5/8 [67]	3-25/32 [96]	6 [3]	13 [84]	Square Stainless Steel	93.50
	EZ1-AB3-S6-SS	3-4 [76-102]	3-9/16 [90]	1-13/16 [46]	3-9/32 [83]	2-5/8 [67]	3-25/32 [96]	6 [3]	13 [84]	Square Stainless Steel	93.50
	EZ1-AB4-S6-SS	4 [102]	3-11/16 [94]	1-13/16 [46]	3-9/32 [83]	2-5/8 [67]	3-25/32 [96]	6 [3]	13 [84]	Square Stainless Steel	93.50



SUFFIX	DESCRIPTION	ADD
-EF	3/4" [19] Extension Frame	60.00
-LR	Low Rough-In	N/C
-SA	Stabilizer Assembly (See Z1035)	35.00
-SQ	Stabilizer Q-Deck (See Z1035-Q)	43.00
-SR	Stabilizer Ring	28.00
-TSP	Trap Seal Protection Device (Size Matches Drain Outlet Selected) (See Z1072)	POA
-U	2"-3-1/4" [51-83] High Extension Adapter	23.00
-UP	1-3/4" [44] Pre-Pour Adjustment Extension Adapter	30.00
-VP	Vandal-Proof Secured Top	5.00
-Y	Sediment Bucket	16.00

EZ1"

INTERCEPTORS

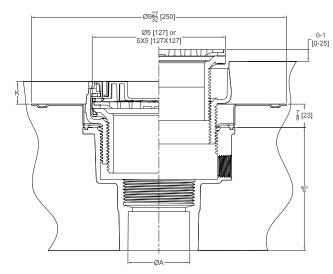
EZ2 5" TOP ASSEMBLY ADJUSTABLE FLOOR DRAIN WITH DECK PLATE AND EZ1" TECHNOLOGY



- Zurn EZI floor and shower drain, PVC or ABS solvent weld body with bottom outlet and 1/2" [13 mm] trap primer connection knockout plug, deck plate, and top assembly.
- EZ1 drainage series is engineered to simplify product installation, comprised of concrete shield, up to 1" [25 mm] of vertical post pour
 adjustment, pre-packaged shims for tilt correction and integrated self-contained square or round light duty strainer in nickel bronze
 or stainless steel with rough-in cover for protection during the concrete pour.

Patent Pending

			DIM. IN IN	CHES [MM]					
BODY	-				K	- APPROX. WT. LB	STRAINER OPEN		LIST PRIC
YPE	MODEL NUMBER	Α	Е	MIN	MAX	[KG]	AREA	STRAINER TYPE	EAC
٧C	EZ2-PV2	2-3 [51-76]	4-3/4 [121]	7/8 [22]	1-13/16 [46]	5 [2]	6-1/4 [40]	Round Nickel Bronze	62.
	EZ2-PV3	3-4 [76-102]	3-3/4 [95]	7/8 [22]	1-13/16 [46]	5 [2]	6-1/4 [40]	Round Nickel Bronze	62.
	EZ2-PV4	4 [102]	3-15/16 [100]	7/8 [22]	1-13/16 [46]	5 [2]	6-1/4 [40]	Round Nickel Bronze	62.
	EZ2-PV2-ST	2-3 [51-76]	4-3/4 [121]	1-27/32 [47]	1-31/32 [50]	6 [3]	9 [58]	Square Nickel Bronze	75.
	EZ2-PV3-ST	3-4 [76-102]	3-3/4 [95]	1-27/32 [47]	1-31/32 [50]	6 [3]	9 [58]	Square Nickel Bronze	75.
	EZ2-PV4-ST	4 [102]	3-15/16 [100]	1-27/32 [47]	1-31/32 [50]	5 [2]	9 [58]	Square Nickel Bronze	75
	EZ2-PV2-SS	2-3 [51-76]	4-3/4 [121]	7/8 [22]	1-13/16 [46]	5 [2]	6-1/4 [40]	Round Stainless Steel	62
	EZ2-PV3-SS	3-4 [76-102]	3-3/4 [95]	7/8 [22]	1-13/16 [46]	5 [2]	6-1/4 [40]	Round Stainless Steel	62
	EZ2-PV4-SS	4 [102]	3-15/16 [100]	7/8 [22]	1-13/16 [46]	5 [2]	6-1/4 [40]	Round Stainless Steel	62
	EZ2-PV2-ST-SS	2-3 [51-76]	4-3/4 [121]	1-27/32 [47]	1-31/32 [50]	6 [3]	9 [58]	Square Stainless Steel	75
	EZ2-PV3-ST-SS	3-4 [76-102]	3-3/4 [95]	1-27/32 [47]	1-31/32 [50]	6 [3]	9 [58]	Square Stainless Steel	75
	EZ2-PV4-ST-SS	4 [102]	3-15/16 [100]	1-27/32 [47]	1-31/32 [50]	7 [3]	9 [58]	Square Stainless Steel	75



SUFFIX	DESCRIPTION	ADD
-CC	Stainless Steel Clamp Collar	15.00
-EF	3/4" [19] Extension Frame	60.00
-TSP	Trap Seal Protection Device (Size Matches Drain Outlet Selected, Not Available in 4") (See Z1072)	POA
-U	2"-3-1/4" [51-83] High Extension Adapter	23.00
-UP	1-3/4" [44] Pre-Pour Adjustment Extension Adapter	30.00
-VP	Vandal-Proof Secured Top	5.00
-Y	Sediment Bucket	16.00

FLOOR DRAINS

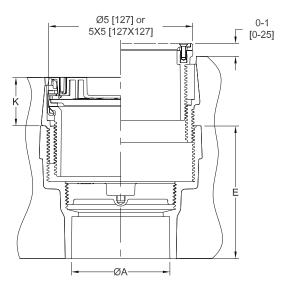
EZC 5" TOP ASSEMBLY ADJUSTABLE FLOOR CLEANOUT WITH EZ1" TECHNOLOGY



- Zurn EZ1 Floor Cleanout, PVC or ABS solvent weld body, with gas and water tight ABS threaded tapered plug and top assembly.
- EZ1 cleanout series is engineered to simplify product installation, comprised of concrete shield, up to 1" [25 mm] of vertical post pour adjustment, pre-packaged shims for tilt correction, and integrated self contained square or round light duty scoriated cover in nickel bronze or stainless steel with rough-in cover for protection during the concrete pour.
- Cleanout is designed in accordance with ASME A112.36.2M.

Patent Pending

			DIM. IN IN					
BODY	-				κ	— —		LIST PRICE
TYPE	MODEL NUMBER	Α	Е	MIN	MAX	APPROX. WT. LB [KG]	STRAINER TYPE	EACH
PVC	EZC-PV2	2-3 [51-76]	4-3/4 [121]	1-5/8 [41]	2-23/32 [69]	4 [2]	Round Nickel Bronze	70.5
	EZC-PV3	3-4 [76-102]	4-3/4 [121]	1-3/4 [44]	2-23/32 [69]	4 [2]	Round Nickel Bronze	70.5
	EZC-PV4	4 [102]	4-3/4 [121]	1-3/4 [44]	2-23/32 [69]	4 [2]	Round Nickel Bronze	70.5
	EZC-PV2-ST	2-3 [51-76]	4-3/4 [121]	1-27/32 [46]	2-7/8 [73]	5 [2]	Square Nickel Bronze	80.5
	EZC-PV3-ST	3-4 [76-102]	4-3/4 [121]	1-27/32 [46]	2-7/8 [73]	5 [2]	Square Nickel Bronze	80.5
	EZC-PV4-ST	4 [102]	4-3/4 [121]	1-27/32 [46]	2-7/8 [73]	5 [2]	Square Nickel Bronze	80.5
	EZC-PV2-SS	2-3 [51-76]	4-3/4 [121]	1-5/8 [41]	2-23/32 [69]	4 [2]	Round Stainless Steel	70.5
	EZC-PV3-SS	3-4 [76-102]	4-3/4 [121]	1-3/4 [44]	2-23/32 [69]	4 [2]	Round Stainless Steel	70.5
	EZC-PV4-SS	4 [102]	4-3/4 [121]	1-3/4 [44]	2-23/32 [69]	4 [2]	Round Stainless Steel	70.5
	EZC-PV2-ST-SS	2-3 [51-76]	4-3/4 [121]	1-27/32 [46]	2-7/8 [73]	5 [2]	Square Stainless Steel	80.5
	EZC-PV3-ST-SS	3-4 [76-102]	4-3/4 [121]	1-27/32 [46]	2-7/8 [73]	5 [2]	Square Stainless Steel	80.5
	EZC-PV4-ST-SS	4 [102]	4-3/4 [121]	1-27/32 [46]	2-7/8 [73]	5 [2]	Square Stainless Steel	80.5



FLOOR DRAINS

EZ1"

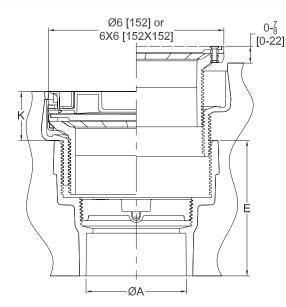
EZC-6 6" TOP ASSEMBLY ADJUSTABLE FLOOR CLEANOUT WITH EZ1[™] TECHNOLOGY



- Zurn EZ1 Floor Cleanout, PVC or ABS solvent weld body, with gas and water tight ABS threaded tapered plug and top assembly.
- EZ1 cleanout series is engineered to simplify product installation, comprised of concrete shield, up to 7/8" [22] of vertical post pour adjustment, pre-packaged shims for tilt correction, and integrated self contained square or round light duty scoriated cover in nickel bronze or stainless steel with rough-in cover for protection during the concrete pour.
- Cleanout is designed in accordance with ASME A112.36.2M.

Patent Pending

			DIM. IN IN	CHES [MM]				LIST PRICE
BODY]	(_		
TYPE	MODEL NUMBER	Α	E	MIN	MAX	APPROX. WT. LB [KG]	STRAINER TYPE	EACH
PVC	EZC-PV3-R6	3-4 [76-102]	4-3/4 [121]	1-15/32 [37]	2-19/32 [66]	6 [3]	Round Nickel Bronze	72.50
	EZC-PV4-R6	4 [102]	4-3/4 [121]	1-15/32 [37]	2-19/32 [66]	6 [3]	Round Nickel Bronze	72.50
	EZC-PV3-S6	3-4 [76-102]	4-3/4 [121]	1-11/16 [43]	2-23/32 [69]	7 [3]	Square Nickel Bronze	89.50
	EZC-PV4-S6	4 [102]	4-3/4 [121]	1-11/16 [43]	2-23/32 [69]	7 [3]	Square Nickel Bronze	89.50
	EZC-PV3-R6-SS	3-4 [76-102]	4-3/4 [121]	1-15/32 [37]	2-19/32 [66]	6 [3]	Round Stainless Steel	72.50
	EZC-PV4-R6-SS	4 [102]	4-3/4 [121]	1-15/32 [37]	2-19/32 [66]	6 [3]	Round Stainless Steel	72.50
	EZC-PV3-S6-SS	3-4 [76-102]	4-3/4 [121]	1-11/16 [43]	2-23/32 [69]	7 [3]	Square Stainless Steel	89.50
	EZC-PV4-S6-SS	4 [102]	4-3/4 [121]	1-11/16 [43]	2-23/32 [69]	7 [3]	Square Stainless Steel	89.50
ABS	EZC-AB3-R6	3-4 [76-102]	4-3/4 [121]	1-15/32 [37]	2-19/32 [66]	6 [3]	Round Nickel Bronze	72.50
	EZC-AB4-R6	4 [102]	4-3/4 [121]	1-15/32 [37]	2-19/32 [66]	6 [3]	Round Nickel Bronze	72.50
	EZC-AB3-S6	3-4 [76-102]	4-3/4 [121]	1-11/16 [43]	2-23/32 [69]	7 [3]	Square Nickel Bronze	89.50
	EZC-AB4-S6	4 [102]	4-3/4 [121]	1-11/16 [43]	2-23/32 [69]	7 [3]	Square Nickel Bronze	89.50
	EZC-AB3-R6-SS	3-4 [76-102]	4-3/4 [121]	1-15/32 [37]	2-19/32 [66]	6 [3]	Round Stainless Steel	72.50
	EZC-AB4-R6-SS	4 [102]	4-3/4 [121]	1-15/32 [37]	2-19/32 [66]	6 [3]	Round Stainless Steel	72.50
	EZC-AB3-S6-SS	3-4 [76-102]	4-3/4 [121]	1-11/16 [43]	2-23/32 [69]	7 [3]	Square Stainless Steel	89.50
	EZC-AB4-S6-SS	4 [102]	4-3/4 [121]	1-11/16 [43]	2-23/32 [69]	7 [3]	Square Stainless Steel	89.50



BASINS & SINKS

EZ1™

INTERCEPTORS

12

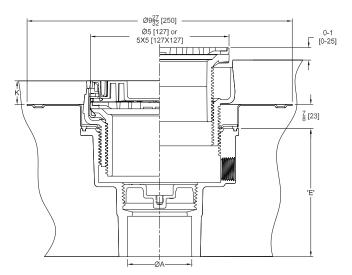
EZC2 5" TOP ASSEMBLY ADJUSTABLE FLOOR CLEANOUT WITH DECK PLATE AND EZ1" TECHNOLOGY



- Zurn EZI Floor Cleanout, PVC or ABS solvent weld body, with gas and water tight cleanout plug, stainless steel deck plate and top assembly.
- EZ1 cleanout series is engineered to simplify product installation, comprised of concrete shield, up to 1" [25 mm] of vertical post pour adjustment, pre-packaged shims for tilt correction, and integrated self contained square or round light duty scoriated cover in nickel bronze or stainless steel with rough-in cover for protection during the concrete pour.
- Cleanout is designed in accordance with ASME A112.36.2M.

Patent Pending

			DIM. IN IN	CHES [MM]				
BODY	_				K	-		LIST PRICE
TYPE	MODEL NUMBER	Α	Е	MIN	MAX	APPROX. WT. LB [KG]	STRAINER TYPE	EACH
PVC	EZC2-PV2	2-3 [51-76]	4-3/4 [121]	7/8 [22]	1-13/16 [46]	6 [3]	Round Nickel Bronze	102.50
	EZC2-PV3	3-4 [76-102]	3-3/4 [95]	7/8 [22]	1-13/16 [46]	6 [3]	Round Nickel Bronze	102.50
	EZC2-PV2-ST	2-3 [51-76]	4-3/4 [121]	1-27/32 [47]	1-31/32 [50]	7 [3]	Square Nickel Bronze	131.00
	EZC2-PV3-ST	3-4 [76-102]	3-3/4 [95]	1-27/32 [47]	1-31/32 [50]	7 [3]	Square Nickel Bronze	131.00
	EZC2-PV2-SS	2-3 [51-76]	4-3/4 [121]	7/8 [22]	1-13/16 [46]	6 [3]	Round Stainless Steel	102.50
	EZC2-PV3-SS	3-4 [76-102]	3-3/4 [95]	7/8 [22]	1-13/16 [46]	6 [3]	Round Stainless Steel	102.50
	EZC2-PV2-ST-SS	2-3 [51-76]	4-3/4 [121]	1-27/32 [47]	1-31/32 [50]	7 [3]	Square Stainless Steel	131.00
	EZC2-PV3-ST-SS	3-4 [76-102]	3-3/4 [95]	1-27/32 [47]	1-31/32 [50]	7 [3]	Square Stainless Steel	131.00



SUFFIX	DESCRIPTION	ADD
-CC	Stainless Steel Clamp Collar	15.00

EZ1"

FLOOR DRAINS

CLEANOUTS

FD2 5" TOP ASSEMBLY ADJUSTABLE FLOOR DRAIN WITH DECK PLATE



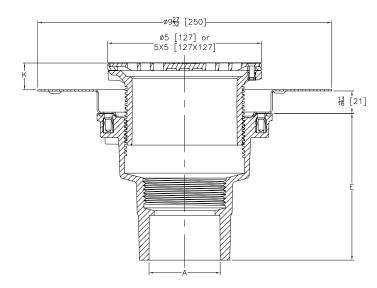
FLOOR DRAINS

CLEANOUTS

- Zurn FD2 floor and shower drain, PVC or ABS solvent weld body with bottom outlet and 1/2" [13] trap primer connection knock-out plug, stainless steel deck plate, and top assembly.
- FD2 drainage series is available with a square or round light duty strainer in nickel bronze or stainless steel.

Patent Pending

			DIM. IN INC	HES [MM]				
BODY	_				К	-		LIST PRICE
TYPE	MODEL NUMBER	Α	E	MIN	MAX	APPROX. WT. LB [KG]	STRAINER TYPE	EACH
PVC	FD2-PV2	2-3 [51-76]	4-15/16 [125]	0	1-7/16[37]	5 [2]	Round Nickel Bronze	46.0
	FD2-PV3	3-4 [76-102]	3-25/32 [96]	0	1-7/16[37]	5 [2]	Round Nickel Bronze	46.0
	FD2-PV2-ST	2-3 [51-76]	4-15/16 [125]	7/16 [11]	1-11/16 [43]	6 [3]	Square Nickel Bronze	58.0
	FD2-PV3-ST	3-4 [76-102]	3-25/32 [96]	7/16 [11]	1-11/16 [43]	6 [3]	Square Nickel Bronze	58.00
	FD2-PV2-SS	2-3 [51-76]	4-15/16 [125]	0	1-7/16[37]	5 [2]	Round Stainless Steel	46.00
	FD2-PV3-SS	3-4 [76-102]	3-25/32 [96]	0	1-7/16[37]	5 [2]	Round Stainless Steel	46.0
	FD2-PV2-ST-SS	2-3 [51-76]	4-15/16 [125]	7/16 [11]	1-11/16 [43]	6 [3]	Square Stainless Steel	58.00
	FD2-PV3-ST-SS	3-4 [76-102]	3-25/32 [96]	7/16 [11]	1-11/16 [43]	6 [3]	Square Stainless Steel	58.00
ABS	FD2-AB2	2-3 [51-76]	4-15/16 [125]	0	1-7/16[37]	5 [2]	Round Nickel Bronze	46.0
	FD2-AB3	3-4 [76-102]	3-25/32 [96]	0	1-7/16[37]	5 [2]	Round Nickel Bronze	46.00
	FD2-AB2-ST	2-3 [51-76]	4-15/16 [125]	7/16 [11]	1-11/16 [43]	6 [3]	Square Nickel Bronze	58.0
	FD2-AB3-ST	3-4 [76-102]	3-25/32 [96]	7/16 [11]	1-11/16 [43]	6 [3]	Square Nickel Bronze	58.00
	FD2-AB2-SS	2-3 [51-76]	4-15/16 [125]	0	1-7/16[37]	5 [2]	Round Stainless Steel	46.00
	FD2-AB3-SS	3-4 [76-102]	3-25/32 [96]	0	1-7/16[37]	5 [2]	Round Stainless Steel	46.00
	FD2-AB2-ST-SS	2-3 [51-76]	4-15/16 [125]	7/16 [11]	1-11/16 [43]	6 [3]	Square Stainless Steel	58.00
	FD2-AB3-ST-SS	3-4 [76-102]	3-25/32 [96]	7/16 [11]	1-11/16 [43]	6 [3]	Square Stainless Steel	58.00



SUFFIX	DESCRIPTION	ADD
-CC	Stainless Steel Clamp Collar	15.00
-EF	3/4" [19] Extension Frame	60.00
-FI	Floor Insert (For Round Top Assembly Only)	20.00
-TSP	Trap Seal Protection Device (Size Matches Drain Outlet Selected) (See Z1072)	POA
-U	2"-3-1/4" [51-83] High Extension Adapter	23.00
-VP	Vandal-Proof Secured Top	5.00
-Y	Sediment Bucket	16.00

HYDRANTS

ROOF DRAINS

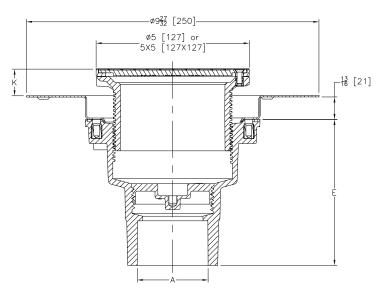
CO2 5" TOP ASSEMBLY ADJUSTABLE FLOOR CLEANOUT WITH DECK PLATE



- Zurn CO2 Floor Cleanout PVC or ABS solvent weld body with gas and watertight cleanout plug, stainless steel deckplate, and top assembly.
- CO2 cleanout series is available with a square or round light duty cover in nickel bronze or stainless steel.
- Cleanout is designed in accordance with ASME A112.36.2M.

Patent Pending

			DIM. IN INC	HES [MM]				
BODY	_		_		К			LIST PRICE
TYPE	MODEL NUMBER	Α	E	MIN	MAX	APPROX. WT. LB [KG]	STRAINER TYPE	EACH
PVC	CO2-PV2	2-3 [51-76]	4-15/16 [125]	0	1-7/16 [37]	5 [2]	Round Nickel Bronze	58.00
	CO2-PV3	3-4 [76-102]	3-25/32 [96]	0	1-7/16 [37]	5 [2]	Round Nickel Bronze	58.00
	CO2-PV2-ST	2-3 [51-76]	4-15/16 [125]	7/16 [11]	1-11/16 [43]	6 [3]	Square Nickel Bronze	88.50
	CO2-PV3-ST	3-4 [76-102]	3-25/32 [96]	7/16 [11]	1-11/16 [43]	6 [3]	Square Nickel Bronze	88.50
	CO2-PV2-SS	2-3 [51-76]	4-15/16 [125]	0	1-7/16 [37]	5 [2]	Round Stainless Steel	58.00
	CO2-PV3-SS	3-4 [76-102]	3-25/32 [96]	0	1-7/16 [37]	5 [2]	Round Stainless Steel	58.00
	CO2-PV2-ST-SS	2-3 [51-76]	4-15/16 [125]	7/16 [11]	1-11/16 [43]	6 [3]	Square Stainless Steel	88.50
	CO2-PV3-ST-SS	3-4 [76-102]	3-25/32 [96]	7/16 [11]	1-11/16 [43]	6 [3]	Square Stainless Steel	88.50
ABS	CO2-AB2	2-3 [51-76]	4-15/16 [125]	0	1-7/16 [37]	5 [2]	Round Nickel Bronze	58.00
	CO2-AB3	3-4 [76-102]	3-25/32 [96]	0	1-7/16[37]	5 [2]	Round Nickel Bronze	58.00
	CO2-AB2-ST	2-3 [51-76]	4-15/16 [125]	7/16 [11]	1-11/16 [43]	6 [3]	Square Nickel Bronze	88.50
	CO2-AB3-ST	3-4 [76-102]	3-25/32 [96]	7/16 [11]	1-11/16 [43]	6 [3]	Square Nickel Bronze	88.50
	CO2-AB2-SS	2-3 [51-76]	4-15/16 [125]	0	1-7/16 [37]	5 [2]	Round Stainless Steel	58.00
	CO2-AB3-SS	3-4 [76-102]	3-25/32 [96]	0	1-7/16 [37]	5 [2]	Round Stainless Steel	58.00
	CO2-AB2-ST-SS	2-3 [51-76]	4-15/16 [125]	7/16 [11]	1-11/16 [43]	6 [3]	Square Stainless Steel	88.50
	CO2-AB3-ST-SS	3-4 [76-102]	3-25/32 [96]	7/16 [11]	1-11/16 [43]	6 [3]	Square Stainless Steel	88.50



SUFFIX	DESCRIPTION	ADD
-CC	Stainless Steel Clamp Collar	15.00
-Fl	Floor Insert (For Round Top Assembly Only)	20.00

EZ1^{IM}

FLOOR DRAINS

CLEANOUTS

ROOF DRAINS

HYDRANTS

NOTES

MISCELLANEOUS

FLOOR DRAINS

FD 3" X 4" ADJUSTABLE FLOOR DRAIN	18
FD1 ROUND TOPS	19
FD1 SQUARE TOPS	20
FD2 5" TOP ASSEMBLY ADJUSTABLE FLOOR DRAIN WITH DECK PLATE	21
FD2210 ADJUSTABLE FLOOR DRAIN	21
FD2240 WOOD DECK DRAIN CAST IRON NO-HUB CONNECTION	22
FD2283 SQUARE TOP DECORATIVE FLOOR DRAIN	22
FD2330 HEAVY-DUTY ADJUSTABLE FLOOR DRAIN	22
FD2340 MEDIUM-DUTY ADJUSTABLE FLOOR DRAIN	23
FD2350 HEAVY-DUTY FLOOR DRAIN	23
FD2360 LARGE CAPACITY FLOOR DRAIN	24
FD2200 SMALL AREA FLOOR DRAIN PVC OR ABS SOLVENT WELD CONNECTION	24
FD2200-NT SMALL AREA FLOOR DRAIN CAST IRON NO-HUB CONNECTION	25
FD2201 GENERAL PURPOSE FLOOR DRAIN 2" X 3" PVC OR ABS CONNECTION	25
FD2202 GENERAL PURPOSE FLOOR DRAIN 3" X 4" PVC OR ABS CONNECTION	26
FD2220 MEDIUM-DUTY FLOOR DRAIN	26
FD2254 SHOWER DRAIN - ROUND	27
FD2254 SHOWER DRAIN – SQUARE	28

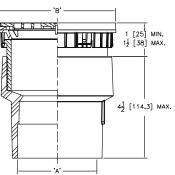
FD2260 SHOWER STALL DRAIN	29
FD2270 SOLVENT WELD SHOWER STALL DRAIN	29
FD2275 PVC OR ABS NO-CAULK SHOWER STALL DRAIN	30
FD2275 BRASS NO-CAULK SHOWER STALL DRAIN	30
FD2380 6" X 6" BELL TRAP DRAIN	31
FD2381 9" X 9" BELL TRAP DRAIN	31
FS8 PVC FLOOR SINK	32
FS12 PVC FLOOR SINK	32
FD2375 12" X 12" A.R.E. FLOOR SINK – 6" SUMP DEPTH	33
FD2376 12" X 12" A.R.E. FLOOR SINK - 8" SUMP DEPTH	33
FD2377 12" X 12" A.R.E. FLOOR SINK - 10" SUMP DEPTH	34
FD2378 8" X 8" A.R.E. FLOOR SINK - 6" SUMP DEPTH	34
JP2210 PVC OR ABS DRAIN ADAPTOR – USED IN FD2208, FD2209, AND FD2210 MODELS	35
JP2211 PVC OR ABS 3" X 4" DRAIN ADAPTOR – USED IN FD2211, FD2212, AND FD2213 MODELS	35
JP2321 LOW PROFILE CAST IRON DRAIN ADAPTOR WITH CLAMPING COLLAR – USED IN MODELS FD2321	36
JP2322 LOW PROFILE CAST IRON DRAIN ADAPTOR - USED IN FD2322 MODELS	36

FD 3" X 4" ADJUSTABLE FLOOR DRAIN

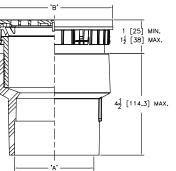


- Recommended for finished floor areas.
- Designed for foot traffic and light duty applications.
- Consists of a PVC or ABS body with an adjustable nickel head and heelproof grate.
- Fits over 3" [76 mm] or inside 4" [102 mm] Schedule 40 DWV pipe.
- Slab on grade drain.

		DIM. IN INCHES [MM]		APPROX. WT.		
BODY TYPE	MODEL NUMBER	A	В	LB [KG]	BOX QTY.	LIST PRICE EACH
PVC	FD-PV3	3" [76 mm] x 4" [102 mm] Solvent Weld	5-3/16" [132 mm]	4 lb [2 kg]	8	46.50
	FD-PV3-R6	3" [76 mm] x 4" [102 mm] Solvent Weld	6" [152 mm]	5 lb [2 kg]	8	56.50
	FD-PV3-ST	3" [76 mm] x 4" [102 mm] Solvent Weld	5-3/16" [132 mm]	4 lb [2 kg]	8	61.00
	FD-PV3-S6	3" [76 mm] x 4" [102 mm] Solvent Weld	6" [152 mm]	5 lb [2 kg]	8	80.50
	FD-PV3-SS	3" [76 mm] x 4" [102 mm] Solvent Weld	5-3/16" [132 mm]	4 lb [2 kg]	8	46.50
	FD-PV3-R6-SS	3" [76 mm] x 4" [102 mm] Solvent Weld	6" [152 mm]	5 lb [2 kg]	8	56.50
	FD-PV3-ST-SS	3" [76 mm] x 4" [102 mm] Solvent Weld	5-3/16" [132 mm]	4 lb [2 kg]	8	61.00
	FD-PV3-S6-SS	3" [76 mm] x 4" [102 mm] Solvent Weld	6" [152 mm]	5 lb [2 kg]	8	80.50
	FD-PV3-DI	3" [76 mm] x 4" [102 mm] Solvent Weld	5-3/16" [132 mm]	4 lb [2 kg]	8	41.50
ABS	FD-AB3	3" [76 mm] x 4" [102 mm] Solvent Weld	5-3/16" [132 mm]	4 lb [2 kg]	8	46.50
	FD-AB3-R6	3" [76 mm] x 4" [102 mm] Solvent Weld	6" [152 mm]	5 lb [2 kg]	8	56.50
	FD-AB3-ST	3" [76 mm] x 4" [102 mm] Solvent Weld	5-3/16" [132 mm]	4 lb [2 kg]	8	61.00
	FD-AB3-S6	3" [76 mm] x 4" [102 mm] Solvent Weld	6" [152 mm]	5 lb [2 kg]	8	80.50
	FD-AB3-SS	3" [76 mm] x 4" [102 mm] Solvent Weld	5-3/16" [132 mm]	4 lb [2 kg]	8	46.50
	FD-AB3-R6-SS	3" [76 mm] x 4" [102 mm] Solvent Weld	6" [152 mm]	5 lb [2 kg]	8	56.50
	FD-AB3-ST-SS	3" [76 mm] x 4" [102 mm] Solvent Weld	5-3/16" [132 mm]	4 lb [2 kg]	8	61.00
	FD-AB3-S6-SS	3" [76 mm] x 4" [102 mm] Solvent Weld	6" [152 mm]	5 lb [2 kg]	8	80.50
	FD-AB3-DI	3" [76 mm] x 4" [102 mm] Solvent Weld	5-3/16" [132 mm]	4 lb [2 kg]	8	41.50



SUFFIX	DESCRIPTION	ADD
-DI	Ductile Iron Top	N/C
-P	1/2" [13 mm] Trap Primer Connection	N/C
-PB	Polished Brass 5" Round	23.50
-VP	Vandal Proof	4.50



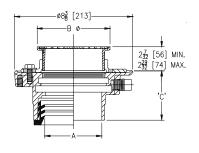
SUFFIX	DESCRIPTION	AD
-DI	Ductile Iron Top	N/
-P	1/2" [13 mm] Trap Primer Connection	N/
-PB	Polished Brass 5" Round	23.5
-VP	Vandal Proof	4.5

EZ1™

CLEANOUTS



- Recommended for foot traffic and light duty applications.
 - Integral 1/2" trap primer with plug.
 - Comes with clamp collar for applications where a water proofing membrane is present.



BODY		DIM. I	N INCHES	[MM]	APPROX. WT. LB	DOV	LIST PRICE
TYPE	MODEL NUMBER	A	В	С	[KG]	BOX QTY.	EACH
PVC	FD1-PV2	2 [51]	5-3/16 [132]	3 [76]	5 [2]	8	82.00
	FD1-PV2-R6	2 [51]	6 [152]	3 [76]	5 [2]	8	93.50
	FD1-PV2-SS	2 [51]	5-3/16 [132]	3 [76]	5 [2]	8	82.00
	FD1-PV2-R6-SS	2 [51]	6 [152]	3 [76]	5 [2]	8	93.50
	FD1-PV2-DI	2 [51]	5-3/16 [132]	3 [76]	5 [2]	8	73.50
	FD1-PV3	3 [76]	5-3/16 [132]	3-3/4 [95]	5 [2]	8	82.00
	FD1-PV3-R6	3 [76]	6 [152]	3-3/4 [95]	4 [2]	8	93.50
	FD1-PV3-SS	3 [76]	5-3/16 [132]	3-3/4 [95]	4 [2]	8	82.00
	FD1-PV3-R6-SS	3 [76]	6 [152]	3-3/4 [95]	4 [2]	8	93.50
	FD1-PV3-DI	3 [76]	5-3/16 [132]	3-3/4 [95]	4 [2]	8	73.50
	FD1-PV4	4 [102]	5-3/16 [132]	4 [102]	5 [2]	8	82.00
	FD1-PV4-R6	4 [102]	6 [152]	4 [102]	5 [2]	8	93.50
	FD1-PV4-SS	4 [102]	5-3/16 [132]	4 [102]	5 [2]	8	82.00
	FD1-PV4-R6-SS	4 [102]		4 [102]	5 [2]	8	93.50
	FD1-PV4-DI	4 [102]	5-3/16 [132]	4 [102]	5 [2]	8	73.50
ABS	FD1-AB2	2 [51]	5-3/16 [132]	3 [76]	5 [2]	8	82.00
	FD1-AB2-R6	2 [51]	6 [152]	3 [76]	5 [2]	8	93.50
	FD1-AB2-SS	2 [51]	5-3/16 [132]	3 [76]	5 [2]	8	82.00
	FD1-AB2-R6-SS	2 [51]	6 [152]	3 [76]	5 [2]	8	93.50
	FD1-AB2-DI	2 [51]	5-3/16 [132]	3 [76]	5 [2]	8	73.50
	FD1-AB3	3″x4″	5-3/16 [132]	3-3/4 [95]	4 [2]	8	82.00
	FD1-AB3-R6	3″x4″	6 [152]	3-3/4 [95]	4 [2]	8	93.50
	FD1-AB3-SS	3″x4″	5-3/16 [132]	3-3/4 [95]	4 [2]	8	82.00
	FD1-AB3-R6-SS	3″x4″	6 [152]	3-3/4 [95]	4 [2]	8	93.50
	FD1-AB3-DI	3″x4″	5-3/16 [132]	3-3/4 [95]	4 [2]	8	73.50
	FD1-AB4	4 [102]	5-3/16 [132]	4 [102]	5 [2]	8	82.00
	FD1-AB4-R6	4 [102]	6 [152]	4 [102]	5 [2]	8	93.50
	FD1-AB4-SS	4 [102]	5-3/16 [132]	4 [102]	5 [2]	8	82.00
	FD1-AB4-R6-SS	4 [102]	6 [152]	4 [102]	5 [2]	8	93.50
	FD1-AB4-DI	4 [102]	5-3/16 [132]	4 [102]	5 [2]	8	73.50

		DIM. I	N INCHES	[MM]	APPROX.		
BODY TYPE	MODEL NUMBER	A	В	<u>с</u>	WT. LB [KG]	BOX QTY.	LIST PRICE EACH
Push On	FD1-P02	2 [51]	5-3/16 [132]	4 [102]	11 [5]	8	93.50
	FD1-PO2-R6	2 [51]	6 [152]	4 [102]	11 [5]	8	119.00
	FD1-P02-SS	2 [51]	5-3/16 [132]	4 [102]	11 [5]	8	93.50
	FD1-PO2-R6-SS	2 [51]	6 [152]	4 [102]	11 [5]	8	119.00
	FD1-PO2-DI	2 [51]	5-3/16 [132]	4 [102]	11 [5]	8	103.50
	FD1-P03	3 [76]	5-3/16 [132]	4 [102]	10 [5]	8	93.50
	FD1-PO3-R6	3 [76]	6 [152]	4 [102]	10 [5]	8	119.00
	FD1-PO3-SS	3 [76]	5-3/16 [132]	4 [102]	10 [5]	8	93.50
	FD1-PO4	4 [102]	6 [152]	4 [102]	10 [5]	8	93.50
	FD1-PO4-R6	4 [102]	5-3/16 [132]	4 [102]	10 [5]	8	119.00
	FD1-PO4-SS	4 [102]	5-3/16 [132]	4 [102]	10 [5]	8	93.50
	FD1-PO4-R6-SS	4 [102]	6 [152]	4 [102]	10 [5]	8	119.00
	FD1-PO4-DI	4 [102]	5-3/16 [132]	4 [102]	10 [5]	8	103.50
	FD1-NH2	2 [51]	6 [152]	4 [102]	11 [5]	8	93.50
	FD1-NH2-R6	2 [51]	5-3/16 [132]	4 [102]	11 [5]	8	119.00
No Hub	FD1-NH2-SS	2 [51]	5-3/16 [132]	4 [102]	11 [5]	8	93.50
	FD1-NH2-R6-SS	2 [51]	6 [152]	4 [102]	11 [5]	8	119.00
	FD1-NH2-DI	2 [51]	5-3/16 [132]	4 [102]	11 [5]	8	103.50
	FD1-NH3	3 [76]	5-3/16 [132]	4 [102]	10 [5]	8	93.50
	FD1-NH3-R6	3 [76]	6 [152]	4 [102]	10 [5]	8	119.00
	FD1-NH3-SS	3 [76]	5-3/16 [132]	4 [102]	10 [5]	8	93.50
	FD1-NH3-R6-SS	3 [76]	6 [152]	4 [102]	10 [5]	8	119.00
	FD1-NH3-DI	3 [76]	5-3/16 [132]	4 [102]	10 [5]	8	103.50
	FD1-NH4	4 [102]	5-3/16 [132]	4 [102]	10 [5]	8	93.50
	FD1-NH4-R6	4 [102]	6 [152]	4 [102]	10 [5]	8	119.00
	FD1-NH4-SS	4 [102]	5-3/16 [132]	4 [102]	10 [5]	8	93.50
	FD1-NH4-R6-SS	4 [102]	6 [152]	4 [102]	10 [5]	8	119.00
	FD1-NH4-DI	4 [102]	5-3/16 [132]	4 [102]	10 [5]	8	103.50

SUFFIX	DESCRIPTION	ADD
-C	Clamp Collar with Hardware	12.00
-VP	Vandal-Proofing Screws	4.50
-Y	Debris Basket	24.50

EZ1[™]

INTERCEPTORS

MISCELLANEOUS

FD1 SQUARE TOPS

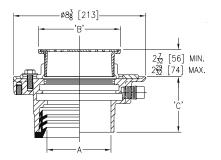
ABS

FLOOR DRAINS

BODY TYPE

PVC

- Recommended for foot • traffic and light duty applications
- Integral 1/2" trap primer • with plug.
- Comes with clamp collar for applications where a water proofing membrane is present.



	DIM. I	N INCHES	[MM]	APPROX.	DOV		DODY		DIM.	IN INCHES	S [MM]	APPROX.	DOV	
MODEL NUMBER	A	В	С	WT. LB [KG]	BOX QTY.	LIST PRICE EACH	BODY TYPE	MODEL NUMBER	A	В	с	- WT. LB [KG]	BOX QTY.	LIST PRICE EACH
FD1-PV2-ST	2 [51]	5 [127]	3 [76]	5 [2]	8	97.50	Push On	FD1-PO2-ST	2 [51]	5 [127]	4 [102]	11 [5]	8	109.00
FD1-PV2-S6	2 [51]	6 [152]	3 [76]	5 [2]	8	121.50		FD1-P02-S6	2 [51]	6 [152]	4 [102]	11 [5]	8	146.50
FD1-PV2-ST-SS	2 [51]	5 [127]	3 [76]	5 [2]	8	97.50		FD1-PO2-ST-SS	2 [51]	5 [127]	4 [102]	11 [5]	8	109.00
FD1-PV2-S6-SS	2 [51]	6 [152]	3 [76]	5 [2]	8	121.50		FD1-PO2-S6-SS	2 [51]	6 [152]	4 [102]	11 [5]	8	146.50
FD1-PV3-ST	3 [76]	5 [127]	3-3/4 [95]	4 [2]	8	97.50		FD1-PO3-ST	3 [76]	5 [127]	4 [102]	10 [5]	8	109.00
FD1-PV3-S6	3 [76]	6 [152]	3-3/4 [95]	4 [2]	8	121.50		FD1-P03-S6	3 [76]	6 [152]	4 [102]	10 [5]	8	146.50
FD1-PV3-ST-SS	3 [76]	5 [127]	3-3/4 [95]	4 [2]	8	97.50		FD1-PO3-ST-SS	3 [76]	5 [127]	4 [102]	10 [5]	8	109.00
FD1-PV3-S6-SS	3 [76]	6 [152]	3-3/4 [95]	4 [2]	8	121.50		FD1-P03-S6-SS	3 [76]	6 [152]	4 [102]	10 [5]	8	146.50
FD1-PV4-ST	4 [102]	5 [127]	4 [102]	5 [2]	8	97.50		FD1-PO4-ST	4 [102]	5 [127]	4 [102]	10 [5]	8	109.00
FD1-PV4-S6	4 [102]	6 [152]	4 [102]	5 [2]	8	121.50		FD1-PO4-S6	4 [102]	6 [152]	4 [102]	10 [5]	8	146.50
FD1-PV4-ST-SS	4 [102]	5 [127]	4 [102]	5 [2]	8	97.50		FD1-PO4-ST-SS	4 [102]	5 [127]	4 [102]	10 [5]	8	109.00
FD1-PV4-S6-SS	4 [102]	6 [152]	4 [102]	5 [2]	8	121.50		FD1-PO4-S6-SS	4 [102]	6 [152]	4 [102]	10 [5]	8	146.50
FD1-AB2-ST	2 [51]	5 [127]	3 [76]	5 [2]	8	97.50	No Hub	FD1-NH2-ST	2 [51]	5 [127]	4 [102]	11 [5]	8	109.00
FD1-AB2-S6	2 [51]	6 [152]	3 [76]	5 [2]	8	121.50		FD1-NH2-S6	2 [51]	6 [152]	4 [102]	11 [5]	8	146.50
FD1-AB2-ST-SS	2 [51]	5 [127]	3 [76]	5 [2]	8	97.50		FD1-NH2-ST-SS	2 [51]	5 [127]	4 [102]	11 [5]	8	109.00
FD1-AB2-S6-SS	2 [51]	6 [152]	3 [76]	5 [2]	8	121.50		FD1-NH2-S6-SS	2 [51]	6 [152]	4 [102]	11 [5]	8	146.50
FD1-AB3-ST	3 [76]	5 [127]	3-3/4 [95]	4 [2]	8	97.50		FD1-NH3-ST	3 [76]	5 [127]	4 [102]	10 [5]	8	109.00
FD1-AB3-S6	3 [76]	6 [152]	3-3/4 [95]	4 [2]	8	121.50		FD1-NH3-S6	3 [76]	6 [152]	4 [102]	10 [5]	8	146.50
FD1-AB3-ST-SS	3 [76]	5 [127]	3-3/4 [95]	4 [2]	8	97.50		FD1-NH3-ST-SS	3 [76]	5 [127]	4 [102]	10 [5]	8	109.00
FD1-AB3-S6-SS	3 [76]	6 [152]	3-3/4 [95]	4 [2]	8	121.50		FD1-NH3-S6-SS	3 [76]	6 [152]	4 [102]	10 [5]	8	146.50
FD1-AB4-ST	4 [102]	5 [127]	4 [102]	5 [2]	8	97.50		FD1-NH4-ST	4 [102]	5 [127]	4 [102]	10 [5]	8	109.00
FD1-AB4-S6	4 [102]	6 [152]	4 [102]	5 [2]	8	121.50		FD1-NH4-S6	4 [102]	6 [152]	4 [102]	10 [5]	8	146.50
FD1-AB4-ST-SS	4 [102]	5 [127]	4 [102]	5 [2]	8	97.50		FD1-NH4-ST-SS	4 [102]	5 [127]	4 [102]	10 [5]	8	109.00
FD1-AB4-S6-SS	4 [102]	6 [152]	4 [102]	5 [2]	8	121.50		FD1-NH4-S6-SS	4 [102]	6 [152]	4 [102]	10 [5]	8	146.50

SUFFIX	DESCRIPTION	ADD
-C	Clamp Collar with Hardware	12.00
-VP	Vandal-Proofing Screws	4.50
-Y	Debris Basket	17.50

For additional product information, please visit www.zurn.com

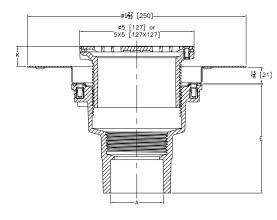
FD2 5" TOP ASSEMBLY ADJUSTABLE FLOOR DRAIN WITH DECK PLATE



Patent Pending

- Zurn FD2 floor and shower drain, PVC or ABS solvent weld body with bottom outlet and 1/2" [13] trap primer connection knock-out plug, stainless steel deck plate, and top assembly.
- FD2 drainage series is available with a square or round light duty strainer in nickel bronze or stainless steel.

			DIM. IN INC	HES [MM]				
BODY	-				К	APPROX. WT. LB		LIST PRICE
TYPE	MODEL NUMBER	Α	E	MIN	MAX	[KG]	STRAINER TYPE	EACH
PVC	FD2-PV2	2-3 [51-76]	4-15/16 [125]	0	1-7/16 [37]	5 [2]	Round Nickel Bronze	46.00
	FD2-PV3	3-4 [76-102]	3-25/32 [96]	0	1-7/16 [37]	5 [2]	Round Nickel Bronze	46.00
	FD2-PV2-ST	2-3 [51-76]	4-15/16 [125]	7/16 [11]	1-11/16 [43]	6 [3]	Square Nickel Bronze	58.00
	FD2-PV3-ST	3-4 [76-102]	3-25/32 [96]	7/16 [11]	1-11/16 [43]	6 [3]	Square Nickel Bronze	58.00
	FD2-PV2-SS	2-3 [51-76]	4-15/16 [125]	0	1-7/16 [37]	5 [2]	Round Stainless Steel	46.00
	FD2-PV3-SS	3-4 [76-102]	3-25/32 [96]	0	1-7/16 [37]	5 [2]	Round Stainless Steel	46.00
	FD2-PV2-ST-SS	2-3 [51-76]	4-15/16 [125]	7/16 [11]	1-11/16 [43]	6 [3]	Square Stainless Steel	58.00
	FD2-PV3-ST-SS	3-4 [76-102]	3-25/32 [96]	7/16 [11]	1-11/16 [43]	6 [3]	Square Stainless Steel	58.00
ABS	FD2-AB2	2-3 [51-76]	4-15/16 [125]	0	1-7/16 [37]	5 [2]	Round Nickel Bronze	46.00
	FD2-AB3	3-4 [76-102]	3-25/32 [96]	0	1-7/16 [37]	5 [2]	Round Nickel Bronze	46.00
	FD2-AB2-ST	2-3 [51-76]	4-15/16 [125]	7/16 [11]	1-11/16 [43]	6 [3]	Square Nickel Bronze	58.00
	FD2-AB3-ST	3-4 [76-102]	3-25/32 [96]	7/16 [11]	1-11/16 [43]	6 [3]	Square Nickel Bronze	58.00
	FD2-AB2-SS	2-3 [51-76]	4-15/16 [125]	0	1-7/16 [37]	5 [2]	Round Stainless Steel	46.00
	FD2-AB3-SS	3-4 [76-102]	3-25/32 [96]	0	1-7/16 [37]	5 [2]	Round Stainless Steel	46.00
	FD2-AB2-ST-SS	2-3 [51-76]	4-15/16 [125]	7/16 [11]	1-11/16 [43]	6 [3]	Square Stainless Steel	58.00
	FD2-AB3-ST-SS	3-4 [76-102]	3-25/32 [96]	7/16 [11]	1-11/16 [43]	6 [3]	Square Stainless Steel	58.00



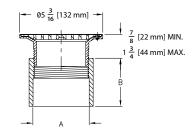
SUFFIX	DESCRIPTION	ADD
-CC	Stainless Steel Clamp Collar	15.00
-EF	3/4" [19] Extension Frame	60.00
-FI	Floor Insert (For Round Top Assembly Only)	20.00
-TSP	Trap Seal Protection Device (Size Matches Drain Outlet Selected) (See Z1072)	POA
-U	2"-3-1/4" [51-83] High Extension Adapter	23.00
-VP	Vandal-Proof Secured Top	5.00
-Y	Sediment Bucket	16.00

FD2210 ADJUSTABLE FLOOR DRAIN



- Recommended for finished floor areas.
- Designed for foot traffic and light duty applications.
- Consists of a PVC or ABS body with an adjustable nickel head and heelproof grate.

гүре мо	MODEL NUMBER	A	В	APPROX. WT. LB [KG]	BOX QTY.	LIST PRICE EACH
FD	FD2210-PV2	2" [51 mm] Solvent Weld	1-7/8" [48 mm]	4 lb [2 kg]	8	41.50
FD	FD2210-PV3	3" [76 mm] Solvent Weld	3-5/16" [84 mm]	4 lb [2 kg]	8	47.00
FD	FD2210-PV4	4" [102 mm] Solvent Weld	3-5/16" [84 mm]	4 lb [2 kg]	8	54.00
FD	FD2210-AB2	2" [51 mm] Solvent Weld	1-7/8" [48 mm]	4 lb [2 kg]	8	41.50
FD	FD2210-AB3	3" [76 mm] Solvent Weld	3-5/16" [84 mm]	4 lb [2 kg]	8	47.00
FD	FD2210-AB4	4" [102 mm] Solvent Weld	3-5/16" [84 mm]	4 lb [2 kg]	8	54.00
FD	FD2210-AB2 FD2210-AB3	2" [51 mm] Solvent Weld 3" [76 mm] Solvent Weld	1-7/8" [48 mm] 3-5/16" [84 mm]	4 lb [2 kg] 4 lb [2 kg]	8	



SUFFIX	DESCRIPTION	ADD
-CP	Chrome-Plated Top	20.00
-PB	Polished Brass (2" and 4" Only)	23.50
-VP	Vandal Proof	4.50

BASINS & SINKS

FLOOR DRAINS

CLEANOUTS

ROOF DRAINS

FD2240 WOOD DECK DRAIN CAST IRON NO-HUB CONNECTION



FLOOR DRAINS

EZ1™

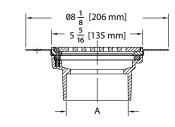
CLEANOUTS

ROOF DRAINS

HYDRANTS

- Recommended for foot • traffic and light carts.
- Unique design allows for installation in wood decks where flexible sheet flooring is used.
- Furnished with cast iron body with a steel anchor flange.

		DIM. IN INCHES [MM]			
CONNECTION			APPROX. WT. LB		
TYPE	MODEL NUMBER	Α	[KG]	BOX QTY.	LIST PRICE EACH
		Cast Iron Frame and Grate	•		
No-Hub	FD2240-NH3	3″ [76 mm]	4 lb [2 kg]	4	81.50
	FD2240-NH4	4" [102 mm]	4 lb [2 kg]	4	81.50
		Nickel Frame and Grate			
No-Hub	FD2240-NH3-NT	3″ [76 mm]	4 lb [2 kg]	4	99.00
	FD2240-NH4-NT	4" [102 mm]	4 lb [2 kg]	4	99.00

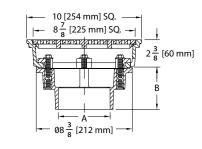


SUFFIX	DESCRIPTION	ADD
-VP	Vandal Proof	4.50

FD2283 SQUARE TOP DECORATIVE FLOOR DRAIN

and thereit		_	DIM. IN I	NCHES [MM]			
real meral	BODY TYPE	MODEL NUMBER	A	В	APPROX. WT. LB [KG]	BOX QTY.	LIST PRICE EACH
L 11 1 2	PVC	FD2283-PV2	2" [51 mm]	2-31/32" [76 mm]	4 lb [2 kg]	1	97.00
		FD2283-PV3	3" [76 mm]	3-11/16" [94 mm]	4 lb [2 kg]	1	97.00
		FD2283-PV4	4" [102 mm]	3-13/16" [97 mm]	4 lb [2 kg]	1	97.00

- Recommended for pool areas, prom decks, patios, and light traffic areas. • PVC body and rotatable,
- PVC frame.
- Clamps and PVC decorative heel-proof grate.



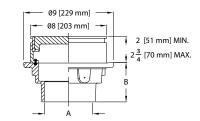
SUFFIX	DESCRIPTION	ADD
-P	1/2" [13 mm] Trap Primer Connection	17.00
-VP	Vandal Proof	4.50

FD2330 HEAVY-DUTY ADJUSTABLE FLOOR DRAIN



- · Recommended for heavy vehicles or industrial applications
- Consists of PVC or ABS body with steel-threaded inserts
- Complete with a cast iron clamp collar, leveling frame and heavy-duty grate

		DIM. IN IN	CHES [MM]		
BODY TYPE	PART NUMBER	A	В	APPROX. WT. LB [KG]	LIST PRICE EACH
PVC	FD2330-PV2	2" [50 mm] PVC Hub	2-31/32" [76 mm]	5 lb [3 mm]	102.50
	FD2330-PV3	3" [75 mm] PVC Hub	3-11/16" [94 mm]	5 lb [3 mm]	102.50
	FD2330-PV4	4" [100 mm] PVC Hub	3-13/16" [97 mm]	5 lb [3 mm]	102.50
ABS	FD2330-AB2	2" [50 mm] ABS Hub	2-31/32" [76 mm]	5 lb [3 mm]	102.50
	FD2330-AB3	3" [75 mm] ABS Hub	3-11/16" [94 mm]	5 lb [3 mm]	102.50
	FD2330-AB4	4" [100 mm] ABS Hub	3-13/16" [97 mm]	5 lb [3 mm]	102.50



SUFFIX	DESCRIPTION	ADD
-P	1/2" [13 mm] Trap Primer Connection	16.00
-Y	Sediment Bucket	34.50

For additional product information, please visit www.zurn.com

MISCELLANEOUS

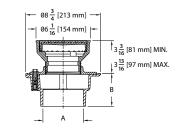
22

FD2340 MEDIUM-DUTY ADJUSTABLE FLOOR DRAIN



- · Recommended for moderate traffic areas.
- The square hole pattern grate is ideal for small wheel traffic, wheelchairs or bicycles.
- Drain is furnished with a PVC or ABS body with steel-threaded inserts.
- Adjustable head and grate are constructed of cast iron.

		DIM. IN INCHES [MM]				
BODY TYPE	MODEL NUMBER	A	В	APPROX. WT. LB [KG]	BOX QTY.	LIST PRICE EACH
PVC	FD2340-PV2	2" [51 mm]	2-31/32" [76 mm]	5 lb [3 kg]	1	87.50
	FD2340-PV3	3" [76 mm]	3-11/16" [94 mm]	5 lb [3 kg]	1	87.50
	FD2340-PV4	4" [102 mm]	3-13/16" [97 mm]	5 lb [3 kg]	1	87.50
ABS	FD2340-AB2	2" [51 mm]	2-31/32" [76 mm]	5 lb [3 kg]	1	87.50
	FD2340-AB3	3" [76 mm]	3-11/16" [94 mm]	5 lb [3 kg]	1	87.50
	FD2340-AB4	4" [102 mm]	3-13/16" [97 mm]	5 lb [3 kg]	1	87.50



SUFFIX	DESCRIPTION	ADD
-P	1/2" [13 mm] Trap Primer Connection	16.00
-Y	Sediment Bucket	21.00

FLOOR DRAINS

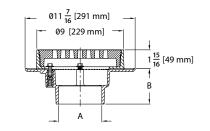
EZ1''

FD2350 HEAVY-DUTY FLOOR DRAIN



- · Recommended for unfinished areas.
- Designed for heavy vehicle traffic or industrial applications.
- The PVC and ABS wide-flange body has steel-threaded inserts for attaching the frame.
- The cast iron clamping frame and heavy-duty grate are designed for weepage.

		DIM. IN INCHES [MM]				
BODY TYPE	MODEL NUMBER	A	В	APPROX. WT. LB [KG]	BOX QTY.	LIST PRICE EACH
PVC	FD2350-PV2	2" [51 mm]	2-31/32" [76 mm]	5 lb [3 kg]	1	57.50
	FD2350-PV3	3" [76 mm]	3-11/16" [94 mm]	5 lb [3 kg]	1	57.50
	FD2350-PV4	4" [102 mm]	3-13/16" [97 mm]	5 lb [3 kg]	1	57.50
ABS	FD2350-AB2	2" [51 mm]	2-31/32" [76 mm]	5 lb [3 kg]	1	57.50
	FD2350-AB3	3" [76 mm]	3-11/16" [94 mm]	5 lb [3 kg]	1	57.50
	FD2350-AB4	4" [102 mm]	3-13/16" [97 mm]	5 lb [3 kg]	1	57.50



SUFFIX	DESCRIPTION	ADD
-P	1/2" [13 mm] Trap Primer Connection	16.00
-S	Secondary Strainer	10.50
-VP	Vandal Proof	30.50
-Y	Sediment Bucket	34.50

FD2360 LARGE CAPACITY FLOOR DRAIN



•

•

INTERCEPTORS

 Constructed of heavy walled PVC or ABS body. Complete with galvanized steel threaded inserts to accept grate securing bolts.

Low profile design with

Integral anchor flange,

sediment bucket, and

• For use at grade or above

Outlet connection fits over 3" [76 mm] and inside 4" [102 mm] Schedule 40

ABS or PVC body.

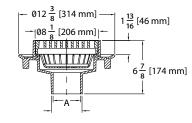
deep grate.

DWV pipe.

grade.

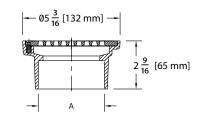
- Dura-Coated cast iron, heel-proof grate.
- Optional heel-proof nickel strainer.

BODY TYPE	MODEL NUMBER	DIM. IN INCHES [MM]	– APPROX. WT. LB [KG]	BOX QTY.	LIST PRICE EACH
PVC	FD2360-PVC	3" [76 mm] x 4" [102 mm] Solvent Weld	5 lb [3 kg]	1	90.00
ABS	FD2360-ABS	3" [76 mm] x 4" [102 mm] Solvent Weld	5 lb [3 kg]	1	90.00



FD2200 SMALL AREA FLOOR DRAIN PVC OR ABS SOLVENT WELD CONNECTION

		DIM. IN INCHES [MM]	APPROX. WT. LB		
BODY TYPE	MODEL NUMBER	Α	[KG]	BOX QTY.	LIST PRICE EACH
		Cast Iron Straine	r		
PVC	FD2200-PV2	2" [51 mm]	4 lb [2 kg]	8	19.00
	FD2200-PV3	3" [76 mm]	4 lb [2 kg]	8	22.50
	FD2200-PV4	4" [102 mm]	4 lb [2 kg]	8	28.00
ABS	FD2200-AB2	2" [51 mm]	4 lb [2 kg]	8	19.00
	FD2200-AB3	3" [76 mm]	4 lb [2 kg]	8	22.50
	FD2200-AB4	4" [102 mm]	4 lb [2 kg]	8	28.00
		Nickel Strainer			
PVC	FD2200-PV2-NT	2" [51 mm]	4 lb [2 kg]	8	31.00
	FD2200-PV3-NT	3" [76 mm]	4 lb [2 kg]	8	34.50
	FD2200-PV4-NT	4" [102 mm]	4 lb [2 kg]	8	40.00
ABS	FD2200-AB2-NT	2" [51 mm]	4 lb [2 kg]	8	31.00
	FD2200-AB3-NT	3" [76 mm]	4 lb [2 kg]	8	34.50
	FD2200-AB4-NT	4" [102 mm]	4 lb [2 kg]	8	40.00



SUFFIX	DESCRIPTION	ADD
-VP	Vandal Proof	4.50

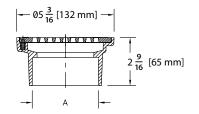
BASINS & SINKS

FD2200-NT SMALL AREA FLOOR DRAIN CAST IRON NO-HUB CONNECTION



- Dura-Coated cast iron, heel-proof grate.
- Optional heel-proof nickel strainer.

CONNECTION		DIM. IN INCHES [MM]	APPROX. WT. LB		
ТҮРЕ	MODEL NUMBER	A	[KG]	BOX QTY.	LIST PRICE EACH
		Cast Iron Strainer			
No-Hub	FD2200-NH3	3" [76 mm]	4 lb [2 kg]	8	21.00
	FD2200-NH4	4" [102 mm]	4 lb [2 kg]	8	27.00
		Nickel Strainer			
No-Hub	FD2200-NH3-NT	3″ [76 mm]	4 lb [2 kg]	8	36.00
	FD2200-NH4-NT	4" [102 mm]	4 lb [2 kg]	8	41.00



SUFFIX	DESCRIPTION	ADD
-VP	Vandal Proof	4.50

FLOOR DRAINS

EZ1''

ROOF DRAINS

FD2201 GENERAL PURPOSE FLOOR DRAIN 2" X 3" PVC OR ABS CONNECTION



		DIM. IN INCHES [MM]	– APPROX. WT. LB		
BODY TYPE	MODEL NUMBER	A	[KG]	BOX QTY.	LIST PRICE EACH
PVC	FD2201-PVC	2" [51 mm] x 3" [76 mm] Solvent Weld	4 lb [2 kg]	20	8.50
ABS	FD2201-ABS	2" [51 mm] x 3" [76 mm] Solvent Weld	4 lb [2 kg]	20	8.50
PVC	FD2201-PVC-FMT	2" [51 mm] x 3" [76 mm] Solvent Weld	4 lb [2 kg]	20	8.50
ABS	FD2201-ABS-FMT	2" [51 mm] x 3" [76 mm] Solvent Weld	4 lb [2 kg]	20	8.50

- Constructed of heavy walled PVC or ABS body. Each body is furnished with brass threaded inserts to accept grate securing screws.
- Fits over 2" [51 mm] and inside 3" [76 mm] Schedule 40 DWV pipe.
- -FMT version standard with Full Metal Top strainer completely covers plastic edge.

 $\begin{array}{c} 04 \frac{1}{4} [108 \text{ mm}] \\ \hline \\ 1 \frac{7}{16} [37 \text{ mm}] \\ \hline \\ A \end{array}$

SUFFIX	DESCRIPTION	ADD
-VP	Vandal Proof	4.50

FD2202 GENERAL PURPOSE FLOOR DRAIN 3" X 4" PVC OR ABS CONNECTION

- FLOOR DRAINS
- CLEANOUTS

ROOF DRAINS

HYDRANTS

INTERCEPTORS

BASINS & SINKS

0.1		1	
J.	N	No.	
-	190	-	

No.

Constructed of a heavy walled ABS or PVC body

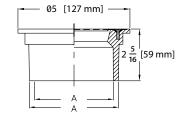
and inside 4" [102 mm]

Schedule 40 DWV pipe. • Stainless steel strainer.

complete with brass threaded inserts to accept securing screws. Fits over 3" [76 mm]

- Recommended for light vehicle traffic and residential applications.
- Furnished with a PVC or ABS body and cast iron frame and grate.
- Hub connection.

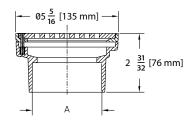
		DIM. IN INCHES [MM]	– APPROX. WT. LB		
BODY TYPE	MODEL NUMBER	А	[KG]	BOX QTY.	LIST PRICE EACH
PVC	FD2202-PVC	3" [76 mm] x 4" [102 mm] Solvent Weld	4 lb [2 kg]	10	15.50
ABS	FD2202-ABS	3" [76 mm] x 4" [102 mm] Solvent Weld	4 lb [2 kg]	10	15.50



SUFFIX	DESCRIPTION	ADD
-VP	Vandal Proof	4.50

FD2220 MEDIUM-DUTY FLOOR DRAIN

		DIM. IN INCHES [MM]	APPROX. WT. LB		
BODY TYPE	MODEL NUMBER	A	[KG]	BOX QTY.	LIST PRICE EACH
		Cast Iron Strainer			
PVC	FD2220-PV2	2" [51 mm]	4 lb [2 kg]	8	25.00
	FD2220-PV3	3" [76 mm]	4 lb [2 kg]	8	28.50
	FD2220-PV4	4" [102 mm]	4 lb [2 kg]	8	35.00
ABS	FD2220-AB2	2" [51 mm]	4 lb [2 kg]	8	25.00
	FD2220-AB3	3" [76 mm]	4 lb [2 kg]	8	28.50
	FD2220-AB4	4" [102 mm]	4 lb [2 kg]	8	35.00
		Nickel Strainer			
PVC	FD2220-PV2-NT	2" [51 mm]	4 lb [2 kg]	8	45.50
	FD2220-PV3-NT	3" [76 mm]	4 lb [2 kg]	8	50.50
	FD2220-PV4-NT	4" [102 mm]	4 lb [2 kg]	8	55.50
ABS	FD2220-AB2-NT	2" [51 mm]	4 lb [2 kg]	8	45.50
	FD2220-AB3-NT	3" [76 mm]	4 lb [2 kg]	8	50.50
	FD2220-AB4-NT	4" [102 mm]	4 lb [2 kg]	8	55.50



SUFFI	X DESCRIPTION	ADD
-VP	Vandal Proof	4.50

FD2254 SHOWER DRAIN - ROUND



• Recommended in showers where a membrane is used.

- Adjustable head to meet finished floor elevations.
- Beveled clamping collar provides easier subfloor installation.

FD2254-PV2



FD2254-NH2



FD2254-FMT



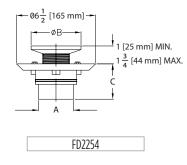
FD2254-PV2-R5



CONNECTION			DIM. IN INCHES [MM]				LIST PRICE
ТҮРЕ	MODEL NUMBER	A	В	C	— APPROX. WT. LB [KG]	BOX QTY.	EACH
		4″ [102 mm]	Round Chrome-Pl	ated Strainer			
Solvent Weld	FD2254-PV2	2" [51 mm] x 3" [76 mm] PVC Body	4-1/4" [108 mm]	2-7/8″ [73 mm]	4 lb [2 kg]	12	10.50
	FD2254-AB2	2" [51 mm] x 3" [76 mm] ABS Body	4-1/4" [108 mm]	2-7/8″ [73 mm]	4 lb [2 kg]	12	10.50
		4" [102 mm] Round	Full Metal Top-Sta	inless Steel Strai	ner		
No-Hub	FD2254-NH2	2" [51 mm] No-Hub	4-1/4" [108 mm]	2-7/8″ [73 mm]	4 lb [2 kg]	12	41.00
Push-On	FD2254-P02	2" [51 mm] Push-On	4-1/4" [108 mm]	2-7/8″ [73 mm]	4 lb [2 kg]	12	43.00
Caulk	FD2254-IC2	2" [51 mm] Inside Caulk	4-1/4" [108 mm]	2-7/8″ [73 mm]	4 lb [2 kg]	12	41.00
IPS	FD2254-IP2	2" [51 mm] IPS	4-1/4" [108 mm]	2-7/8″ [73 mm]	4 lb [2 kg]	12	41.00
OPTIONS							
SUFFIX	DESCRIPTION						ADD
-CP	Chrome-Plated (For	PV2 and AB2 Only)					23.00
-CS	Chrome-Plated Head	d with Stainless Steel Strain	er				26.00
-PB	Polished Brass						26.00

DIM. IN INCHES [MM]

CONNECTION		DIM. IN INCHES [MM]			APPROX. WT.		LIST PRICE
ТҮРЕ	MODEL NUMBER	A	В	С	LBS. [KG]	BOX QTY.	EACH
		4" [102 mm] Round	Full Metal Top - Sta	inless Steel Strai	ner		
Solvent Weld	FD2254-PV2-FMT	2" [51 mm] x 3" [76 mm] PVC Body	4-1/4" [108 mm]	2-7/8″ [73 mm]	4 lb [2 kg]	12	18.50
	FD2254-AB2-FMT	2" [51 mm] x 3" [76 mm] ABS Body	4-1/4" [108 mm]	2-7/8″ [73 mm]	4 lb [2 kg]	12	18.50
		5″ [127 mm] Round Nickel Hea	d Assembly			
PVC	FD2254-PV2-R5	2" [51 mm] x 3" [76 mm] Solvent Weld	5-3/16″ [132 mm]	2-7/8″ [73 mm]	4 lb [2 kg]	12	44.00
ABS	FD2254-AB2-R5	2" [51 mm] x 3" [76 mm] Solvent Weld	5-3/16″ [132 mm]	2-7/8″ [73 mm]	4 lb [2 kg]	12	44.00
No-Hub	FD2254-NH2-R5	2" [51 mm]	5-3/16″ [132 mm]	3-3/4" [95 mm]	4 lb [2 kg]	12	50.50
Push-On	FD2254-P02-R5	2" [51 mm]	5-3/16″ [132 mm]	3-3/4" [95 mm]	4 lb [2 kg]	12	56.50
Caulk	FD2254-IC2-R5	2" [51 mm]	5-3/16" [132 mm]	3-3/4″ [95 mm]	4 lb [2 kg]	12	50.50
IPS	FD2254-IP2-R5	2" [51 mm]	5-3/16" [132 mm]	3-3/4" [95 mm]	4 lb [2 kg]	12	50.50
OPTIONS							
SUFFIX	DESCRIPTION						ADD
-R5-CP	Chrome-Plated 5" Rou	nd					23.00
-R5-PB	Polished Brass 5" Rour	ıd					26.00



EZ1^{IM}

For additional product information, please visit www.zurn.com

FD2254 SHOWER DRAIN - SQUARE



- Recommended in showers where a membrane is used.
- Adjustable head to meet finished floor elevations.
- Beveled clamping collar provides easier subfloor installation.





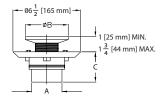
VPC

EZ1™

FLOOR DRAINS

CLEANOUTS

CONNECTION		DIM. IN INCHES [MM]		– APPROX. WT.		LIST PRICE	
ТҮРЕ	MODEL NUMBER	A	В	С	LB [KG]	BOX QTY.	EACH
		4″ [102 mm] Sc	uare Polished Bras	s Head Assembly			
Solvent Weld	FD2254-PV2-BS4	2" [51 mm] x 3" [76 mm] PVC	4-3/16" [114 mm]	2-7/8″ [73 mm]	4 lb [2 kg]	12	44.50
	FD2254-AB2-BS4	2" [51 mm] x 3" [76 mm] ABS	4-3/16" [114 mm]	2-7/8″ [73 mm]	4 lb [2 kg]	12	44.50
No-Hub	FD2254-NH2-BS4	2" [51 mm]	4-3/16" [114 mm]	3-3/4" [95 mm]	4 lb [2 kg]	12	57.50
Push-On	FD2254-PO2-BS4	2" [51 mm]	4-3/16" [114 mm]	3-3/4" [95 mm]	4 lb [2 kg]	12	60.00
Caulk	FD2254-IC2-BS4	2" [51 mm]	4-3/16" [114 mm]	3-3/4" [95 mm]	4 lb [2 kg]	12	57.50
IPS	FD2254-IP2-BS4	2" [51 mm]	4-3/16" [114 mm]	3-3/4" [95 mm]	4 lb [2 kg]	12	57.50
		4" [102 mm] Squar	re Chrome-Plated B	Brass Head Assemb	ly		
Solvent Weld	FD2254-PV2-CS4	2" [51 mm] x 3" [76 mm] PVC	4-3/16" [114 mm]	2-7/8″ [73 mm]	4 lb [2 kg]	12	51.50
	FD2254-AB2-CS4	2" [51 mm] x 3" [76 mm] ABS	4-3/16" [114 mm]	2-7/8″ [73 mm]	4 lb [2 kg]	12	51.50
No-Hub	FD2254-NH2-CS4	2" [51 mm]	4-3/16" [114 mm]	3-3/4" [95 mm]	4 lb [2 kg]	12	53.00
Push-On	FD2254-PO2-CS4	2" [51 mm]	4-3/16" [114 mm]	3-3/4" [95 mm]	4 lb [2 kg]	12	55.50
Caulk	FD2254-IC2-CS4	2" [51 mm]	4-3/16" [114 mm]	3-3/4" [95 mm]	4 lb [2 kg]	12	53.00
IPS	FD2254-IP2-CS4	2" [51 mm]	4-3/16" [114 mm]	3-3/4" [95 mm]	4 lb [2 kg]	12	53.00
		5″ [127 mm] Square Nickel He	ad Assembly			
Solvent Weld	FD2254-PV2-S5	2" [51 mm] x 3" [76 mm] PVC	5″ [127 mm]	2-7/8" [73 mm]	4 lb [2 kg]	12	52.00
	FD2254-AB2-S5	2" [51 mm] x 3" [76 mm] ABS	5″ [127 mm]	2-7/8″ [73 mm]	4 lb [2 kg]	12	52.00
No-Hub	FD2254-NH2-S5	2" [51 mm]	5″ [127 mm]	3-3/4" [95 mm]	4 lb [2 kg]	12	59.00
Push-On	FD2254-PO2-S5	2" [51 mm]	5" [127 mm]	3-3/4" [95 mm]	4 lb [2 kg]	12	62.00
Caulk	FD2254-IC2-S5	2" [51 mm]	5″ [127 mm]	3-3/4″ [95 mm]	4 lb [2 kg]	12	59.00
IPS	FD2254-IP2-S5	2" [51 mm]	5″ [127 mm]	3-3/4" [95 mm]	4 lb [2 kg]	12	59.00
OPTIONS							
SUFFIX	DESCRIPTION						ADD
-CP	Chrome-Plated 5" Squa	are					23.00
-PB	Polished Brass 5" Square	re					26.00



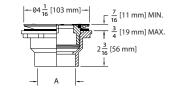
For additional product information, please visit www.zurn.com

FD2260 SHOWER STALL DRAIN



- · Recommended for molded shower stalls where the drain body is installed on the pipe before the shower unit is permanently placed.
- Drain is furnished with a stainless steel strainer.

		DIM. IN INCHES [MM]	APPROX. WT. LB		
BODY TYPE	MODEL NUMBER	Α	[KG]	BOX QTY.	LIST PRICE EACH
		Stainless Steel Strainer			
PVC	FD2260-PV2	2" [51 mm] Solvent Weld	4 lb [2 kg]	20	12.50
ABS	FD2260-AB2	2" [51 mm] Solvent Weld	4 lb [2 kg]	20	12.50



MODEL NUMBER

SUFFIX	DESCRIPTION	ADD
-VP	Vandal Proof	4.50

APPROX. WT. LB [KG]

BOX QTY.

EZ1''

ROOF DRAINS

LIST PRICE EACH

12.50

12.50

FD2270 SOLVENT WELD SHOWER STALL DRAIN

BODY TYPE


PVC

ABS



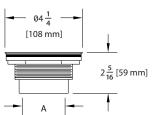


- · Recommended for molded shower stalls where the drain is installed on the shower unit before it is placed.
- Drain is furnished with a stainless steel strainer and securing nut.



DIM. IN INCHES [MM]

A



FD2275 PVC OR ABS NO-CAULK SHOWER STALL DRAIN



FLOOR DRAINS

CLEANOUTS

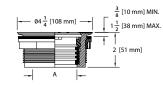
ROOF DRAINS

Ref.

•

- Recommended for molded shower stalls where the drain is installed on the shower unit before it is placed.
- Drain is furnished with a stainless steel strainer and securing nut.

		DIM. IN INCHES [MM]	APPROX. WT. LB		
BODY TYPE	MODEL NUMBER	Α	[KG]	BOX QTY.	LIST PRICE EACH
		Stainless Steel Strainer			
PVC	FD2275-PV2	2" [51 mm]	4 lb [2 kg]	20	12.00
ABS	FD2275-AB2	2″ [51 mm]	4 lb [2 kg]	20	12.00



FD2275 BRASS NO-CAULK SHOWER STALL DRAIN



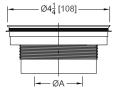
 Recommended for molded shower stalls where the drain is

> installed on the shower unit before it is placed.

• Drain is furnished with a stainless steel strainer and

securing nut.

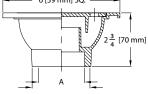
CONNECTION					
ТҮРЕ	MODEL NUMBER	А	— APPROX. WT. LB [KG]	BOX QTY.	LIST PRICE EACH
		Stainless Steel Strainer			
No-Caulk	FD2275-BR2	2" [51 mm]	4 lb [2 kg]	20	20.00



FD2380 6" X 6" BELL TRAP DRAIN

CONNECTION		DIM. IN INCHES [MM]	– APPROX. WT. LB		
ТҮРЕ	MODEL NUMBER	Α	[KG]	BOX QTY.	LIST PRICE EACH
PVC	FD2380-PVC	2" [51 mm] x 3" [76 mm] Solvent Weld	4 lb [2 kg]	10	14.50
1	ТҮРЕ	TYPE MODEL NUMBER	TYPE MODEL NUMBER A	TYPE MODEL NUMBER A [KG]	TYPE MODEL NUMBER A [KG] BOX QTY.

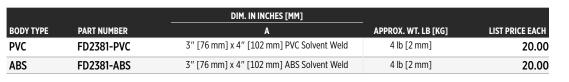
- Recommended for unfinished areas; ideal for garage and basement.
- The PVC or ABS drain body is designed to fit over 2" [51 mm] or inside 3" [76 mm] Schedule 40 DWV pipe.

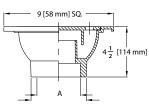


FD2381 9" X 9" BELL TRAP DRAIN



- Recommended for unfinished areas, ideal for the garage and basement
- PVC or ABS drain body is designed to fit over 3" or inside 4" sched. 40 DWV pipe





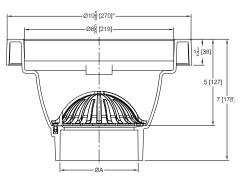
EZ1''

FS8 PVC FLOOR SINK



- Dome strainer comes secured to prevent debris from clogging pipe lines and prevents misplacement
- Patent Pending 1-1/2" lip allows for installation 1" above finished floor to protect against indirect waste if required by code
- Optional plastic sediment bucket is designed to fit with the dome strainer in place adding extra drain line protection

		DIM. IN INCHES [MM]		— APPROX. WT.		
BODY TYPE	MODEL NUMBER	A	В	LB [KG]	BOX QTY.	LIST PRICE EACH
PVC	FS8-5-PV2	2" [51 mm] PVC Solvent Weld	7″ [178 mm]	2 [0.9]	1	40.00
	FS8-5-PV3	3" [76 mm] PVC Solvent Weld	7″ [178 mm]	2 [0.9]	1	40.00
	FS8-5-PV4	4" [102 mm] PVC Solvent Weld	7″ [178 mm]	2 [0.9]	1	40.00



SUFFIX	DESCRIPTION	ADD
-F	Full Grate	23.50
-H	1/2 Grate	18.50
-NF	Full Nickel Bronze Grate* (light duty)	160.50
-NH	Half Nickel Bronze Grate*	128.00
-SF	Stainless Steel Full Grate*	218.50
-SH	Stainless Steel Half Grate*	156.00
-TSP	ZShield Z1072	POA
-Y	Plastic Sediment Bucket	6.50
-YS	Stainless Steel Mesh Bucket	18.00

*Add 5/8 [16] to diameter and 7/16 [11] to overall height



APPROX. WT.

LB [KG]

4 [2]

BOX QTY.

1

1

1

LIST PRICE EACH

48.00

48.00

48.00

FS12 PVC FLOOR SINK

BODY TYPE

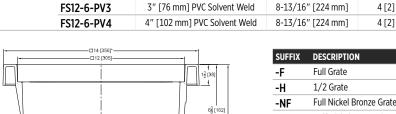
PVC

MODEL NUMBER

FS12-6-PV2



- Dome strainer comes secured to prevent debris from clogging pipe lines and prevents misplacement
- Patent Pending 1-1/2" lip allows for installation 1" above finished floor to protect against indirect waste if required by code
- Optional plastic sediment bucket is designed to fit with the dome strainer in place adding extra drain line protection



8<u>13</u> [224

A

2" [51 mm] PVC Solvent Weld


DIM. IN INCHES [MM]

B

8-13/16" [224 mm]

SUFFIX	DESCRIPTION	ADD
-F	Full Grate	34.50
-H	1/2 Grate	23.00
-NF	Full Nickel Bronze Grate* (light duty)	363.50
-NH	Half Nickel Bronze Grate*	231.00
-SF	Stainless Steel Full Grate*	363.50
-SH	Stainless Steel Half Grate*	265.50
-TSP	ZShield Z1072	POA
-Y	Plastic Sediment Bucket	13.50
-YS	Stainless Steel Mesh Bucket	28.50

*Add 17/32 [13] to square top and 9/16 [14] to overall height



EZ1

FLOOR DRAINS

FD2375 12" X 12" A.R.E. FLOOR SINK - 6" SUMP DEPTH



CONNECTION		DIM. IN INCHES [MM]	– APPROX. WT. LB		
ТҮРЕ	MODEL NUMBER	А	[KG]	BOX QTY.	LIST PRICE EACH
No-Hub	FD2375-NH2	2" [51 mm]	22 lb [10 kg]	1	85.00
	FD2375-NH3	3" [76 mm]	23 lb [10 kg]	1	85.00
	FD2375-NH4	4" [102 mm]	23 lb [10 kg]	1	85.00

- Recommended for sanitary installations.
- Consists of a cast iron body with a white acidresisting coating and a PVC anti-splash dome strainer.
- Note: Push-on connection available upon request.

+ 12 [305 mm] - + $\frac{9}{16}$ [218 mm] - +	
6 [152 mm] 6 [152 mm] 8 5 8 5 7	219 mm]

SUFFIX	DESCRIPTION	ADD
-F	Full Grate	33.50
-H	1/2 Grate	33.50
-T	3/4 Grate	33.50
-Y	Sediment Bucket	61.00



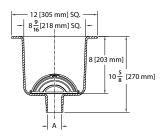
FD2376 12" X 12" A.R.E. FLOOR SINK - 8" SUMP DEPTH



- Recommended for sanitary installations.
- Consists of a cast iron body with a white acidresisting coating and a PVC anti-splash dome strainer.
- Note: Push-on connection available upon request.

CONNECTION		DIM. IN INCHES [MM]	— APPROX. WT. LB		LIST PRICE EACH
TYPE	MODEL NUMBER	Α	[KG]	BOX QTY.	
No-Hub	FD2376-NH2	2″ [51 mm]	20 lb [10 kg]	1	122.00
	FD2376-NH3	3″ [76 mm]	20 lb [10 kg]	1	122.00
	FD2376-NH4	4" [102 mm]	20 lb [10 kg]	1	122.00

-F Full Grate



DESCRIPTION	ADD
Full Grate	33.50
1/2 Grate	33.50
3/4 Grate	33.50
Sediment Bucket	61.00
	Full Grate 1/2 Grate 3/4 Grate

-H

1/2 Grate

-T

3/4 Grate

INTERCEPTORS

EZ1^{IM}

CLEANOUTS

FD2377 12" X 12" A.R.E. FLOOR SINK - 10" SUMP DEPTH



CLEANOUTS

ROOF DRAINS

HYDRANTS

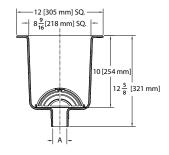
INTERCEPTORS

Recommended for • sanitary installations.

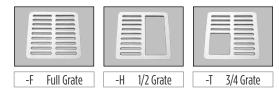
No.

- Consists of a cast iron body with a white acidresisting coating and a PVC anti-splash dome strainer.
- Note: Push-on connection • available upon request.

CONNECTION		DIM. IN INCHES [MM]			
ТҮРЕ	MODEL NUMBER	A	— APPROX. WT. LB [KG]	BOX QTY.	LIST PRICE EACH
No-Hub	FD2377-NH2	2″ [51 mm]	22 lb [10 kg]	1	176.50
	FD2377-NH3	3″ [76 mm]	23 lb [10 kg]	1	176.50
	FD2377-NH4	4" [102 mm]	23 lb [10 kg]	1	176.50



SUFFIX	DESCRIPTION	ADD
-F	Full Grate	33.50
-Н	1/2 Grate	33.50
-T	3/4 Grate	33.50
-Y	Sediment Bucket	61.00

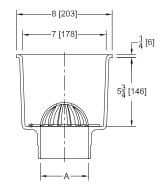


FD2378 8" X 8" A.R.E. FLOOR SINK - 6" SUMP DEPTH

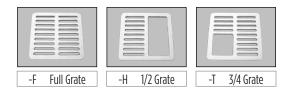


- · Recommended for sanitary installations.
- Consists of a cast iron body with a white acidresisting coating and a PVC anti-splash dome strainer.
- . Note: Push-on connection available upon request.

		DIM. IN INCHES [MM]			
CONNECTION TYPE	MODEL NUMBER	A	— APPROX. WT. LB [KG]	BOX QTY.	LIST PRICE EACH
No-Hub	FD2378-NH2	2″ [51 mm]	20 lb [10 kg]	1	104.50
	FD2378-NH3	3″ [76 mm]	20 lb [10 kg]	1	104.50
	FD2378-NH4	4" [102 mm]	20 lb [10 kg]	1	104.50



SUFFIX	DESCRIPTION	ADD
-F	Full Grate	44.50
-Н	1/2 Grate	44.50
-T	3/4 Grate	44.50
-Y	Sediment Bucket	46.50

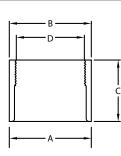


JP2210 PVC OR ABS DRAIN ADAPTOR - USED IN FD2208, FD2209, AND FD2210 MODELS



- Available in white PVC or black ABS.
- Integral FIP threads allow for strainer adjustability.
- · Solvent weld connections.

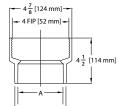
BODY TYPE	PART NUMBER		DIM. IN INCHES [MM]				
		A	В	C	D	APPROX. WT. LB [KG]	LIST PRICE EACH
PVC	JP2210-PV2	2" PVC Hub [51 mm]	2-3/4" [70 mm]	1-3/4″ [44 mm]	2" FIP	2 lb [1 kg]	9.00
	JP2210-PV3	3" PVC Hub [76 mm]	4" [102 mm]	3″ [76 mm]	3" FIP	2 lb [1 kg]	12.00
	JP2210-PV4	4" PVC Hub [102 mm]	5″ [127 mm]	3-1/2" [89 mm]	4" FIP	2 lb [1 kg]	20.00
ABS	JP2210-AB2	2" ABS Hub [51 mm]	2-3/4″ [70 mm]	1-3/4″ [44 mm]	2" FIP	2 lb [1 kg]	9.00
	JP2210-AB3	3" ABS Hub [76 mm]	4″ [102 mm]	3″ [76 mm]	3" FIP	2 lb [1 kg]	12.00
	JP2210-AB4	4" ABS Hub [102 mm]	5″ [127 mm]	3-1/2″ [89 mm]	4" FIP	2 lb [1 kg]	20.00



JP2211 PVC OR ABS 3" X 4" DRAIN ADAPTOR - USED IN FD2211, FD2212, AND FD2213 MODELS



- DIM. IN INCHES [MM] LIST PRICE EACH BODY TYPE MODEL NUMBER APPROX. WT. LB [KG] A PVC 3" [76 mm] x 4" [102 mm] 2 lb [1 kg] 25.00 JP2211-PVC-Body 3" [76 mm] x 4" [102 mm] ABS JP2211-ABS-Body 2 lb [1 kg] 25.00 4 7/8 [124 mm]-SUFFI) - 4 FIP [52 mm] --P
- · Available in white PVC or black ABS.
- Versatile connection allows adaptor to fit over standard 3" [76 mm] pipe and inside 4" [102 mm].
- Solvent weld connection.
- FIP threads allow for strainer adjustability.



X	DESCRIPTION	ADD
	1/2" [13 mm] Trap Primer Connection	11.50
		11100

FLOOR DRAINS

EZ1[™]

INTERCEPTORS

JP2321 LOW PROFILE CAST IRON DRAIN ADAPTOR WITH CLAMPING COLLAR - USED IN MODELS FD2321



EZ1™

FLOOR DRAINS

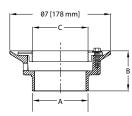
CLEANOUTS

ROOF DRAINS

HYDRANTS

- All cast iron drain adaptor available in no-hub, pushon, or IPS connection.
- FIP threaded clamp collar allows for strainer adjustability.
- Beveled drain body flange facilitates drainage.
- Integral trap primer port shipped tapped with plug.
- Generally used with waterproof membrane.
- Body has -P option.

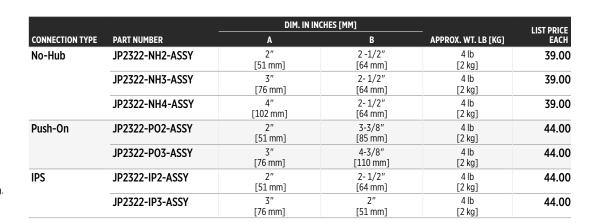
			DIM. IN IN	— APPROX. WT.	LIST PRICE	
CONNECTION TYPE	PART NUMBER	A B C		LB [KG]	EACH	
No-Hub	JP2321-NH2-ASSY	2″ [51 mm]	2- 1/2″ [64 mm]	2" [51 mm], 3" [76 mm], or 3-1/2" [89 mm] FIP	4 lb [2 kg]	43.50
	JP2321-NH3-ASSY	3″ [76 mm]	2- 1/2″ [64 mm]	2" [51 mm], 3" [76 mm], or 3-1/2" [89 mm] FIP	4 lb [2 kg]	43.50
	JP2321-NH4-ASSY	4″ [102 mm]	2- 1/2″ [64 mm]	2" [51 mm], 3" [76 mm], or 3-1/2" [89 mm] FIP	4 lb [2 kg]	43.50
Push-On	JP2321-P02-ASSY	2″ [51 mm]	3-3/8″ [85 mm]	2" [51 mm], 3" [76 mm], or 3-1/2" [89 mm] FIP	4 lb [2 kg]	48.50
	JP2321-P03-ASSY	3″ [76 mm]	4-3/8" [110 mm]	2" [51 mm], 3" [76 mm], or 3-1/2" [89 mm] FIP	4 lb [2 kg]	48.50
IPS	JP2321-IP2-ASSY	2″ [51 mm]	2- 1/2″ [64 mm]	2" [51 mm], 3" [76 mm], or 3-1/2" [89 mm] FIP	4 lb [2 kg]	43.50
	JP2321-IP3-ASSY	3″ [76 mm]	2″ [51 mm]	2" [51 mm], 3" [76 mm], or 3-1/2" [89 mm] FIP	4 lb [2 kg]	43.50

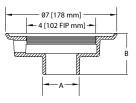


JP2322 LOW PROFILE CAST IRON DRAIN ADAPTOR - USED IN FD2322 MODELS



- All cast iron body with integral FIP threads allow strainer adjustability.
- Available in either no-hub, push-on, or IPS connection.
 - Integral trap primer port shipped tapped with plug.
 - Generally used in nonmembrane applications.
 - Body has -P option.







CODO122

38
39
40
41
41
42
42
-

CO 3" X 4" ADJUSTABLE FINISHED AREA CLEANOUT



EZ1™

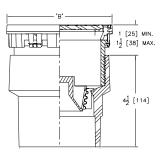
FLOOR DRAINS

CLEANOUTS

ROOF DRAINS

- Recommended for finished areas.Cleanout is designed for foot traffic and light-duty
- applications.
 Furnished with a PVC or ABS body with an adjustable PVC head assembly, a nickel bronze, SS or DI, frame and cover, and an ABS tapered
- thread plug.
 Fits over 3" [76 mm] or inside 4" [102 mm] Schedule 40 DWV pipe.

	DIM. IN INCHES [MM]		APPROX.			
BODY TYPE	MODEL NUMBER	Α	– WT. LB [KG]	STRAINER TYPE	BOX QTY.	LIST PRICE EACH
PVC	CO-PV3	3" [76 mm] x 4" [102 mm] Solvent Weld	5 lb [2 kg]	Nickel Bronze Round	8	62.50
	CO-PV3-R6	3" [76 mm] x 4" [102 mm] Solvent Weld	6 lb [3 kg]	Nickel Bronze Round	8	62.50
	CO-PV3-ST	3" [76 mm] x 4" [102 mm] Solvent Weld	5 lb [2 kg]	Nickel Bronze Square	8	79.50
	CO-PV3-S6	3" [76 mm] x 4" [102 mm] Solvent Weld	6 lb [3 kg]	Nickel Bronze Square	8	79.50
	CO-PV3-SS	3" [76 mm] x 4" [102 mm] Solvent Weld	5 lb [2 kg]	Stainless Steel Round	8	62.50
	CO-PV3-R6-SS	3" [76 mm] x 4" [102 mm] Solvent Weld	6 lb [3 kg]	Stainless Steel Round	8	62.50
	CO-PV3-ST-SS	3" [76 mm] x 4" [102 mm] Solvent Weld	5 lb [2 kg]	Stainless Steel Square	8	79.50
	CO-PV3-S6-SS	3" [76 mm] x 4" [102 mm] Solvent Weld	6 lb [3 kg]	Stainless Steel Square	8	79.50
	CO-PV3-DI	3" [76 mm] x 4" [102 mm] Solvent Weld	5 lb [2 kg]	Ductile Iron Round	8	37.00
ABS	CO-AB3	3" [76 mm] x 4" [102 mm] Solvent Weld	5 lb [2 kg]	Nickel Bronze Round	8	62.50
	CO-AB3-R6	3" [76 mm] x 4" [102 mm] Solvent Weld	6 lb [3 kg]	Nickel Bronze Round	8	62.50
	CO-AB3-ST	3" [76 mm] x 4" [102 mm] Solvent Weld	5 lb [2 kg]	Nickel Bronze Square	8	79.50
	CO-AB3-S6	3" [76 mm] x 4" [102 mm] Solvent Weld	6 lb [3 kg]	Nickel Bronze Square	8	79.50
	CO-AB3-SS	3" [76 mm] x 4" [102 mm] Solvent Weld	5 lb [2 kg]	Stainless Steel Round	8	62.50
	CO-AB3-R6-SS	3" [76 mm] x 4" [102 mm] Solvent Weld	6 lb [3 kg]	Stainless Steel Round	8	62.50
	CO-AB3-ST-SS	3" [76 mm] x 4" [102 mm] Solvent Weld	5 lb [2 kg]	Stainless Steel Square	8	79.50
	CO-AB3-S6-SS	3" [76 mm] x 4" [102 mm] Solvent Weld	6 lb [3 kg]	Stainless Steel Square	8	79.50
	CO-AB3-DI	3" [76 mm] x 4" [102 mm] Solvent Weld	5 lb [2 kg]	Ductile Iron Round	8	37.00



SUFFIX	DESCRIPTION	ADD
-CM	Carpet Marker	13.00
-VP	Vandal Proof	4.50

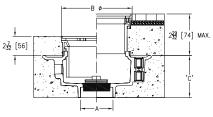
HYDRANTS

CO1 ADJUSTABLE FLOOR CLEANOUT



 Adjustable cleanout with PVC, ABS or cast iron body with solvent weld, push on or no hub outs and gas tight churney plug.

BODY		DIM. IN INCHES [M	IM]		APPROX. WT. LB		DOV	LIST PRICE
ТҮРЕ	MODEL NUMBER	А	В	С	[KG]	STRAINER TYPE	BOX QTY.	EACH
PVC	C01-PV2	2" [51 mm] x 3" [76 mm] Solvent Weld	5-3/16 [132]	3 [76]	4 lb [2 kg]	Nickel Bronze Round	1	92.00
	C01-PV2-R6	2" [51 mm] x 3" [76 mm] Solvent Weld	6 [152]	3 [76]	5 lb [2 kg]	Nickel Bronze Round	1	115.50
	CO1-PV2-SS	2" [51 mm] x 3" [76 mm] Solvent Weld	5-3/16 [132]	3 [76]	4 lb [2 kg]	Stainless Steel Round	1	92.0
	CO1-PV2-R6-SS	2" [51 mm] x 3" [76 mm] Solvent Weld	6 [152]	3 [76]	5 lb [2 kg]	Stainless Steel Round	1	115.5
	CO1-PV3	3" [76 mm] x 4" [102 mm] Solvent Weld	5-3/16 [132]	3-3/4 [95]	4 lb [2 kg]	Nickel Bronze Round	1	92.0
	C01-PV3-R6	3" [76 mm] x 4" [102 mm] Solvent Weld	6 [152]	3-3/4 [95]	5 lb [2 kg]	Nickel Bronze Round	1	115.5
	CO1-PV3-SS	3" [76 mm] x 4" [102 mm] Solvent Weld	5-3/16 [132]	3-3/4 [95]	4 lb [2 kg]	Stainless Steel Round	1	92.0
	CO1-PV3-R6-SS	3" [76 mm] x 4" [102 mm] Solvent Weld	6 [152]	3-3/4 [95]	5 lb [2 kg]	Stainless Steel Round	1	115.5
	CO1-PV4	4" [102 mm] Solvent Weld	5-3/16 [132]	4 [102]	4 lb [2 kg]	Nickel Bronze Round	1	92.0
	C01-PV4-R6	4" [102 mm] Solvent Weld	6 [152]	4 [102]	5 lb [2 kg]	Nickel Bronze Round	1	115.5
	CO1-PV4-SS	4" [102 mm] Solvent Weld	5-3/16 [132]	4 [102]	4 lb [2 kg]	Stainless Steel Round	1	92.0
	CO1-PV4-R6-SS	4" [102 mm] Solvent Weld	6 [152]	4 [102]	5 lb [2 kg]	Stainless Steel Round	1	115.5
ABS	CO1-AB2	2" [51 mm] x 3" [76 mm] Solvent Weld	5-3/16 [132]	3 [76]	4 lb [2 kg]	Nickel Bronze Round	1	92.0
	CO1-AB2-R6	2" [51 mm] x 3" [76 mm] Solvent Weld	6 [152]	3 [76]	5 lb [2 kg]	Nickel Bronze Round	1	115.5
	CO1-AB2-SS	2" [51 mm] x 3" [76 mm] Solvent Weld	5-3/16 [132]	3 [76]	4 lb [2 kg]	Stainless Steel Round	1	92.0
	CO1-AB2-R6-SS	2" [51 mm] x 3" [76 mm] Solvent Weld	6 [152]	3 [76]	5 lb [2 kg]	Stainless Steel Round	1	115.5
	CO1-AB3	3" [76 mm] x 4" [102 mm] Solvent Weld	5-3/16 [132]	3-3/4 [95]	4 lb [2 kg]	Nickel Bronze Round	1	92.0
	CO1-AB3-R6	3" [76 mm] x 4" [102 mm] Solvent Weld	6 [152]	3-3/4 [95]	5 lb [2 kg]	Nickel Bronze Round	1	115.5
	CO1-AB3-SS	3" [76 mm] x 4" [102 mm] Solvent Weld	5-3/16 [132]			Stainless Steel Round	1	92.0
	CO1-AB3-R6-SS	3" [76 mm] x 4" [102 mm] Solvent Weld	6 [152]	3-3/4 [95]	5 lb [2 kg]	Stainless Steel Round	1	115.5
	CO1-AB4	4" [102 mm] Solvent Weld	5-3/16 [132]	4 [102]	4 lb [2 kg]	Nickel Bronze Round	1	92.0
	COT-AB4-R6	4" [102 mm] Solvent Weld	6 [152]	4 [102]	5 lb [2 kg]	Nickel Bronze Round	1	115.5
	COT-AB4-KO	4" [102 mm] Solvent Weld	5-3/16 [132]	4 [102]	4 lb [2 kg]	Stainless Steel Round	1	92.0
	COT-AB4-R6-SS	4" [102 mm] Solvent Weld	6 [152]	4 [102]	5 lb [2 kg]	Stainless Steel Round	1	115.5
	C01-P02	2" [51 mm]	5-3/16 [132]	4 [102]	7 lb [3 kg]	Nickel Bronze Round	1	103.5
	C01-P02-R6	2" [51 mm]	6 [152]	4 [102]	8 lb [4 kg]	Nickel Bronze Round	1	127.5
	C01-P02-SS	2" [51 mm]	5-3/16 [132]	4 [102]	7 lb [3 kg]	Stainless Steel Round	1	103.5
	C01-P02-SS	2" [51 mm]	6 [152]	4 [102]	8 lb [4 kg]	Stainless Steel Round	1	127.5
	C01-P02-R0-33	3" [76 mm]	5-3/16 [132]	4 [102]	8 lb [4 kg]	Nickel Bronze Round	1	103.5
			6 [152]			Nickel Bronze Round	1	127.5
	C01-P03-R6	3" [76 mm]		4 [102]	9 lb [4 kg]	Stainless Steel Round	1	
	C01-P03-SS	3" [76 mm]	5-3/16 [132]	4 [102]	,		1	103.5
	C01-P03-R6-SS	3" [76 mm]	6 [152]	4 [102]	9 lb [4 kg]	Stainless Steel Round Nickel Bronze Round	1	127.5
	C01-P04	4" [102 mm]	5-3/16 [132]		7 lb [3 kg] 8 lb [4 kg]		1	103.5
	C01-P04-R6	4" [102 mm]	6 [152]	4 [102]	,	Nickel Bronze Round	1	127.5
	C01-P04-SS	4" [102 mm]	5-3/16 [132]	4 [102]	7 lb [3 kg]	Stainless Steel Round	_	103.5
	C01-P04-R6-SS	4" [102 mm]	6 [152]	4 [102]	8 lb [4 kg]	Stainless Steel Round	1	127.5
	CO1-NH2	2" [51 mm]	5-3/16 [132]	4 [102]	7 lb [3 kg]	Nickel Bronze Round	1	103.5
	CO1-NH2-R6	2" [51 mm]	6 [152]	4 [102]	8 lb [4 kg]	Nickel Bronze Round	1	127.5
	CO1-NH2-SS	2" [51 mm]	5-3/16 [132]	4 [102]	7 lb [3 kg]	Stainless Steel Round	1	103.5
	CO1-NH2-R6-SS	2" [51 mm]	6 [152]	4 [102]	8 lb [4 kg]	Stainless Steel Round	1	127.5
	CO1-NH3	3" [76 mm]	5-3/16 [132]	4 [102]	8 lb [4 kg]	Nickel Bronze Round	1	103.5
	CO1-NH3-R6	3" [76 mm]	6 [152]	4 [102]	9 lb [4 kg]	Nickel Bronze Round	1	127.5
	CO1-NH3-SS	3" [76 mm]	5-3/16 [132]	4 [102]	8 lb [4 kg]	Stainless Steel Round	1	103.5
	CO1-NH3-R6-SS	3" [76 mm]	6 [152]	4 [102]	9 lb [4 kg]	Stainless Steel Round	1	127.5
	CO1-NH3-DI	3″ [76 mm]	5-3/16 [132]	4 [102]	8 lb [4 kg]	Ductile Iron Round	1	114.0
	CO1-NH4	4" [102 mm]	5-3/16 [132]	4 [102]	7 lb [3 kg]	Nickel Bronze Round	1	103.5
	CO1-NH4-R6	4" [102 mm]	6 [152]	4 [102]	8 lb [4 kg]	Nickel Bronze Round	1	127.5
	CO1-NH4-SS	4" [102 mm]	5-3/16 [132]	4 [102]	7 lb [3 kg]	Stainless Steel Round	1	103.5
	CO1-NH4-R6-SS	4" [102 mm]	6 [152]	4 [102]	8 lb [4 kg]	Stainless Steel Round	1	127.5



SUFFIX	DESCRIPTION	ADD
-VP	Vandal Proof	5.50

MISCELLANEOUS

BASINS & SINKS

EZ1[™]

FLOOR DRAINS

CLEANOUTS

ROOF DRAINS

HYDRANTS

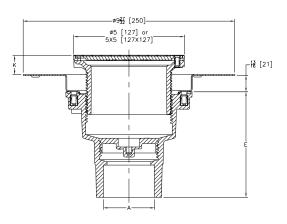
CO2 5" TOP ASSEMBLY ADJUSTABLE FLOOR CLEANOUT WITH DECK PLATE



Patent Pending

- Zurn CO2 Floor Cleanout PVC or ABS solvent weld body with gas and watertight cleanout plug, stainless steel deckplate, and top assembly.
- CO2 cleanout series is available with a square or round light duty cover in nickel bronze or stainless steel.
- Cleanout is designed in accordance with ASME A112.36.2M.

		DIM. IN INCHES [MM]						
					<u>K</u>			LIST PRICE
BODY TYPE	MODEL NUMBER	A	E	MIN	MAX	WT. LB [KG]	STRAINER TYPE	EACH
PVC	CO2-PV2	2-3 [51-76]	4-15/16 [125]	0	1-7/16 [37]	5 [2]	Round Nickel Bronze	58.00
	CO2-PV3	3-4 [76-102]	3-25/32 [96]	0	1-7/16 [37]	5 [2]	Round Nickel Bronze	58.00
	CO2-PV2-ST	2-3 [51-76]	4-15/16 [125]	7/16 [11]	1-11/16 [43]	6 [3]	Square Nickel Bronze	88.50
	CO2-PV3-ST	3-4 [76-102]	3-25/32 [96]	7/16 [11]	1-11/16 [43]	6 [3]	Square Nickel Bronze	88.50
	CO2-PV2-SS	2-3 [51-76]	4-15/16 [125]	0	1-7/16 [37]	5 [2]	Round Stainless Steel	58.00
	CO2-PV3-SS	3-4 [76-102]	3-25/32 [96]	0	1-7/16 [37]	5 [2]	Round Stainless Steel	58.00
	CO2-PV2-ST-SS	2-3 [51-76]	4-15/16 [125]	7/16 [11]	1-11/16 [43]	6 [3]	Square Stainless Steel	88.50
	CO2-PV3-ST-SS	3-4 [76-102]	3-25/32 [96]	7/16 [11]	1-11/16 [43]	6 [3]	Square Stainless Steel	88.50
ABS	CO2-AB2	2-3 [51-76]	4-15/16 [125]	0	1-7/16 [37]	5 [2]	Round Nickel Bronze	58.00
	CO2-AB3	3-4 [76-102]	3-25/32 [96]	0	1-7/16 [37]	5 [2]	Round Nickel Bronze	58.00
	CO2-AB2-ST	2-3 [51-76]	4-15/16 [125]	7/16 [11]	1-11/16 [43]	6 [3]	Square Nickel Bronze	88.50
	CO2-AB3-ST	3-4 [76-102]	3-25/32 [96]	7/16 [11]	1-11/16 [43]	6 [3]	Square Nickel Bronze	88.50
	CO2-AB2-SS	2-3 [51-76]	4-15/16 [125]	0	1-7/16 [37]	5 [2]	Round Stainless Steel	58.00
	CO2-AB3-SS	3-4 [76-102]	3-25/32 [96]	0	1-7/16 [37]	5 [2]	Round Stainless Steel	58.00
	CO2-AB2-ST-SS	2-3 [51-76]	4-15/16 [125]	7/16 [11]	1-11/16 [43]	6 [3]	Square Stainless Steel	88.50
	CO2-AB3-ST-SS	3-4 [76-102]	3-25/32 [96]	7/16 [11]	1-11/16 [43]	6 [3]	Square Stainless Steel	88.50



SUFFIX	DESCRIPTION	ADD
-CC	Stainless Steel Clamp Collar	15.00
-FI	Floor Insert (For Round Top Assembly Only)	20.00

For additional product information, please visit www.zurn.com

EZ1™

FLOOR DRAINS

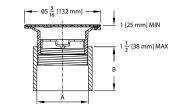
CLEANOUTS

CO2450 ADJUSTABLE FLOOR CLEANOUT



- Recommended for foot traffic and medium-duty applications.
- Cleanout is furnished with a PVC or ABS body with an adjustable nickel top assembly and an ABS tapered thread plug.

		DIM. IN IN	CHES [MM]	APPROX. WT. LB		
BODY TYPE	MODEL NUMBER	Α	В	[KG]	BOX QTY.	LIST PRICE EACH
PVC	CO2450-PV2	2" [51 mm]	1-7/8" [48 mm]	4 lb [2 kg]	8	73.50
	CO2450-PV3	3″ [76 mm]	3-5/16" [84 mm]	4 lb [2 kg]	8	73.50
	C02450-PV4	4" [102 mm]	3-5/16" [84 mm]	4 lb [2 kg]	8	73.50
ABS	CO2450-AB2	2" [51 mm]	1-7/8" [48 mm]	4 lb [2 kg]	8	73.50
	CO2450-AB3	3" [76 mm]	3-5/16" [84 mm]	4 lb [2 kg]	8	73.50
	C02450-AB4	4" [102 mm]	3-5/16" [84 mm]	4 lb [2 kg]	8	73.50



SUFFIX	DESCRIPTION	ADD
-CM	Carpet Marker	13.00
-VP	Vandal Proof	4.50

FLOOR DRAINS

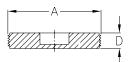
EZ1[™]

CO2490 CLEANOUT PLUG - ABS OR PVC



Countersunk
 cleanout plug.

		DIM. IN INCHES [– APPROX. WT. LB			
BODY TYPE	MODEL NUMBER	A	D	[KG]	BOX QTY.	LIST PRICE EACH
ABS	CO2490-A15	1-1/2" [38 mm] IP ABS Plug	9/16" [14 mm]	1 lb [1/2 kg]	25	3.00
	CO2490-AB2	2" [51 mm] IP ABS Plug	1/2" [13 mm]	1 lb [1/2 kg]	25	3.50
	CO2490-A25	2-1/2" [63 mm] IP ABS Plug	1/2" [13 mm]	1 lb [1/2 kg]	25	3.50
	CO2490-AB3	3" [76 mm] IP ABS Plug	3/4" [19 mm]	1 lb [1/2 kg]	25	4.00
	CO2490-A35	3-1/2" [89 mm] IP ABS Plug	3/4" [19 mm]	1 lb [1/2 kg]	25	4.50
	CO2490-AB4	4" [102 mm] IP ABS Plug	3/4" [19 mm]	1 lb [1/2 kg]	25	5.50
PVC	CO2490-P15	1-1/2" [38 mm] IP PVC Plug	9/16" [14 mm]	1 lb [1/2 kg]	25	3.00
	CO2490-PV2	2" [51 mm] IP PVC Plug	1/2" [13 mm]	1 lb [1/2 kg]	25	3.50
	CO2490-P25	2-1/2" [63 mm] IP PVC Plug	1/2" [13 mm]	1 lb [1/2 kg]	25	3.50
	CO2490-PV3	3" [76 mm] IP PVC Plug	3/4" [19 mm]	1 lb [1/2 kg]	25	4.00
	CO2490-P35	3-1/2" [89 mm] IP PVC Plug	3/4" [19 mm]	1 lb [1/2 kg]	25	4.50
	CO2490-PV4	4" [102 mm] IP PVC Plug	3/4" [19 mm]	1 lb [1/2 kg]	25	5.50



CO2521 FINISHED AREA FLOOR ACCESS HOUSING



EZ1™

FLOOR DRAINS

CLEANOUTS

ROOF DRAINS

HYDRANTS

DIM. IN INCHES [MM] LIST PRICE EACH MODEL NUMBER APPROX. WT. LB [KG] BOX QTY. В CO2521-3 3" [76 mm] 6-1/8" [156 mm] 3 lb [2 kg] 1 65.50 4" [102 mm] 7-1/4" [184 mm] 4 lb [2 kg] 1 83.50 CO2521-4

- Recommended for foot traffic and light cart applications.
 - Cast iron body and nickel scoriated top come complete with adjusting screws.

••••••••••••••••••••••••••••••••••••••
1 3 3 [86 mm]
A

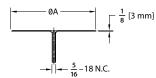
SUFFIX	DESCRIPTION	ADD
-VP	Vandal Proof	4.50

CO2530 ROUND ACCESS COVER



 Round stainless steel access cover comes complete with securing screw.

	DIM	. IN INCHES [MM]			
MODEL NUMBER	A COVER DIAMETER	NOM. PIPE SIZE	APPROX. WT. LB [KG]	BOX QTY.	LIST PRICE EACH
CO2530-SS5	5″ [127 mm]	2" [51 mm] - 3-1/2" [89 mm]	1 lb [1/2 kg]	25	9.00
C02530-SS7	7″ [178 mm]	4" [102 mm] - 6-1/2" [165 mm]	2 lb [1 kg]	25	16.00



SUFFIX	DESCRIPTION	ADD
-VP	Vandal Proof	7.00

BASINS & SINKS

ROOF DRAINS

RD2120 MAIN AREA ROOF DRAIN – PVC OR ABS	44
RD2130 CAST IRON, COMBINATION ROOF DRAIN AND OVERFLOW	44
RD2150 REPLACEMENT ROOF DRAIN	45
RD2190 UNIVERSAL MEMBRANE CLAMP KIT	45

RD2120 MAIN AREA ROOF DRAIN - PVC OR ABS



- Constructed of a heavy walled ABS or PVC, furnished with galvanized steel threaded inserts to accept securing bolts.
- Dura-Coated cast iron clamp device with integral gravel guard.
- Heavy-duty, high-impact, polyethylene dome strainer.

		DIM. IN	1. IN INCHES [MM] APPROX. WT. LB			
BODY TYPE	MODEL NUMBER	A	В	[KG]	BOX QTY.	LIST PRICE EACH
PVC	RD2120-PV2	2" [51 mm]	2-31/32" [76 mm]	15 lb [7 kg]	1	93.00
	RD2120-PV3	3" [78 mm]	3-11/16" [94 mm]	15 lb [7 kg]	1	93.00
	RD2120-PV4	4" [102 mm]	3-13/16" [97 mm]	15 lb [7 kg]	1	93.00
ABS	RD2120-AB2	2" [51 mm]	2-31/32" [76 mm]	15 lb [7 kg]	1	93.00
	RD2120-AB3	3" [78 mm]	3-11/16" [94 mm]	15 lb [7 kg]	1	93.00
	RD2120-AB4	4" [102 mm]	3-13/16" [97 mm]	15 lb [7 kg]	1	93.00

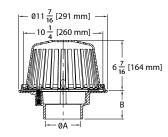
DIM. IN INCHES [MM]

A

2" [51 mm]

3" [78 mm]

4" [102 mm]



SUFFIX	DESCRIPTION	ADD
-AI	Aluminum Dome Strainer	31.50
-C	Underdeck Clamp	28.50
-CI	Cast Iron Dome Strainer Vandal Proof	54.50
-Е	Extension Flange	30.50
-R	Roof Sump Receiver	32.50
-VP	Vandal-Proof Screws for Dome	4.50

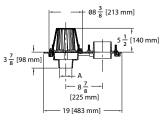
RD2130 CAST IRON, COMBINATION ROOF DRAIN AND OVERFLOW

CONNECTION TYPE

No-Hub



- · Constructed of a Dura-Coated cast iron body.
- Dura-Coated cast iron clamp device with integral gravel guard.
- · Cast iron dome strainer comes standard.
- Overflow dome comes • standard.



MODEL NUMBER

RD2130-NH2

RD2130-NH3

RD2130-NH4

SUFFIX	DESCRIPTION	ADD
-C	Underdeck Clamp	67.50
-VP	Vandal-Proof Screws for Dome	4.50

BOX QTY.

1

1

1

APPROX. WT. LB [KG]

20 lb [10 kg]

20 lb [10 kg]

20 lb [10 kg]

LIST PRICE EACH

101.50

101.50

101.50

BASINS & SINKS

FLOOR DRAINS

EZ1™

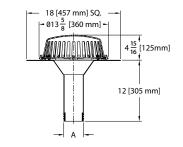
HYDRANTS

RD2150 REPLACEMENT ROOF DRAIN



- Constructed of 16-gage, type 304 stainless steel.
- Dura-Coated, cast iron clamp device with integral gravel guard.
- Heavy-duty, Dura-Coated, cast iron dome strainer.
- Flat drain body available upon request.

	DIM. IN INCHES [MM]			
MODEL NUMBER	Α	APPROX. WT. LB [KG]	BOX QTY.	LIST PRICE EACH
RD2150-SS3	3" [78 mm]	25 lb [12 kg]	1	277.00
RD2150-SS4	4" [102 mm]	25 lb [12 kg]	1	288.00
RD2150-SS5	5″ [127 mm]	25 lb [12 kg]	1	337.50
RD2150-SS6	6" [150 mm]	25 lb [12 kg]	1	337.50



SUFFIX	DESCRIPTION	ADD
-AL	6" [152] High Aluminum Dome Strainer	66.00
-E	2" [51] Extension Flange	132.50
-FS	Flat Sump Roof Drain Body (Contact Customer Care)	POA
-VP	Vandal-Proof Screws for Dome	4.50

FLOOR DRAINS

EZ1^{IM}

RD2190 UNIVERSAL MEMBRANE CLAMP KIT



- Dura-Coated cast iron clamp device with integral gravel guard.
- Fits bolt center radii of more common roof drain bodies 10"-15" [254mm-381mm] in diameter.
- Complete with mounting hardware and Toughnutz bolts.

MODEL NUMBER	DESCRIPTION	APPRO	X. WT. LB [KG]	BOX QTY.	LIST PRICE EACH
RD2190	Universal Membrane Clamp	6	lb [3 kg]	2	64.50
		SUFFIX	DESCRIPTION		ADD
L°/		-DS	Dura-Coated Cast	Iron Dome Strainer	56.50
		-VP	Vandal-Proof Scre	ws for Dome	26.00
— 01 Æ	$\frac{3}{8} [346 \text{ mm}] - \frac{9}{16} [14 \text{ mm}]$				

For additional product information, please visit www.zurn.com

	NOTES
EZ1 ^{IM}	
FLOOR DRAINS	
CLEANOUTS	
ROOF DRAINS	
HYDRANTS	
INTERCEPTORS	
BASINS & SINKS	
MISCELLANEOUS	

CODO122 HYDRANTS

Z1320-CXL LEAD-FREE ECOLOTROL WALL HYDRANT	48
Z1320-CXL-BFP LEAD-FREE ECOLOTROL WALL HYDRANT	48
Z1321-CXL LEAD-FREE ECOLOTROL WALL HYDRANT	49
Z1330-C MODERATE CLIMATE ECOLOTROL WALL HYDRANT	49
Z1330-C-BFP MODERATE CLIMATE ECOLOTROL WALL HYDRANT	50
Z1333-C MODERATE CLIMATE ECOLOTROL WALL HYDRANT	50
Z1341XL LEAD-FREE WALL FAUCET	51
Z1341 WALL FAUCET BOX	51
Z1343 LAWN FAUCET	52
Z1344 WALL FAUCET	52
Z1345 WALL FAUCET	53
Z1346 WALL FAUCET	54
Z1348-BFP WALL FAUCET	55
Z1349 NARROW WALL HYDRANT	55
Z1361 ENCASED GROUND HYDRANT	56

Z1391 POST HYDRANT	56
Z1396XL LEAD-FREE YARD HYDRANT	57
Z1399XL-BFP LEAD-FREE BACKFLOW PREVENTER	57
Z1399-HG HYDRANT GUARD	57
Z1399-HGS HYDRANT GUARD STEM	57
Z1399XL-VB VACUUM BREAKER	58
Z1320-CXL/Z1320-CXL-BFP/Z1321-CXL - REPAIR KIT	58
Z1330-C/Z1330-C-BFP/Z1333-C - REPAIR KIT	58
Z1341XL/Z1343 REPAIR KIT	59
Z1345 REPAIR KIT	59
Z1348 REPAIR KIT	59
Z1350 REPAIR KIT	60
Z1361 REPAIR KIT	60
Z1396XL REPAIR KIT	60

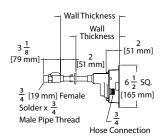
Z1320-CXL LEAD-FREE ECOLOTROL WALL HYDRANT



XL LEAD FREE

- Encased, self-draining, non-freeze, anti-siphon wall hydrant with vandalresistant integral vacuum breaker, and chromeplated rough bronze box.
- Ideal for commercial applications such as office buildings, apartment complexes, malls and shopping centers, schools, churches, and industrial buildings.
- Standard inlet connection combination 3/4" female solder x 3/4" male pipe thread.

MODEL NUMBER	WALL THICKNESS IN INCHES [MM]	APPROX. WT. LB [KG]	LIST PRICE EACH
Z1320-CXL-6	6″ [152 mm]	5 lb [2 kg]	375.00
Z1320-CXL-8	8" [203 mm]	5 lb [2 kg]	375.00
Z1320-CXL-10	10" [254 mm]	5 lb [2 kg]	375.00
Z1320-CXL-12	12" [305 mm]	6 lb [3 kg]	419.50
Z1320-CXL-14	14" [356 mm]	6 lb [3 kg]	419.50
Z1320-CXL-16	16" [406 mm]	6 lb [3 kg]	419.50
Z1320-CXL-18	18" [457 mm]	8 lb [4 kg]	433.00
Z1320-CXL-20	20" [508 mm]	8 lb [4 kg]	433.00
Z1320-CXL-22	22" [559 mm]	8 lb [4 kg]	433.00
Z1320-CXL-24	24" [610 mm]	8 lb [4 kg]	433.00



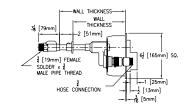
SUFFIX	DESCRIPTION	ADD
-CL	Cylinder Lock	42.50
-NB	Polished Nickel Bronze Box	72.50
-PB	Polished Bronze Box and Faceplate	72.50
-RA4	24" [610] Wall Rod Assembly with Repair Kit (-RK)	605.00
-RK	Hydrant Repair Kit (HYD-RK-Z1321-CXL)	60.50
-SS	Stainless Steel Box	N/C
-WC	Wall Clamp	N/C
-34EL	3/4" 90° Solder Inlet Elbow	24.50
-34FIP	3/4" IP Straight Female Inlet Adapter	24.50

Z1320-CXL-BFP LEAD-FREE ECOLOTROL WALL HYDRANT



- Encased, self-draining, non-freeze, anti-siphon wall hydrant complete with hose connection backflow preventer, integral vacuum breaker, and chrome-plated rough cast bronze box.
- Ideal for commercial applications such as office buildings, apartment complexes, malls and shopping centers, schools, churches, and industrial buildings.

MODEL NUMBER	WALL THICKNESS IN INCHES [MM]	APPROX. WT. LB [KG]	LIST PRICE EACH
Z1320-CXL-06-BFP	6" [152 mm]	5 lb [2 kg]	394.00
Z1320-CXL-08-BFP	8″ [203 mm]	5 lb [2 kg]	394.00
Z1320-CXL-10-BFP	10" [254 mm]	5 lb [2 kg]	440.50
Z1320-CXL-12-BFP	12" [305 mm]	6 lb [3 kg]	440.50
Z1320-CXL-14-BFP	14" [356 mm]	6 lb [3 kg]	440.50
Z1320-CXL-16-BFP	16" [406 mm]	6 lb [3 kg]	440.50
Z1320-CXL-18-BFP	18" [457 mm]	8 lb [4 kg]	453.00
Z1320-CXL-20-BFP	20" [508 mm]	8 lb [4 kg]	453.00
Z1320-CXL-22-BFP	22" [559 mm]	8 lb [4 kg]	453.00
Z1320-CXL-24-BFP	24" [610 mm]	8 lb [4 kg]	453.00



SUFFIX	DESCRIPTION	ADD
-CL	Cylinder Lock	42.50
-RA4	24" [610] Wall Rod Assembly with Repair Kit (-RK)	605.00
-RK	Hydrant Repair Kit (HYD-RK-Z1321-CXL)	60.50
-WC	Wall Clamp	N/C
-34EL	3/4" 90° Solder Inlet Elbow	24.50
-34FIP	3/4" IP Straight Female Inlet Adapter	24.50

FLOOR DRAINS

EZ1

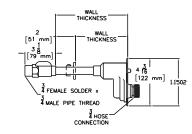
BASINS & SINKS

Z1321-CXL LEAD-FREE ECOLOTROL WALL HYDRANT



- Self-draining, non-freeze wall hydrant with vandalresistant integral vacuum breaker.
- Ideal for commercial applications such as office buildings, apartment complexes, malls and shopping centers, schools, churches, and industrial buildings.
- Standard inlet connection combination 3/4" female solder x 3/4" male pipe thread.

MODEL NUMBER	WALL THICKNESS IN INCHES [MM]	APPROX. WT. LB [KG]	LIST PRICE EACH
Z1321-CXL-4	4" [102 mm]	3 lb [1 kg]	204.00
Z1321-CXL-6	6" [152 mm]	3 lb [1 kg]	204.00
Z1321-CXL-8	8" [203 mm]	3 lb [1 kg]	204.00
Z1321-CXL-10	10" [254 mm]	4 lb [2 kg]	216.00
Z1321-CXL-12	12" [305 mm]	4 lb [2 kg]	216.00
Z1321-CXL-14	14" [356 mm]	4 lb [2 kg]	216.00
Z1321-CXL-16	16" [406 mm]	4 lb [2 kg]	216.00
Z1321-CXL-18	18" [457 mm]	5 lb [2 kg]	230.50
Z1321-CXL-20	20" [508 mm]	5 lb [2 kg]	230.50
Z1321-CXL-22	22" [559 mm]	6 lb [3 kg]	230.50
Z1321-CXL-24	24" [610 mm]	6 lb [3 kg]	230.50



6¹/₇ [165] ·

WALL THICKNESS IN INCHES [MM]

6" [152 mm]

- 13 [45]

5³/₄ [146] SQ.

SUFFIX	DESCRIPTION	ADD
-AN	Angled Nozzle Hose Connection	N/C
-PB	Polished Bronze Box and Faceplate	46.00
-RK	Hydrant Repair Kit (HYD-RK-Z1321-CXL)	60.50
-WC	Wall Clamp	N/C
-34EL	3/4" 90° Solder Inlet Elbow	27.50
-34FIP	3/4" IP Straight Female Inlet Adapter	27.50

Z1330-C MODERATE CLIMATE ECOLOTROL WALL HYDRANT

MODEL NUMBER

Z1330-C





- Self-draining wall hydrant, vandal-resistant integral vacuum breaker, and chrome-plated rough bronze box.
- Designed for commercial applications in moderate climate areas.
- Ideal for office buildings, apartment complexes, malls and shopping centers, schools, churches, and industrial buildings.
- Stainless steel face plate
- Standard inlet connection combination 3/4" female solder x 3/4" male pipe thread.

EZ1"

FLOOR DRAINS

CLEANOUTS

ROOF DRAINS

HYDRANTS

INTERCEPTORS

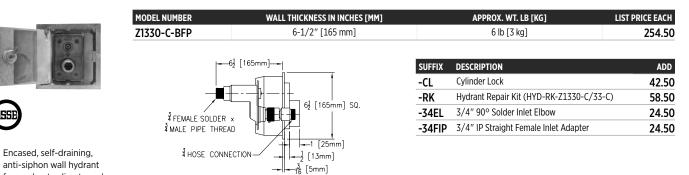
SUFFIX	DESCRIPTION	ADD
-CL	Cylinder Lock	42.50
-NB	Polished Nickel Bronze Box	66.00
-PB	Polished Bronze Box and Faceplate	66.00
-RK	Hydrant Repair Kit (HYD-RK-Z1330-C/33-C)	58.50
-SS	Stainless Steel Box	N/C
-34EL	3/4" 90° Solder Inlet Elbow	24.50
-34FIP	3/4" IP Straight Female Inlet Adapter	24.50

APPROX. WT. LB [KG]

6 lb [3 kg]



CLEANOUTS



Z1330-C-BFP MODERATE CLIMATE ECOLOTROL WALL HYDRANT

Z1333-C MODERATE CLIMATE ECOLOTROL WALL HYDRANT



• Encased, self-draining,

vacuum breaker.

thread.

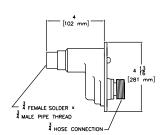
Ideal for office buildings, apartment complexes, malls and shopping centers, schools, churches, and industrial buildings. Standard inlet connection combination 3/4" female solder x 3/4" male pipe

.

for moderate climate and interior wall installation. Complete with hose connection backflow preventer and integral

- · Self-draining wall hydrant with vandal-resistant integral vacuum breaker.
- Designed for commercial applications in moderate climate areas.
- Ideal for office buildings, • apartment complexes, malls and shopping centers, schools, churches, and industrial buildings.
- · Stainless steel face plate
- Standard inlet connection • combination 3/4" female solder x 3/4" male pipe thread.

MODEL NUMBER	WALL THICKNESS IN INCHES [MM]	APPROX. WT. LB [KG]	LIST PRICE EACH
Z1333-C	4" [102 mm]	3 lb [1 kg]	105.50



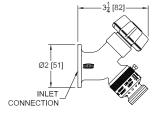
SUFFIX	DESCRIPTION	ADD
-PB	Polished Bronze Faceplate	66.00
-RK	Hydrant Repair Kit (HYR-RK-Z1330-C/33-C)	58.50
-34EL	3/4" 90° Solder Inlet Elbow	24.50
-34FIP	3/4" IP Straight Female Inlet Adapter	24.50

Z1341XL LEAD-FREE WALL FAUCET



- This rough-bronze wall faucet is designed for moderate climate areas.
- Ideal for residential and commercial drainage applications.
- Provided with ASSE 1011 external vacuumbreaker and loose key.

MODEL NUMBER	INLET DESCRIPTION INCHES [MM]	APPROX. WT. LB [KG]	BOX QTY.	LIST PRICE EACH
Z1341XL-C12	1/2" Solder x 3/4" Solder	2 lb [1 kg]	24	51.00
Z1341XL-C12-PX	1/2" [13 mm] PEX	2 lb [1 kg]	24	51.00
Z1341XL-CP12	1/2" Solder x 1/2" MPT	2 lb [1 kg]	24	51.00
Z1341XL-P12	1/2" FPT	2 lb [1 kg]	24	51.00
Z1341XL-P34	3/4" FPT	2 lb [1 kg]	24	51.00



SUFFIX	DESCRIPTION	ADD
-PB	Polished Bronze Finish	22.50
-PC	Polished Chrome Finish	22.50
-RC	Rough Chrome Finish	10.50
-RK	Faucet Repair Kit (HYD-RK-Z1341XL)	21.00

EZ1[™]

Z1341 WALL FAUCET BOX



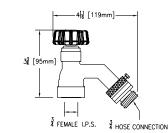
 Chrome-plated rough cast bronze box and hinged cover with loose key included

PART NUMBER	DIM. IN INCHES [MM]	APPROX.	WT. LB [KG]	BOX QTY.	LIST PRICE EACH
Z1341-BOX	8-7/8" [225 mm] x 3-5/8" [92 mm]	8 lb	[4 kg]	1	243.00
-5	[co.]	SUFFIX	DESCRIPTION		ADD
ر ا 	[92mm] - -	-CL	Cylinder Lock		42.50

Z1343 LAWN FAUCET

FLOOR DRAINS





SUFFIX	DESCRIPTION	ADD
-PB	Polished Bronze Finish	20.00
-PC	Polished Chrome Finish	20.00
-RC	Rough Chrome Finish	10.00
-RK	Faucet Repair Kit (HYD-RK-Z1341XL)	20.00

58.50

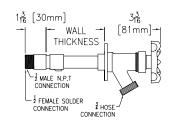
- This rough-bronze lawn faucet is designed for moderate climate areas.
- · Ideal for use in lawn, garden, and other residential and commercial drainage applications.
- Provided with ASSE 1011 external vacuumbreaker and loose key.
- Standard inlet connection • 3/4" [19mm] female pipe thread.
- Vacuum breaker approved • under: IAPMO, cUPC, and ASSE 1011 listed.

Z1344 WALL FAUCET



- Recommended for • commercial drainage and residential installations. Ideal for gas stations, •
- convenience stores, strip malls, churches, and other commercial drainage applications.
- · Standard inlet connection combination 1/2" female solder x 1/2" male IP. • -PX inlet configuration is
- 1/2" PEX tube fitting. -CP3 inlet configuration combination is 3/4" male pipe thread x 3/4" female sweat.

MODEL NUMBER	WALL THICKNESS IN INCHES [MM]	APPROX. WT. LB [KG]	LIST PRICE EACH
Z1344-04	4" [102 mm]	3 lb [1 kg]	38.00
Z1344-06	6" [152 mm]	3 lb [1 kg]	40.00
Z1344-08	8" [203 mm]	3 lb [1 kg]	42.50
Z1344-10	10" [254 mm]	4 lb [1 kg]	44.50
Z1344-12	12" [305 mm]	4 lb [1 kg]	47.00
Z1344-04-PX	4" [102 mm]	3 lb [1 kg]	38.00
Z1344-06-PX	6" [152 mm]	3 lb [1 kg]	40.00
Z1344-08-PX	8" [203 mm]	3 lb [1 kg]	42.50
Z1344-10-PX	10" [254 mm]	4 lb [1 kg]	44.50
Z1344-12-PX	12" [305 mm]	4 lb [1 kg]	47.00
Z1344-04-CP3	4" [102 mm]	3 lb [1 kg]	39.50
Z1344-06-CP3	6″ [152 mm]	3 lb [1 kg]	42.00
Z1344-08-CP3	8" [203 mm]	3 lb [1 kg]	44.00
Z1344-10-CP3	10" [254 mm]	4 lb [1 kg]	46.50
Z1344-12-CP3	12" [305 mm]	4 lb [1 kg]	49.00



SUFFIX	DESCRIPTION	ADD
-VB	Vacuum Breaker	21.00

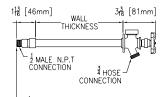
BASINS & SINKS

Z1345 WALL FAUCET



- This commercial drainage/ residential wall faucet with integral vacuum breaker is designed for gas stations, convenience stores, strip malls, churches, and other commercial drainage applications.
- To assure drainage, turn faucet handle to close position and detach hose from spout during freezing weather. If hose is left attached, the frost-proof hydrant cannot drain properly and trapped water may freeze and damage the hydrant.
- Standard inlet connection combination 1/2" female solder x 1/2" male IP.
- -PX inlet configuration is 1/2" PEX tube fitting.
- -CP3 inlet configuration combination is 3/4" male pipe thread x 3/4" female sweat.

MODEL NUMBER	WALL THICKNESS IN INCHES [MM]	APPROX. WT. LB [KG]	LIST PRICE EACH
Z1345-04	4" [102 mm]	3 lb [1 kg]	38.00
Z1345-06	6" [152 mm]	3 lb [1 kg]	40.00
Z1345-08	8" [203 mm]	3 lb [1 kg]	42.50
Z1345-10	10" [254 mm]	4 lb [2 kg]	44.50
Z1345-12	12" [305 mm]	4 lb [2 kg]	46.50
Z1345-14	14" [356 mm]	4 lb [2 kg]	51.50
Z1345-04-PX	4" [102 mm]	3 lb [1 kg]	38.00
Z1345-06-PX	6" [152 mm]	3 lb [1 kg]	40.00
Z1345-08-PX	8" [203 mm]	3 lb [1 kg]	42.50
Z1345-10-PX	10" [254 mm]	4 lb [2 kg]	44.50
Z1345-12-PX	12" [305 mm]	4 lb [2 kg]	46.50
Z1345-14-PX	14" [356 mm]	4 lb [2 kg]	51.50
Z1345-04-CP3	4" [102 mm]	3 lb [1 kg]	41.00
Z1345-06-CP3	6" [152 mm]	3 lb [1 kg]	42.00
Z1345-08-CP3	8" [203 mm]	3 lb [1 kg]	44.00
Z1345-10-CP3	10" [254 mm]	4 lb [2 kg]	46.00
Z1345-12-CP3	12" [305 mm]	4 lb [2 kg]	48.00
Z1345-14-CP3	14" [356 mm]	4 lb [2 kg]	53.00



¹ FEMALE SOLDER CONNECT	CTION
------------------------------------	-------

DESCRIPTION	ADD
Hydrant Guard	63.00
Hydrant Guard Stem	63.00
Faucet Repair Kit (HYD-RK-Z1345)	22.00
	Hydrant Guard Hydrant Guard Stem

EZ1^{IM}

FLOOR DRAINS

CLEANOUTS

ROOF DRAINS

Z1346 WALL FAUCET







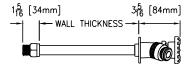
EZ1™

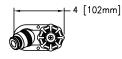
Self-draining wall hydrant with vandal-resistant integral vacuum breaker is designed for

- commercial applications in moderate climate areas.
- Ideal for office buildings, apartment complexes, malls and shopping centers, schools, churches, and industrial buildings.

MODEL NUMBER	WALL THICKNESS IN INCHES [MM]	APPROX. WT. LB [KG]	LIST PRICE EACH
Z1346-04	4" [102 mm]	3 lb [1 kg]	80.50
Z1346-06	6" [152 mm]	3 lb [1 kg]	83.00
Z1346-08	8" [203 mm]	3 lb [1 kg]	85.50
Z1346-10	10" [254 mm]	4 lb [2 kg]	88.00
Z1346-12	12" [305 mm]	4 lb [2 kg]	91.00
Z1346-14	14" [356 mm]	4 lb [2 kg]	93.00
Z1346-16	16" [406 mm]	4 lb [2 kg]	96.00
Z1346-18	18" [457 mm]	5 lb [2 kg]	98.00
Z1346-20	20" [508 mm]	5 lb [2 kg]	100.50
Z1346-22	22" [559 mm]	6 lb [3 kg]	103.00
Z1346-24	24" [610 mm]	7 lb [3 kg]	105.50
Z1346-04-PX	4" [102 mm]	3 lb [1 kg]	80.50
Z1346-06-PX	6" [152 mm]	3 lb [1 kg]	83.00
Z1346-08-PX	8" [203 mm]	3 lb [1 kg]	85.50
Z1346-10-PX	10" [254 mm]	4 lb [2 kg]	88.00
Z1346-12-PX	12" [305 mm]	4 lb [2 kg]	91.00
Z1346-14-PX	14" [356 mm]	4 lb [2 kg]	93.00
Z1346-16-PX	16" [406 mm]	4 lb [2 kg]	96.00
Z1346-18-PX	18" [457 mm]	5 lb [2 kg]	98.00
Z1346-20-PX	20" [508 mm]	5 lb [2 kg]	100.50
Z1346-22-PX	22" [559 mm]	6 lb [3 kg]	103.00
Z1346-24-PX	24" [610 mm]	7 lb [3 kg]	105.50

MODEL NUMBER	WALL THICKNESS IN INCHES [MM]	APPROX. WT. LBS. [KG]	LIST PRICE EACH
Z1346-04-CP3	4" [102 mm]	3 lb [1 kg]	84.50
Z1346-06-CP3	6" [152 mm]	3 lb [1 kg]	87.00
Z1346-08-CP3	8" [203 mm]	3 lb [1 kg]	89.00
Z1346-10-CP3	10" [254 mm]	4 lb [2 kg]	92.00
Z1346-12-CP3	12" [305 mm]	4 lb [2 kg]	98.00
Z1346-14-CP3	14" [356 mm]	4 lb [2 kg]	101.00
Z1346-16-CP3	16" [406 mm]	4 lb [2 kg]	103.00
Z1346-18-CP3	18" [457 mm]	5 lb [2 kg]	105.50
Z1346-20-CP3	20" [508 mm]	5 lb [2 kg]	108.50
Z1346-22-CP3	22" [559 mm]	6 lb [3 kg]	111.00
Z1346-24-CP3	24" [610 mm]	7 lb [3 kg]	113.00





Z1348-BFP WALL FAUCET



- Standard inlet connection combination 1/2" female solder x 1/2" male IP.
- -PX inlet configuration is 1/2" PEX tube fitting.
- -CP3 inlet configuration combination is 3/4" male pipe thread x 3/4" female sweat.
- Backflow preventer approved under: ASSE 1052 listed.

- Light commercial/residential exposed, non-freeze, dual hot and cold wall faucet with an external, automatic draining backflow preventer. It is ideal for applications such as residential homes, apartment complexes, gas stations, convenience stores, strip malls, churches, and other commercial drainage applications.
- To assure drainage, turn faucet handle to close position and detach hose from spout during freezing weather. If hose is left attached, the frost-proof hydrant cannot drain properly and trapped water may freeze and damage the hydrant.

MODEL NUMBER	WALL THICKNESS IN INCHES [MM]	LIST PRICE EACH
Z1348-BFP-04	4" [102 mm]	127.50
Z1348-BFP-06	6" [152 mm]	132.50
Z1348-BFP-08	8" [203 mm]	136.50
Z1348-BFP-10	10" [254 mm]	141.50
Z1348-BFP-12	12" [305 mm]	146.50
Z1348-BFP-14	14" [356 mm]	151.50
Z1348-BFP-16	16" [406 mm]	161.00
Z1348-BFP-18	18" [457 mm]	162.50
Z1348-BFP-20	20" [508 mm]	165.50
Z1348-BFP-22	22" [559 mm]	170.50
Z1348-BFP-24	24" [610 mm]	175.00
Z1348-BFP-04-PX	4" [102 mm]	127.50
Z1348-BFP-06-PX	6" [152 mm]	132.50
Z1348-BFP-08-PX	8" [203 mm]	136.50
Z1348-BFP-10-PX	10" [254 mm]	141.50
Z1348-BFP-12-PX	12" [305 mm]	146.50
Z1348-BFP-14-PX	14" [356 mm]	151.50
Z1348-BFP-16-PX	16" [406 mm]	161.00
Z1348-BFP-18-PX	18" [457 mm]	162.50
Z1348-BFP-20-PX	20" [508 mm]	165.50
Z1348-BFP-22-PX	22" [559 mm]	170.50
Z1348-BFP-24-PX	24" [610 mm]	175.00

MODEL NUMBER	WALL THICKNESS IN INCHES [MM]	LIST PRICE EACH
Z1348-BFP-04-CP3	4" [102 mm]	130.00
Z1348-BFP-06-CP3	6" [152 mm]	135.00
Z1348-BFP-08-CP3	8" [203 mm]	139.50
Z1348-BFP-10-CP3	10" [254 mm]	145.00
Z1348-BFP-12-CP3	12" [305 mm]	149.50
Z1348-BFP-14-CP3	14" [356 mm]	154.00
Z1348-BFP-16-CP3	16" [406 mm]	163.50
Z1348-BFP-18-CP3	18" [457 mm]	165.00
Z1348-BFP-20-CP3	20" [508 mm]	168.50
Z1348-BFP-22-CP3	22" [559 mm]	173.00
Z1348-BFP-24-CP3	24" [610 mm]	177.50

SUFFIX	DESCRIPTION	ADD
-RK	Faucet Repair Kit (HYD-RK-Z1348)	30.00
	9 [229] MINIMUM OVERALL LENGTH	
	5 ⁷ 8 [149]	

Z1349 NARROW WALL HYDRANT



- This bronze, narrow wall hydrant is designed for moderate climate areas.
 - All-bronze body fits within a wall thickness of 4 inches.

A HOSE CONNECTION

- Ideal for commercial applications.
- Standard inlet connection 3/4" female IP.
- Approved under: City of LA listed.

MODEL NUMBER	CONNECTION DESCRIPTION INCHES [MM]	APPROX. V	VT. LB [KG]	BOX QTY.	LIST PRICE EACH
Z1349	3/4" Hose Connection	2 lb [1 kg]	4	178.50
	2 [51 mm]	SUFFIX	DESCRIPTION		ADD
		-RK	Hydrant Repa	air Kit (HYD-RK-Z1350)	54.50
		-VB	Vacuum Brea	iker	25.00

MISCELLANEOUS

FLOOR DRAINS

EZI

INTERCEPTORS

BASINS & SINKS

Z1361 ENCASED GROUND HYDRANT



EZ1™

FLOOR DRAINS

CLEANOUTS

ROOF DRAINS

MODEL NUMBER	DEPTH OF BURY (FT. [CM])	APPROX. WT. LB [KG]	LIST PRICE EACH
Z1361-02	2' [61 cm]	17 lb [8kg]	572.00
Z1361-03	3′ [91 cm]	21 lb [10 kg]	581.00
Z1361-04	4' [122 cm]	25 lb [11 kg]	590.00
Z1361-05	5' [152 cm]	33 lb [15 kg]	600.00
Z1361-06	6' [183 cm]	39 lb [18 kg]	609.50
Z1361-07	7′ [213 cm]	43 lb [20 kg]	619.00
Z1361-08	8' [244 cm]	47 lb [21 kg]	628.50

- This scoriated, encased, chrome-finished, nonfreeze ground hydrant is designed to be installed flush with grade or finished floor.
- Ideal for golf courses, parks and recreational areas, lawn and garden care, and other landscape needs.
- Standard inlet connection 3/4" female I.P.S.
- 3/4" female hose connection.

DEPTH OF BURY 3 d FEMALE I.P.S.

SUFFIX	DESCRIPTION	ADD
-CL	Cylinder Lock	42.50
-RK	Hydrant Repair Kit (HYD-RK-Z1360-70-85)	66.50
-VB	3/4" Adapter Vacuum Breaker	25.00

Z1391 POST HYDRANT

MODEL NUMBER	DEPTH OF BURY (FT. [CM])	APPROX. WT. LB [KG]	LIST PRICE EACH
Z1391-02	2' [61 cm]	25 lb [11 kg]	306.50
Z1391-03	3' [91 cm]	29 lb [13 kg]	316.00
Z1391-04	4' [122 cm]	33 lb [15 kg]	325.00
Z1391-05	5' [152 cm]	37 lb [17 kg]	334.50
Z1391-06	6′ [183 cm]	41 lb [19 kg]	344.50
Z1391-07	7' [213 cm]	45 lb [20 kg]	353.50
Z1391-08	8' [244 cm]	49 lb [22 kg]	353.50

SUFFIX	DESCRIPTION	ADD
-AC	Aluminum Casing Guard	119.50
-HG	Hydrant Guard	63.00
-VB	3/4" Adapter Vacuum Breaker	25.00
-WH	Wheel Handle	24.50

- This non-freeze post hydrant is designed for golf courses, parks and recreational areas, lawn and garden care, and
 - other landscape needs.
 Standard inlet connection 3/4" female I.P.S.
 - 3/4" female hose connection.

BASINS & SINKS

Z1396XL LEAD-FREE YARD HYDRANT

MODEL NUMBER

Z1396XL-3/4x2

Z1396XL-3/4x3

Z1396XL-3/4x4

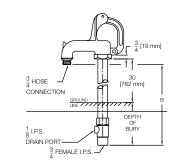
Z1396XL-3/4x5

Z1396XL-3/4x6

Z1396XL-3/4x8



- This non-freeze yard hydrant is designed for irrigational applications where immediate water flow, even in sub-zero degree temperatures, is necessary.
- Standard inlet connection 3/4" female I.P.S.
- 3/4" female hose connection.



DEPTH OF BURY (FT. [CM])

2' [61 cm]

3' [91 cm]

4' [122 cm]

5' [152 cm]

6' [183 cm]

8' [244 cm]

119.50
119.50
29.00
27.50

APPROX. WT. LB [KG]

15 lb [7 kg]

19 lb [9 kg]

23 lb [10 kg]

27 lb [12 kg]

31 lb [14 kg]

39 lb [18 kg]

FLOOR DRAINS

EZI

LIST PRICE EACH

105.00

112.50

119.50

126.00

132.00

139.00

Z1399XL-BFP LEAD-FREE BACKFLOW PREVENTER



155

Ø

MODEL NUMBER	DESCRIPTION	APPROX. WT. LB [KG]	BOX QUANTITY	LIST PRICE EACH
Z1399XL-BFP	3/4" Hose Connection	1.5 lb [0.5 kg]	25	83.50

Stainless Steel finish standard.

- Approved under: ASSE 1052 listed.
- For use with all Commercial Drainage hydrants and faucets, excluding Z1348-BFP.

Z1399-HG HYDRANT GUARD



MODEL NUMBER	DESCRIPTION	APPROX. WT. LB [KG]	LIST PRICE EACH
Z1399-HG	Hydrant Guard	1 lb [0.5 kg]	50.50

Z1399-HGS HYDRANT GUARD STEM



MODEL NUMBER	DESCRIPTION	APPROX. WT. LB [KG]	LIST PRICE EACH
Z1399-HGS	Hydrant Guard Stem	2 lb [1 kg]	50.50

Z1399XL-VB VACUUM BREAKER



7551

Ø

XL LEAD FREE

EZ1™

FLOOR DRAINS

CLEANOUTS

ROOF DRAINS

HYDRANTS

INTERCEPTORS

BASINS & SINKS

For Non-Freeze Areas



PC

MODEL

MODEL NUMBER	DESCRIPTION	APPROX. WT. LB [KG]	BOX QTY.	LIST PRICE EACH
Z1399XL-VB	3/4" Hose Connection	1 lb [0.5 kg]	25	23.50

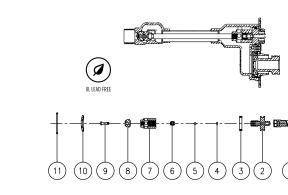
PART NO.

• Stainless Steel finish standard.

• Approved under: IAPMO, cUPC, and ASSE 1011 listed.

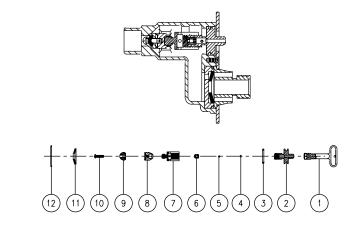
(1)

Z1320-CXL/Z1320-CXL-BFP/Z1321-CXL - REPAIR KIT



PART NUMBER HYD-RK-Z1321-CXL		LIST PRICI 59.0
ITEM	DESCRIPTION	PART NO.
1	Key	59546-001-9
2	Operating Screw	25049-XL-22
3	0-Ring	23750-028-8
4	Ball O-Ring	23750-232-8
5	Ball	51458-001-5
6	Setscrew	51459-001-5
7	Operating Coupling	25147-XL-13
8	Washer	56651-001-8
9	Screw #10-24 N.C.	14853-045-5
10	"Equa-Balance" Seal	50785-001-8
11	Disc O-Ring	23750-204-8

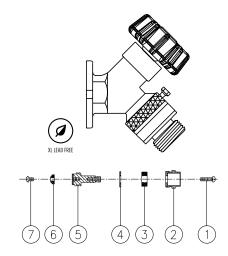
Z1330-C/Z1330-C-BFP/Z1333-C - REPAIR KIT

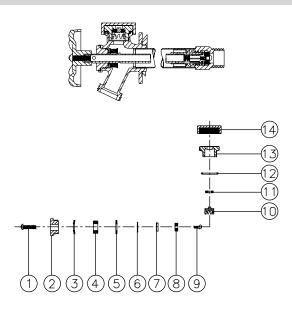


HYD-	-RK-Z1330-C/33-C	60.50
ITEM	DESCRIPTION	PART NO.
1	Key	59546-001-0
2	Operating Screw	25049-002-2
3	O-Ring	23750-028-8
4	Ball O-Ring	23750-232-8
5	Ball	51458-001-5
6	Setscrew	51459-001-3
7	Operating Coupling	25247-001-3
8	Washer Guide	25050-002-3
9	Washer	56651-001-8
10	Screw #10-24 N.C.	14853-045-3
11	"Equa-Balance" Seal	50785-001-8
12	Disc O-Ring	23750-204-8

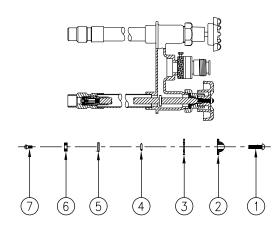
LIST PRICE

Z1341XL/Z1343 REPAIR KIT





Z1348 REPAIR KIT



PART	NO.	LIST PRICE
HYD-	-RK-Z1341XL	21.00
ITEM	DESCRIPTION	PART NO.
1	Handle Screw	14853-046-3
2	Packing Nut	59469-001-3
3	Fiber Packing	59544-001-9
4	Washer	60081-XL1-3
5	Operating Screw	59470-XL1-3
6	Neoprene Washer	59468-001-8
7	Retaining Screw	14853-041-3

PART NO.

ITEM

1

2

3

4

5

6

7

8

9

10

11

12

13

14

HYD-RK-Z1345

DESCRIPTION

Handle Screw

Packing Nut

Packing

Washer

Float

0-Ring

Binnet

Diaphragm

Seat Casing

Rubber Washer

Washer Screw

Float Washer

Vacuum Breaker Cap

Concave Washer

EZ1^{IM}

FLOOR DRAINS

PART NO.	
14853-046-3	
59474-001-3	
66279-001-3	
60823-001-8	
14859-001-3	
23443-048-8	
59475-001-3	
23443-046-8	
56447-015-3	
59479-001-9	
23443-047-8	
23750-239-8	

59478-001-9

59477-001-3

LIST PRICE

22.50

part HYD	no. -RK-Z1348	LIST PRICE 31.50
ITEM	DESCRIPTION	PART NO.
1	Handle Screw	14853-046-3
2	Gasket	66277-001-8
3	Washer	14859-003-3
4	O-Ring	23750-203-8
5	Seating Casing	59475-001-3
6	Rubber Washer	23443-046-8
7	Washer Screw	56447-015-3

MISCELLANEOUS

BASINS & SINKS

INTERCEPTORS

For additional product information, please visit www.zurn.com

59

Z1350 REPAIR KIT

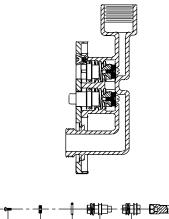
EZ1™

FLOOR DRAINS

CLEANOUTS

ROOF DRAINS

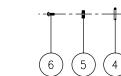
HYDRANTS



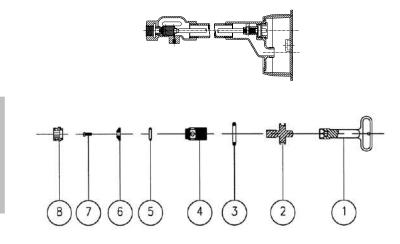
3

2

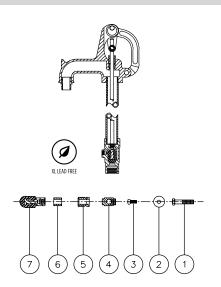
1



Z1361 REPAIR KIT



Z1396XL REPAIR KIT



PART NO. LIST PRIC				
HYD	-RK-Z1350	56.50		
ITEM	DESCRIPTION	PART NO.		
1	Key	59546-001-0		
2	Stop Plunger	56512-002-3		
3	Operating Plunger	56512-001-3		
4	O-Ring (2)	23750-313-8		
5	Teflon Washer (2)	56513-001-9		
6	Screw #6-32 N.C. (2)	14853-016-3		

PART NO. LIST PRICE					
HYD-RK-Z1360-70-85 69.50					
DESCRIPTION	PART NO.				
Key	59546-001-0				
Operating Screw	25049-001-3				
O-Ring	23750-028-8				
Operating Coupling	25147-001-3				
0-Ring (2)	23750-036-8				
Washer	23075-001-8				
Screw #10-24 N.C.	14853-042-3				
Removable Seat	25262-001-3				
	-RK-Z1360-70-85 DESCRIPTION Key Operating Screw O-Ring Operating Coupling O-Ring (2) Washer Screw #10-24 N.C.				

PART NO.	LIST PRICE
HYD-RK-Z1396XL	29.00

ITEM	DESCRIPTION	PART NO.		
1 Handle Cap Screw		26050-009-5		
2 Push Nut		56467-001-5		
3	Setscrew 3/8 -16 Sq. Hd.	14857-018-5		
4	Pivot Link	56216-001-5		
5	Nut	56202-001-3		
6	Packing	56227-001-9		
7	Plunger Assembly	56252-XL1-8		

For additional product information, please visit www.zurn.com

64
64
63
62
62
_

GT2700 GREASE INTERCEPTOR



EZ1"

FLOOR DRAINS

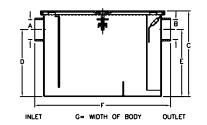
CLEANOUTS

ROOF DRAINS

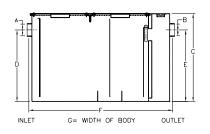
HYDRANTS

Sizes 4-50

- Recommended for removing and retaining grease from wastewater in kitchen and restaurant areas where food is prepared.
- Grease interceptor is corrosion-resistant coated fabricated steel with no-hub connections, slip-resistant cover, flow diffusing baffle, integral trap, and external vented inlet flow control device.
- Grease interceptor is furnished with no-hub inlet and outlet as standard connections. IP connections are available upon request.



- · Inlet and outlet sizes shown indicate standard operating sizes and flow control settings. The -20 and -25 can be reduced to 2" and the -35 and -50 can be reduced to 3". If changed, flow control must be adjusted accordingly.
- 3/8" Allen bolt lift handle assembly.
- Gasket for interceptor Order P1170-GSKT-MATL •
- Note: For sizing method, visit www.zurn.com. •



MODEL		GREASE			DIMENS	SIONS IN INCH	ES [MM]			WATER			
MODEL NUMBER	FLOW RATE GPM [L/M]	CAPACITY LB [KG]	Α	В	с	D/E	F	G	н	CAPACITY GAL. [L]	WEIGHT LB [KG]	NH PRICE EACH	IP PRICE EACH
GT2700-04	4 [15L]	8 lb [4 kg]	2″ [51 mm]	2″ [51 mm]	10" [254 mm]	7-1/4″ [184 mm]	15-7/8″ [403 mm]	9-7/8″ [251 mm]	2-3/4″ [70 mm]	4 [15 L]	23 lb [10 kg]	296.50	303.00
GT2700-07	7 [26 L]	14 lb [6 kg]	2″ [51 mm]	2″ [51 mm]	11-1/8" [283 mm]	8-1/8" [206 mm]	17-1/4″ [438 mm]	11-7/8" [302 mm]	3″ [76 mm]	6 [23 L]	28 lb [13 kg]	298.00	304.50
GT2700-10	10 [38L]	20 lb [9 kg]	2″ [51 mm]	2″ [51 mm]	11-3/4" [298 mm]	8-1/4" [210 mm]	19-1/4" [489 mm]	14" [356 mm]	3-1/2" [89 mm]	8 [30 L]	34 lb [15 kg]	340.00	347.50
GT2700-15	15 [57 L]	30 lb [14 kg]	2″ [51 mm]	2″ [51 mm]	13-3/8″ [340 mm]	9-3/8" [238 mm]	21-1/4" [540 mm]	16-3/4″ [425 mm]	4" [102 mm]	13 [49 L]	43 lb [20 kg]	377.50	385.50
GT2700-20	20 [76 L]	40 lb [18 kg]	3″ [76 mm]	3″ [76 mm]	15" [381 mm]	11-3/4" [298 mm]	24-1/8" [613 mm]	17-1/4″ [438 mm]	3-1/4" [83 mm]	18 [68 L]	65 lb [29 kg]	458.50	468.00
GT2700-25	25 [95 L]	50 lb [23 kg]	3″ [76 mm]	3″ [76 mm]	17" [432 mm]	12-1/2" [318 mm]	26-1/8" [664 mm]	19-7/8" [505 mm]	4-1/2" [114 mm]	24 [91 L]	70 lb [32 kg]	579.00	591.00
GT2700-35	35 [132 L]	70 lb [32 kg]	4″ [102 mm]	4" [102 mm]	18-3/4″ [476 mm]	14-1/4″ [362 mm]	28″ [711 mm]	22-1/2 [572 mm]	4-1/2" [114 mm]	33 [125 L]	90 lb [41 kg]	666.50	679.50
GT2700-50	50 [189 L]	100 lb [45 kg]	4″ [102 mm]	4" [102 mm]	21-1/2" [546 mm]	16" [406 mm]	29-7/8″ [759 mm]	24-1/2" [622 mm]	5-1/2" [140 mm]	44 [167 L]	106 lb [48 kg]	786.00	801.50
GT2700-75	75 [284 L]	150 lb [68 kg]	4" [102 mm]	4" [102 mm]	22-3/4" [578 mm]	18-1/2" [470 mm]	36" [914 mm]	28-5/8" [727 mm]	4-1/4" [108 mm]	65 [240 L]	316 lb [143 kg]	2,177.50	N/A
GT2700-100	100 [374 L]	200 lb [91 kg]	4″ [102 mm]	4" [102 mm]	27" [686 mm]	23" [584 mm]	42-3/4" [1086 mm]	33-5/8″ [854 mm]	4" [102 mm]	110 [416 L]	408 lb [185 kg]	2,731.50	N/A

GT2700-EXT GREASE INTERCEPTOR EXTENSIONS – 6"



- Available in standard 6" • increments. Ability to use more than
- one (stackable). Special size extensions are available on a

made-to-order basis.



GT2701 LOW PROFILE GREASE INTERCEPTOR

GREASE CAPACITY LB [KG]

40 lb

[18 kg]

70 lb

[32 kg]

100 lb

[45 kg]

A

3″

[76 mm]

4″

. [102 mm]

4"

[102 mm]

В

3″

[76 mm]

4″

[102 mm]

4″

[102 mm]

С

10″

[254 mm]

10-3/4"

[273 mm]

16″

[406 mm]

FLOW RATE GPM [L/M]

20

[76 L]

35 [132 L]

50 [189 L]

MODEL NUMBER

GT2701-20

GT2701-35

GT2701-50



- Recommended for removing and retaining grease from wastewater in kitchen and restaurant areas where food is prepared.
- Designed to be installed under the sink or in an area where space is limited.
- Grease interceptor is corrosion-resistant coated fabricated steel with no-hub connections, flow diffusing baffle, integral trap, and vented inlet flow control device.
- Note: For sizing method, visit www.zurn.com.

WATER CAPACITY GAL. [L]

15

[57 L]

30

[116 L]

45 [170 L] WEIGHT LB [KG]

102 lb

[46 kg]

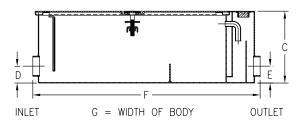
172 lb

[78 kg]

210 lb

[96 kg]

NH PRICE EACH



F

31″

[787 mm]

42-1/8"

[1070 mm]

49-1/2"

[1257 mm]

G

21-1/8"

[537 mm]

29-3/8"

[746 mm]

29-3/8"

[746 mm]

DIMENSIONS IN INCHES [MM]

D

3-1/8'

[79 mm]

3-1/8" [79 mm]

10″

[254 mm]

Ε

3-1/8'

[79 mm]

3-1/8"

[79 mm]

10″

[254 mm]

IP PRICE EACH

606.50 619.00

1,009.00 1,029.50

1,536.00 1,566.50

EZ1"

FLOOR DRAINS

GT2702 POLYETHYLENE GREASE INTERCEPTOR



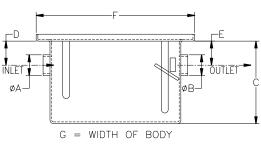
EZ1™

FLOOR DRAINS

CLEANOUTS

ROOF DRAINS

- Recommended for removing and retaining grease from wastewater in kitchen and restaurant areas where food is prepared.
- Constructed of non-corrosive polyethylene, the interceptor handles continuous temperatures to 212°.



- Interceptor is furnished with NPT connections, removable flow diffusing baffles, and external vented flow control device.
- For underground applications, concrete wall recommended.
- Note: For sizing method, visit www.zurn.com.

PRODUCT NUMBER	'A' AND 'B' CONNECTIONS
GT2702-04	2" [51 mm] Female FPT
GT2702-07	2" [51 mm] Female FPT
GT2702-10	2" [51 mm] Female FPT
GT2702-15	2" [51 mm] Female FPT
GT2702-20	2" [51 mm] Female FPT
GT2702-25	3" [76 mm] Female FPT
GT2702-35	3" [76 mm] Female FPT
GT2702-50	3" [76 mm] Female FPT

	FLOW RATE GPM	GREASE CAPACITY		DIMENSIONS IN INCHES [MM]					
MODEL NUMBER	[L/M]	LB [KG]	C	D	E	F	G	WEIGHT LB [KG]	LIST PRICE EACH
GT2702-04	4 [15 L]	8 lb [4 kg]	9-1/2″ [241 mm]	2″ [51 mm]	2″ [51 mm]	15″ [381 mm]	10" [254 mm]	10 lb [5 kg]	372.50
GT2702-07	7 [26 L]	14 lb [6 kg]	11″ [279 mm]	3-1/4″ [83 mm]	3-1/4" [83 mm]	20" [508 mm]	14-1/2" [368 mm]	15 lb [7 kg]	489.50
GT2702-10	10 [38 L]	20 lb [9 kg]	12″ [305 mm]	3-1/2″ [89 mm]	3-1/2" [89 mm]	23" [584 mm}	14-1/2" [368 mm]	18 lb [8 kg]	559.00
GT2702-15	15 [57 L]	30 lb [14 kg]	13″ [330 mm]	3-1/2″ [89 mm]	3-1/2" [89 mm]	23" [584 mm}	19-1/2" [495 mm]	25 lb [11 kg]	664.00
GT2702-20	20 [76 L]	40 lb [18 kg]	14″ [356 mm]	3-1/2″ [89 mm]	3-1/2" [89 mm]	29″ [737 mm]	19-1/2" [495 mm]	30 lb [14 kg]	715.50
GT2702-25	25 [95 L]	50 lb [23 kg]	17″ [432 mm]	4" [102 mm]	4″ [102 mm]	32-1/2" [826 mm]	19-1/2" [495 mm]	35 lb [16 kg]	1,006.50
GT2702-35	35 [132 L]	70 lb [32 kg]	18″ [457 mm]	4″ [102 mm]	4″ [102 mm]	32-1/2" [826 mm]	22" [559 mm]	40 lb [18 kg]	1,141.50
GT2702-50	50 [189 L]	100 lb [45 kg]	18″ [457 mm]	4" [102 mm]	4" [102 mm]	37" [940 mm]	25″ [635 mm]	50 lb [23 kg]	1,384.00
GT2702-75	75 [284 L]	150 lb [68 kg]	25″ [635 mm]	5-3/4" [146 mm]	5-3/4" [146 mm]	44-1/4" [1124 mm]	25″ [635 mm]	55 lb [25 kg]	2,579.50

HYDRANTS

GT2702-6-EXT

MODEL NUMBER	LIST PRICE EACH
GT2702-20-6-EXT	465.50
GT2702-25-6-EXT	472.00
GT2702-35-6-EXT	477.50
GT2702-50-6-EXT	564.50

BASINS & SINKS


Z843M1 SERVICE SINK FAUCET	66
MS2620 MULTI-PURPOSE SINK	66
MS2624 COUNTERTOP DROP-IN SINK	67
Z1996 MOP SERVICE BASIN	67

Z843M1 SERVICE SINK FAUCET

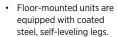


EZ1™

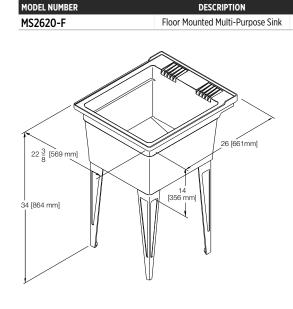
	multi-pu	rpose	sink is	
	manufac	tured t	from an	
	innovativ	ve foar	n process.	
•	Polyethy	lene st	tructural	



· Single compartment,

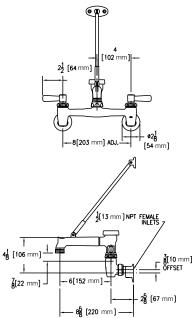


• Available individually boxed, six-packed, or skid quantities of 24.



MODEL NUMBER	APROX. WT. LB [KG]	BOX QTY.	LIST PRICE EACH
Z843M1	7 lb [4 kg]	6	275.30
Z843M1-RC	7 lb [4 kg]	6	217.94

 Ceramic disc operated cast brass service sink faucet with vacuum breaker and service stops.



SUFFIX	DESCRIPTION	ADD
-CS	Check Stops	43.50
-WHK	Wall Hook	27.00
-5H	5' [152 cm] Vinyl Hose	25.50

LIST PRICE EACH

106.00

APPROX. WT. LB [KG]

22 lb [10 kg]

MS2620 MULTI-PURPOSE SINK

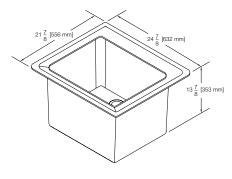
MS2624 COUNTERTOP DROP-IN SINK



- Self-rimming design.
- Compression molded (SMC) high impact fiberglass/ crushed stone.
- Faucet deck designed to accommodate 4" [102 mm] or 8" [204 mm] centerset faucet with soap dispenser and hose spray.
- Individually packaged.

MODEL	DESCRIPTION	APPROX. WT.	LIST PRICE
NUMBER		LB [KG]	EACH
MS2624	Self-rimming Countertop Drop-in Sink	11 lb [6 kg]	101.00

- 1-1/2" PVC drain assembly.
- Seventeen-gallon water capacity.
- Fits standard 21" [533 mm] x 24" [610 mm] countertop cutout.
- Standard color is appliance white.
- Stain resistant, semi-gloss, easy to clean and maintain.
- Weight: 13 lb [6 kg]

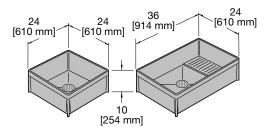


Z1996 MOP SERVICE BASIN




- High-density composite, molded mop basin designed for commercial applications.
- Complete with stainless steel dome strainer/lint basket and a PVC drain with adjustable caulking nut and gasket.
- Model 36 is standard with an integrally molded, selfdraining mop shelf where shown.

		DIMENSIONS IN INCHES [MM]	– APPROX. WT. LB		
MODEL NUMBER	DESCRIPTION	'A' CONNECTIONS	[KG]	BOX QTY.	LIST PRICE EACH
Z1996-24-AW	White Mop Basin	24" [610 mm] x 24" [610 mm] x 10" [254 mm]	29 lb [13 kg]	1	225.00
Z1996-36-AW	White Mop Basin	36" [914 mm] x 24" [610 mm] x 10" [254 mm]	38 lb [17 kg]	1	267.50
Z1996-24	Gray Mop Basin	24" [610 mm] x 24" [610 mm] x 10" [254 mm]	29 lb [13 kg]	1	225.00
Z1996-36	Gray Mop Basin	36" [914 mm] x 24" [610 mm] x 10" [254 mm]	38 lb [17 kg]	1	267.50



SUFFIX	DESCRIPTION	ADD
-BS	Stainless Steel Bumper Guard - 24" [610 mm] (20-gage type 304 stainless steel)	66.00
-BS	Stainless Steel Bumper Guard - 36" [914 mm] (20-gage type 304 stainless steel)	75.00
-BV	Vinyl Bumper Guard - 24" [610 mm]	27.50
-BV	Vinyl Bumper Guard - 36" [914 mm]	27.50
-HH	Hose and Bracket	31.00
-MH	Mop Hanger - Stainless Steel, 26" Long x 3" Wide with Three Rubber Tool Grips	53.50
-NHG	PVC Drain Gasket Designed for No-Hub pipe- Neoprene gasket facilitates drain installation to cast iron pipe	N/C
-PRP	Pipe Reducer for PVC Drain - Reduces outlet size from 3" to 2" pipe size	22.00
-PRS	Pipe Reducer for Stainless Steel Drain-Reduces outlet size from 3" t o 2" pipe size	22.00
-SDL	Stainless Steel Drain with Dome Strainer, Lint Basket, and Locking Nut	54.50
-SF	Service Faucet-Chrome-plated bronze service faucet with vacumm breaker	134.50
-WG	Wall Guard (2 Panels - Indicate Size)	161.50



For additional product information, please visit www.zurn.com

-WG

	NOTES
EZ1 [™]	
FLOOR DRAINS	
CLEANOUTS	
ROOF DRAINS	
HYDRAWTS	
INTERCEPTORS	
BASINS & SINKS	
MISCELLANEOUS	

CODD122

TS2900 TRAP STANDARD	70
TP2923 TRAP SEAL PRIMER	70
BW2930 BACKWATER VALVE	70
WH2950-XL LEAD-FREE WATER HAMMER ARRESTOR	71
WM2960 WASHING MACHINE VALVE	72
WM2961 ENCASED WASHING MACHINE VALVE	72
UF2970 HORIZONTAL URINAL FLANGE KIT	73
UF2971 SPIGOT FIT URINAL FLANGE KIT	73
UF2972 RADIALLY ADJUSTABLE URINAL FLANGE KIT	73
CF2982 TORQUE SET CLOSET FLANGE WITH INTEGRAL TEST CAP	74
CF2983 TORQUE SET OFF-SET CLOSET FLANGE	74
CF2984 TORQUE SET DEEP-BODIED CLOSET FLANGE	74
CF2987 3" X 4" FLUSH FLOOR CLOSET FLANGE	75
CF2988 INSIDE 3" PIPE CLOSET FLANGE	75
CF2989 FLUSH FLOOR SPIGOT CLOSET FLANGE	75
CF2990 ZURN FLO-BOWL™	76
CF2991 ZURN FLO-BOWL™ JR.	77
CD3P SPEEDFLEX AIR GAP	78
CD4P SPEEDFLEX AIR GAP	78

TS2900 TRAP STANDARD



- Recommended for use with wall mounted service basins.
- Sani-Coated cast iron body with chrome-plated bronze strainer, gasket, and cleanout plug.
- · Coated inside.

TP2923 TRAP SEAL PRIMER



e-plated semi-cast	

- Chrome-plated, semi-cast body with 17-gage tube. • 5/8" [16 mm] O.D.
- compression nut and ferrule connection.

BW2930 BACKWATER VALVE

BODY PVC

ABS

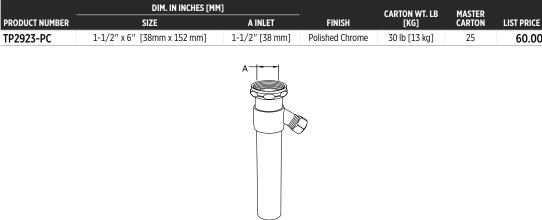


- Recommended for commercial drainage or residential applications.
 - · PVC or ABS body is furnished with threaded access cover.
 - · Complete with valve seat and flapper which hangs closed while not in use.

		DIM. IN IN	APROX WT. LB	BOX	LIST PRICE	
CONNECTION TYPE	MODEL NUMBER	Α	F	[KG]	QTY.	EACH
IPS	TS2900-IP2	2" [51 mm}	2" [51 mm}	17 lb [8 kg]	1	111.50
IPS	TS2900-IP3	3" [76 mm]	3" [76 mm]	17 lb [8 kg]	1	135.50

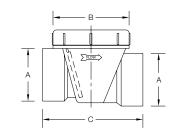
MODEL NUMBER	DESCRIPTION	ADD
JP2900-Top-Assembly	Replacement Head Assembly	32.50

60.00





		DIM. IN	DIM. IN INCHES [MM]				LIST
TYPE	MODEL NUMBER	A	В	С	APPROX. WT. LB [KG]	BOX QTY.	PRICE
	BW2930-PV3	3" [76 mm] PVC Solvent Weld	5-3/4" [146 mm]	7-1/2" [191 mm]	8 lb [4 kg]	4	65.00
	BW2930-PV4	4" [102 mm] PVC Solvent Weld	7-5/8" [194 mm]	11-3/8" [289 mm]	8 lb [4 kg]	4	67.00
	BW2930-PV6	6" [152 mm] PVC Solvent Weld	10-3/8" [264 mm]	15-1/2" [394 mm]	10 lb [5 kg}	1	236.00
	BW2930-AB3	3" [76 mm] ABS Solvent Weld	5-3/4" [146 mm]	7-1/2" [191 mm]	8 lb [4 kg]	4	65.00
	BW2930-AB4	4" [102 mm] ABS Solvent Weld	7-5/8" [194 mm]	11-3/8" [289 mm]	8 lb [4 kg]	4	67.00
	BW2930-AB6	6" [152 mm] ABS Solvent Weld	10-3/8" [264 mm]	15-1/2" [394 mm]	10 lb [5 kg}	1	236.00



316 [90] - 516 [135] -

ø48 [117] ø38 [98]

-ø6 [152]-.

ł

216 [52]

Ŧ

_¼ [6] MIN. § [16] MAX.

4 [101]

10 [254] MIN. 11 [280] MAX.

7<mark>3</mark> [197]

MODEL NUMBER	DESCRIPTION	LIST PRICE
BW2930-PV3-EXT	3" [76 mm] PVC Backwater Valve with 18" [458 mm] Extension	107.50
BW2930-PV4-EXT	4" [102 mm] PVC Backwater Valve with 18" [458 mm] Extension	112.00

For additional product information, please visit www.zurn.com

BASINS & SINKS

INTERCEPTORS

ROOF DRAINS

EZ1™

FLOOR DRAINS

CLEANOUTS

70

WH2950-XL LEAD-FREE WATER HAMMER ARRESTOR



- Designed to protect water lines from surges during quick valve closure.
- Operating Pressure: Normal – 60 psig, Maximum – 85 psig
- Maximum Rated Pressure: 150 psig
- Operating Temperature Range: 33°F to 180°F

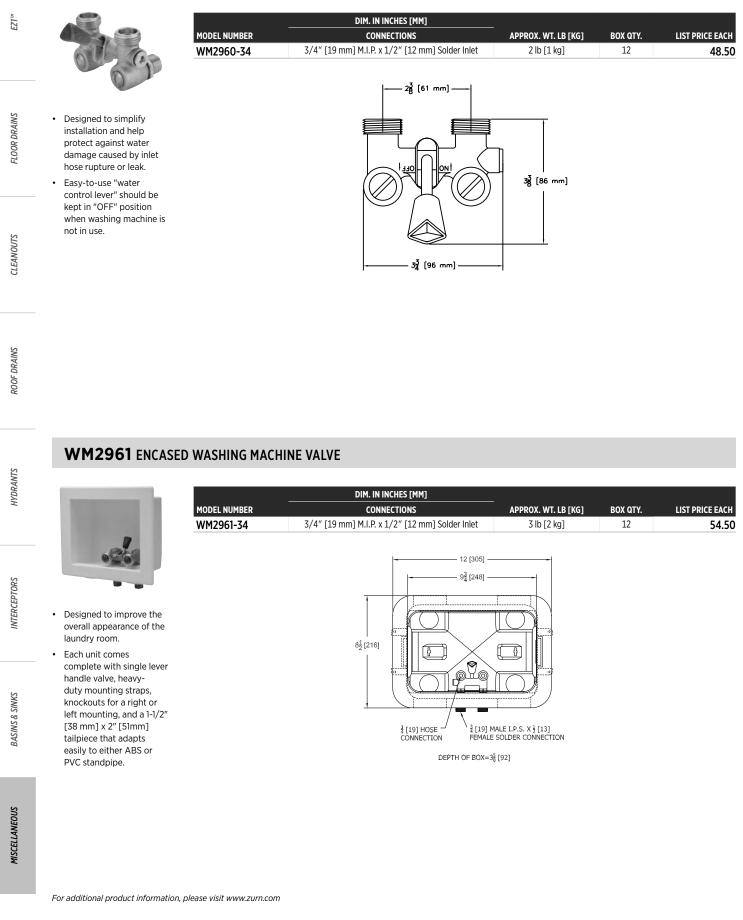
			DIM. IN INC	DIM. IN INCHES [MM]				
MODEL NUMBER	PDI Size	MNPT THREAD	A	В	CHAMBER VOLUME IN ³ [CM ³]	FIXTURE UNIT CAP.	APPROX. WT. LB [KG]	LIST PRICE EACH
WH2950-A-XL	А	1/2" [15 mm]	5-1/4" [133 mm]	1-1/8" [29 mm]	3.5 [57]	1-11	1 lb [0.5 kg]	49.00
WH2950-B-XL	В	3/4" [19 mm]	5-5/8" [143 mm]	1-5/8" [41 mm]	4.3 [70]	12-32	2 lb [1 kg]	69.50
WH2950-C-XL	C	1" [25 mm]	7-1/2" [191 mm]	1-5/8" [41 mm]	6.5 [107]	33-60	3 lb [2 kg]	153.00
WH2950-D-XL	D	1" [25 mm]	9-5/16" [237 mm]	1-3/4" [44 mm]	10 [164]	61-113	3 lb [2 kg]	183.00
WH2950-E-XL	E	1" [25 mm]	10-1/4" [260 mm]	2-1/2" [64 mm]	22.4 [367]	114-154	3 lb [2 kg]	262.00
WH2950-F-XL	F	1" [25 mm]	10-7/8" [276 mm]	2-7/8" [73 mm]	34.4 [564]	155-330	4 lb [3 kg]	412.50



FLOOR DRAINS

EZ1[™]

WM2960 WASHING MACHINE VALVE



UF2970 HORIZONTAL URINAL FLANGE KIT



MODEL NUMBER APPROX. WT. LB [KG] BOX QTY. LIST PRICE EACH UF2970 1 lb [0.5 kg] 20 20.50 4 [102 mm] MIN 6 1/4 [159 mm] MAX _ 1 5/8 [41 mm]

2 [51 mm]

- · Recommended for commercial drainage applications.
- PVC flange accommodates urinals with 4" [102 mm] to 6" [152 mm] flange mount centers.
- Designed to accept ABS, PVC, galvanized and cast iron pipe.



BOX QTY.

20

EZ1"

FLOOR DRAINS

LIST PRICE EACH

20.50

UF2971 SPIGOT FIT URINAL FLANGE KIT

MODEL NUMBER

UF2971

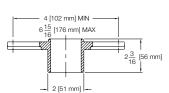


- Recommended for commercial drainage applications.
- PVC flange accommodates urinals with 4" [102mm] to 7" [178mm] flange mount centers.
- · Solvent weld connection.

UF2972 RADIALLY ADJUSTABLE URINAL FLANGE KIT



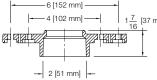
- · Recommended for commercial drainage applications.
- PVC flange accommodates urinals with 4" [102mm] to 7" [178mm] flange mount centers.
- Radial slots allow positive parallel alignment of hanger.



APPROX. WT. LB [KG]

1 lb [0.5 kg]

MODEL NUMBER	APPROX. WT. LB [KG]	BOX QTY.	LIST PRICE EACH		
UF2972	1 lb [0.5 kg]	20	20.50		
6 [152 mm]+					
	4 [102 mm]				



CF2982 TORQUE SET CLOSET FLANGE WITH INTEGRAL TEST CAP



UPC for -CI4 only

CLEANOUTS

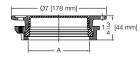
ROOF DRAINS

HYDRANTS

INTERCEPTORS

- Heavy-duty torque set cast iron closet flange comes with compression seal to waste line.
- Comes complete with test cap.
- Ideal for new or retrofit installations.

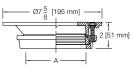




CF2983 TORQUE SET OFF-SET CLOSET FLANGE



- DIM. IN INCHES [MM]MODEL NUMBERAAPPROX. WT. LB [KG]BOX QTY.LIST PRICE EACHCF2983-CI44" [102 mm] Compress-in5 lb [3 kg]656.50
- Heavy-duty torque set, off-set cast iron closet flange comes complete with integral compression seal to waste line.
- Ideal for new or retrofit installations.

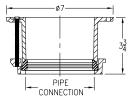


CF2984 TORQUE SET DEEP-BODIED CLOSET FLANGE



- Heavy-duty torque set, deep-bodied cast iron closet flange comes complete with integral compression seal to waste line.
- Ideal for new or retrofit installations.

	DIM. IN INCHES [MM]			
MODEL NUMBER	Α	APPROX. WT. LB [KG]	BOX QTY.	LIST PRICE EACH
CF2984-CI4	4" [102 mm] Compress-in	7 lb [4 kg]	6	38.50

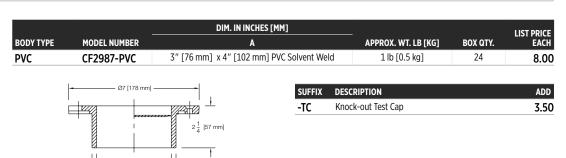


BASINS & SINKS

CF2987 3" X 4" FLUSH FLOOR CLOSET FLANGE



 Recommended for commercial drainage or



floor installation.
Fits over 3" [76 mm] or inside 4" [102 mm] Schedule 40 DWV pipe.

residential applications.PVC or ABS body is

designed for a flush with

CF2988 INSIDE 3" PIPE CLOSET FLANGE



- Recommended for commercial drainage or residential applications.
- PVC or ABS body is designed to fit inside 3" [76mm] Schedule 40 DWV pipe.

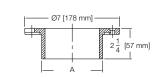
		DIM. IN IN	CHES [MM]				LIST PRICE
BODY TYPE	MODEL NUMBER		A		APPROX. WT. LB [KG]	BOX QTY.	EACH
PVC	CF2988-PVC	3" [76 mm] x 4" [102	mm] PVC Solvent V	Veld	1 lb [0.5 kg]	24	8.00
	07 [178 mm]		SUFFIX -TC	DESCRIPT Knock-on	TION ut Test Cap		ADD 3.50

CF2989 FLUSH FLOOR SPIGOT CLOSET FLANGE



- Recommended for commercial drainage and/ or residential applications.
- This all-plastic closet flange is designed to fit inside Schedule 40 DWV hub.

		DIM. IN INCHES [MM]	APPROX. WT. LB		LIST PRICE
BODY TYPE	MODEL NUMBER	Α	[KG]	BOX QTY.	EACH
PVC	CF2989-PV3	3" [76 mm] PVC Hub	1 lb [0.5 kg]	24	7.00
	CF2989-PV4	4" [102 mm] PVC Hub	1 lb [0.5 kg]	24	7.00
ABS	CF2989-AB3	3'' [76 mm] ABS Hub	1 lb [0.5 kg]	24	7.00
	CF2989-AB4	4" [102 mm] ABS Hub	1 lb [0.5 kg]	24	7.00



SUFFIX	DESCRIPTION	ADD
-TC	Knock-out Test Cap	3.50

EZ1"

FLOOR DRAINS

INTERCEPTORS

For additional product information, please visit www.zurn.com

CF2990 ZURN FLO-BOWL[™]

Patented EZ1

FLOOR DRAINS

CLEANOUTS



Figure 1

Figure 2

Figure 3



Figure 4

3" x 4" Closet Flange and Wax Ring Replacement Seal

Leakless Toilet System

Flo-Bowl Leakless Toilet System is a revolutionary new drain system that will forever eliminate the need for a wax ring on your toilet system (Figure 1).

Until now, consumers have had to rely on wax rings. Wax rings leak for various reasons, and when they do, it can cause severe floor damage and results in costly repairs.

Flo-Bowl Leakless Toilet System consists of three components (Figure 1). The first component is the toilet adaptor and sealant. This first component bonds to the drain or the horn of your toilet (Figure 2). The adaptor then passes through the second component, the rubber V-Ring seal. This second component creates an air, as well as water tight seal with the adaptor (Figure 3). The rubber V-Ring seal is seated into the third component, the floor flange (Figure 4). The Flo-Bowl floor flange will adapt to both 3- and 4-inch plastic waste pipes. In the event the waste pipe is cast iron, a rubber boot will be needed for installation.

Flo-Bowl Benefits

- Lifetime guarantee
- Made in the U.S.A.
- System guaranteed not to leak
- Easy to install
- Available in PVC and ABS
- Not sensitive to temperature
- Reset toilet as many times as needed
- Johnnie bolts will stand up in flange
- Ease of inventory within one package accommodates 3" [76 mm] or 4" [120 mm] pipe
- No possibility of second story floor and ceiling damage if Flo-Bowl is installed correctly

Zurn Flo-Bowl Lifetime Guarantee

Zurn Flo-Bowl guarantees its product to be free from manufacturing defects under normal use and service for the life of the product from date of purchase.

		DIM. IN INCHES [MM]		LIST PRICE
BODY TYPE	MODEL NUMBER	DESCRIPTION	BOX QTY.	EACH
PVC	CF2990-PVC	3" [76 mm] x 4" [120 mm] Closet Flange and Wax Ring Replacement Seal	1	23.00
ABS	CF2990-ABS	3" [76 mm] x 4" [120 mm] Closet Flange and Wax Ring Replacement Seal	1	23.00

BASINS & SINKS

CF2991 ZURN FLO-BOWL[™] JR.

Patented

Wax Ring Replacement Seal

Installs In Less Than 60 Seconds



Figure 1



Figure 2



Figure 3

Flo-Bowl Jr. is a direct replacement of the wax ring seal on the bottom of your toilet. Flo-Bowl Jr. will eliminate forever the possibility of water damage to your bathroom floor and/or to the ceiling below if installed on a toilet in an upstairs bathroom.

Flo-Bowl Jr. is a single piece of PVC plastic with a factory 3- or 4-inch multi-ribbed rubber seal on the lower part of the horn adapter, and a non-hardening, instant adhering, rubber sealant ring on the top portion of the horn adapter (Figure 1). The multiribbed seal arrangement provides more than one point of contact on the inside of your waste drain pipe to compensate for irregularities on the inside of the pipe. The adhesive ring is flexible: this allows it to conform to the irregularities on the bottom of the toilet. Flo-Bowl Jr. will adapt to both 3- and 4-inch waste pipes.

The combination of the horn adapter, multi-ribbed seal, and the instant non-hardening adhesive totally eliminate the possibility of water leakage, and subsequent property damage, or the escape of harmful sewer gases that form inside of your waste drain pipe.

Flo-Bowl Jr. Installation Instructions

- 1. Turn off water at shut-off valve. Flush toilet to remove all water. Unbolt the toilet from the floor and disconnect water line. Carefully lift the toilet off the floor and place on its side.
- 2. Remove all foreign matter from area around toilet horn (waste hole) as well as the floor flange. This includes wax ring, dirt, oil, etc. Note: Surface around toilet horn must be clean, dry, and residue free. This will ensure a good bonding.
- 3. Once toilet horn area has been cleaned, position the Flo-Bowl Jr. over the toilet horn and apply firm pressure to ensure a good bond (Figure 2).
- 4. Now carefully lift toilet (be sure not to bump Flo-Bowl Jr.) and reposition toilet over mounting bolts. Lower toilet so that bolts pass through mounting holes (Figure 3). Bolt toilet down and reconnect water line.

Flo-Bowl Jr. Benefits

- Lifetime guarantee
- Made in the U.S.A.
- System guaranteed not to leak
- Easy to install
- Not sensitive to temperature
- · Reset toilet as many times as needed
- Works where double stacking of wax rings was necessary
- Flo-Bowl Jr. packaging for 3" [76 mm] or 4" [120 mm] applications

Zurn Flo-Bowl Jr. Lifetime Guarantee

Zurn Flo-Bowl Jr. guarantees its product to be free from manufacturing defects under normal use and service for the life of the product from date of purchase.

MISCELLANEOUS

		DIM. IN INCHES [MM]		LIST PRICE
BODY TYPE	MODEL NUMBER	DESCRIPTION	BOX QTY.	EACH
PVC	CF2991-PV3	3" [76 mm] x 4" [120 mm] Wax Ring Replacement Seal	1	9.00
ABS	CF2991	3" [76 mm] x 4" [120 mm] Wax Ring Replacement Seal	1	9.50

△ WARNING: Cancer and Reproductive Harm - www.P65Warnings.ca.gov ADVERTENCIA: Cáncer y daño reproductivo - www.P65Warnings.ca.gov △ AVERTISSEMENT: Cancer et effets néfastes sur la reproduction www.P65Warnings.ca.gov

For additional product information, please visit www.zurn.com

CLEANOUTS

ROOF DRAINS

EZI

CD3P SPEEDFLEX AIR GAP

CD4P SPEEDFLEX AIR GAP

PART NUMBER APPROX WT. LB [KG] 1/4 lb [0.1 kg] DESCRIPTION LIST PRICE EACH Copper with Chrome Cap CD3P 37.50 1§ [41mm] **Replacement Parts** -fff-



Vec

FLOOR DRAINS

EZ1™

Ø

-1§ [41mm] 10 811 [220mm]

DESCRIPTION

Plastic with Chrome Cap

Replacement Parts

APPROX WT. LB [KG] 1/4 lb [0.1 kg]

PART NUMBER	DESCRIPTION	LIST PRICE EACH
AGOCCP	Chrome-Plated Outer Cap	5.00
AGPE	Plastic Extension	3.00
AGPIC	Plastic Inner Cap	1.50
AGPLN	Plastic Lock Nut	2.00
AGPSW	Plastic Spacer Washer	2.00
AGRW	Rubber Washer	1.50

LIST PRICE EACH

9.00

9 <mark>1</mark> [232mm]	

PART NUMBER

CD4P

PART NUMBER	DESCRIPTION	LIST PRICE EACH
AGOCCP	Chrome-Plated Outer Cap	5.00
AGPE	Plastic Extension	3.00
AGPIC	Plastic Inner Cap	1.50
AGPLN	Plastic Lock Nut	2.00
AGPSW	Plastic Spacer Washer	2.00
AGRW	Rubber Washer	1.50

For additional product information, please visit www.zurn.com

ALPHANUMERIC INDEX

BW2930 BACKWATER VALVE	70
CD3P SPEEDFLEX AIR GAP	78
CD4P SPEEDFLEX AIR GAP	78
CF2982 TORQUE SET CLOSET FLANGE	
WITH INTEGRAL TEST CAP	74
CF2983 TORQUE SET OFF-SET CLOSET FLANGE	74
CF2984 TORQUE SET DEEP-BODIED CLOSET FLANGE	74
CF2987 3" X 4" FLUSH FLOOR CLOSET FLANGE	75
CF2988 INSIDE 3" PIPE CLOSET FLANGE	75
CF2989 FLUSH FLOOR SPIGOT CLOSET FLANGE	75
CF2990 ZURN FLO-BOWL™	76
CF2991 ZURN FLO-BOWL™ JR.	77
CO1 ADJUSTABLE FLOOR CLEANOUT	39
CO2 5" TOP ASSEMBLY ADJUSTABLE FLOOR CLEANOUT WITH DECK PLATE	15
CO2 5" TOP ASSEMBLY ADJUSTABLE FLOOR CLEANOUT WITH DECK PLATE	40
CO 3" X 4" ADJUSTABLE FINISHED AREA CLEANOUT	38
CO2450 ADJUSTABLE FLOOR CLEANOUT	41
CO2490 CLEANOUT PLUG – ABS OR PVC	41
CO2521 FINISHED AREA FLOOR ACCESS HOUSING	42
CO2530 ROUND ACCESS COVER	42
EZ1-6 6" TOP ASSEMBLY ADJUSTABLE FLOOR DRAIN WITH DECK PLATE AND EZ1™ TECHNOLOGY	9
EZI™ 5" TOP ASSEMBLY ADJUSTABLE FLOOR DRAIN WITH EZI TECHNOLOGY	8
EZ2 5" TOP ASSEMBLY ADJUSTABLE FLOOR DRAIN WITH DECK PLATE AND EZ1™ TECHNOLOGY	10
EZ-5 5" TOP ASSEMBLY ADJUSTABLE ON GRADE	
FLOOR DRAIN WITH EZI™ TECHNOLOGY EZ-6 6" TOP ASSEMBLY ADJUSTABLE ON GRADE	6
FLOOR DRAIN WITH EZI™ TECHNOLOGY	7
EZC2 5" TOP ASSEMBLY ADJUSTABLE FLOOR CLEANOU WITH DECK PLATE AND EZ1™ TECHNOLOGY	川 13
EZC 5" TOP ASSEMBLY ADJUSTABLE FLOOR CLEANOUT WITH EZI™ TECHNOLOGY	11
EZC-6 6" TOP ASSEMBLY ADJUSTABLE FLOOR CLEANOUT WITH EZI™ TECHNOLOGY	12
FD1 ROUND TOPS	19
FD1 SQUARE TOPS	20
FD2 5" TOP ASSEMBLY ADJUSTABLE FLOOR DRAIN WITH DECK PLATE	14
FD2 5" TOP ASSEMBLY ADJUSTABLE FLOOR DRAIN WITH DECK PLATE	21
FD 3" X 4" ADJUSTABLE FLOOR DRAIN	18
FD2200-NT SMALL AREA FLOOR DRAIN CAST IRON	
NO-HUB CONNECTION FD2200 SMALL AREA FLOOR DRAIN PVC OR	25
ABS SOLVENT WELD CONNECTION	24
FD2201 GENERAL PURPOSE FLOOR DRAIN 2" X 3" PVC OR ABS CONNECTION	25
FD2202 GENERAL PURPOSE FLOOR DRAIN 3" X 4" PVC OR ABS CONNECTION	26
FD2210 ADJUSTABLE FLOOR DRAIN	21
FD2220 MEDIUM-DUTY FLOOR DRAIN	26

FD2240 WOOD DECK DRAIN CAST IRON	~~
NO-HUB CONNECTION	22
FD2254 SHOWER DRAIN - ROUND	27
FD2254 SHOWER DRAIN – SQUARE	28
FD2260 SHOWER STALL DRAIN	29
FD2270 SOLVENT WELD SHOWER STALL DRAIN	29
FD2275 BRASS NO-CAULK SHOWER STALL DRAIN	30
FD2275 PVC OR ABS NO-CAULK SHOWER STALL DRAIN	30
FD2283 SQUARE TOP DECORATIVE FLOOR DRAIN	22
FD2330 HEAVY-DUTY ADJUSTABLE FLOOR DRAIN	22
FD2340 MEDIUM-DUTY ADJUSTABLE FLOOR DRAIN	23
FD2350 HEAVY-DUTY FLOOR DRAIN	23
FD2360 LARGE CAPACITY FLOOR DRAIN	24
FD2375 12" X 12" A.R.E. FLOOR SINK –	
6" SUMP DEPTH	33
FD2376 12" X 12" A.R.E. FLOOR SINK -	
8" SUMP DEPTH	33
FD2377 12" X 12" A.R.E. FLOOR SINK –	74
10" SUMP DEPTH	34
FD2378 8" X 8" A.R.E. FLOOR SINK – 6" Sump Depth	34
FD2380 6" X 6" BELL TRAP DRAIN	31
FD2381 9" X 9" BELL TRAP DRAIN	31
FS8 PVC FLOOR SINK	32
FS12 PVC FLOOR SINK	32
GT2700-EXT GREASE INTERCEPTOR EXTENSIONS – 6"	
GT2700 GREASE INTERCEPTOR	62
GT2701 LOW PROFILE GREASE INTERCEPTOR	63
GT2702-6-EXT	64
GT2702 POLYETHYLENE GREASE INTERCEPTOR	64
JP2210 PVC OR ABS DRAIN ADAPTOR -	• •
USED IN FD2208, FD2209, AND FD2210 MODELS	35
JP2211 PVC OR ABS 3" X 4" DRAIN ADAPTOR -	
USED IN FD2211, FD2212, AND FD2213 MODELS	35
JP2321 LOW PROFILE CAST IRON DRAIN ADAPTOR	70
WITH CLAMPING COLLAR - USED IN MODELS FD2321	50
JP2322 LOW PROFILE CAST IRON DRAIN ADAPTOR – USED IN FD2322 MODELS	36
MS2620 MULTI-PURPOSE SINK	66
MS2624 COUNTERTOP DROP-IN SINK	67
	44
RD2130 CAST IRON, COMBINATION ROOF DRAIN	•••
	44
RD2150 REPLACEMENT ROOF DRAIN	45
RD2190 UNIVERSAL MEMBRANE CLAMP KIT	45
TP2923 TRAP SEAL PRIMER	70
TS2900 TRAP STANDARD	70
UF2970 HORIZONTAL URINAL FLANGE KIT	73
UF2971 SPIGOT FIT URINAL FLANGE KIT	73
UF2972 RADIALLY ADJUSTABLE URINAL FLANGE KIT	73
WH2950-XL LEAD-FREE WATER HAMMER ARRESTOR	71
WM2960 WASHING MACHINE VALVE	72
WM2961 ENCASED WASHING MACHINE VALVE	72

Z843M1 SERVICE SINK FAUCET	66
Z1320-CXL-BFP LEAD-FREE ECOLOTROL	
WALL HYDRANT	48
Z1320-CXL LEAD-FREE ECOLOTROL WALL HYDRANT	48
Z1320-CXL/Z1320-CXL-BFP/Z1321-CXL – REPAIR KIT	58
Z1321-CXL LEAD-FREE ECOLOTROL WALL HYDRANT	49
Z1330-C-BFP MODERATE CLIMATE ECOLOTROL	F 0
WALL HYDRANT	50
Z1330-C MODERATE CLIMATE ECOLOTROL WALL HYDRANT	49
Z1330-C/Z1330-C-BFP/Z1333-C – REPAIR KIT	58
Z1333-C MODERATE CLIMATE ECOLOTROL	50
WALL HYDRANT	50
Z1341 WALL FAUCET BOX	51
Z1341XL LEAD-FREE WALL FAUCET	51
Z1341XL/Z1343 REPAIR KIT	59
Z1343 LAWN FAUCET	52
Z1344 WALL FAUCET	52
Z1345 REPAIR KIT	59
Z1345 WALL FAUCET	53
Z1346 WALL FAUCET	54
Z1348-BFP WALL FAUCET	55
Z1348 REPAIR KIT	59
Z1349 NARROW WALL HYDRANT	55
Z1350 REPAIR KIT	60
Z1361 ENCASED GROUND HYDRANT	56
Z1361 REPAIR KIT	60
Z1391 POST HYDRANT	56
Z1396XL LEAD-FREE YARD HYDRANT	57
Z1396XL REPAIR KIT	60
Z1399-HG HYDRANT GUARD	57
Z1399-HGS HYDRANT GUARD STEM	57
Z1399XL-BFP LEAD-FREE BACKFLOW PREVENTER	57
Z1399XL-VB VACUUM BREAKER	58
Z1996 MOP SERVICE BASIN	67

PRICE AND TERMS OF PAYMENT

Terms are net, payable 30 days from date of invoice. Zurn Credit must be identified of potential pricing errors within 30 days of invoice date. Shortage claims must be reported within 10 working days of receiving product to your local Zurn Rep or Zurn Customer Care. All pricing in U.S. currency. The Buyer shall pay all sales, consumers, or other applicable taxes. A 1-1/2% monthly (18% annual) service charge will be added to the outstanding balance of all past due invoices.

Minimum invoice \$250.00. Zurn Industries, LLC ("Zurn") reserves the right to apply a minimum order charge in order to meet the \$250.00 minimum invoice requirement. All orders are subject to credit approval by the Zurn Credit Department prior to the acceptance of an order. Orders may be refused, delivery may be withheld, or shipment stopped in transit without any liability on Zurn's part at Zurn's sole discretion based upon Buyer's credit worthiness as determined by Zurn.

FREIGHT

All sales are F.O.B. seller's location. Zurn will allow full freight allowance when any of the following conditions are met: 1) Plumbing Fixtures only orders totaling \$10,000 or more; 2) Zurn One Systems orders of \$7,500 or more; 3) Any combination of Linear Drainage and/or Stainless Drains orders of \$5,000 or more; 4) Any combination of Specification Drainage, Finish Plumbing, and/or Zurn Wilkins of \$5,000 or more; 5) Commercial Drainage only orders of \$3,500 or more; 6) PEX orders of \$3,000 or more. This full freight allowance applies when the shipment is within the continental United States and has a single destination of a Buyer's standard address or job location. Routing of shipment shall be determined at the sole discretion of Zurn. Shipping dates are estimates and time of delivery shall not be of the essence of this sale contract. Under no circumstances will the Seller have any responsibility on account of any delays in manufacture, transportation, or otherwise. Terms of Export Shipment on application.

NOTE: Shipments in excess of 90" long or 3,000 lbs may be subject to additional charges, and shall be defined as an oversized and/or overweight product and Zurn's standard FFA terms may not apply. Please contact our Customer Service Department for guidance on potential additional shipping charges. This new policy supersedes any existing agreements.

These charges and restrictions apply in addition to Zurn standard terms and conditions for sale unless otherwise agreed upon by the parties.

LIMITED WARRANTY

Zurn goods sold hereunder are warranted to be free from defects in material and factory workmanship for the period of time from the date of purchase: AquaVantage® Flush Valves, AquaFlush® Flush Valves, Commercial Fixtures, Faucets, Showers, and Tubular Brass: three years; Chemical Drainage, Linear Drainage, Commercial Drainage, Specification Drainage, Zurn Wilkins, and Flush Valve, Faucets, and Tubular Brass decorative finishes: one year; PHIX® Cartridge: ten years; FOG-ceptor®: thirty years. Where permitted by law, **THE IMPLIED WARRANTY OF MERCHANTABILITY IS LIMITED TO THE ABOVE IDENTIFIED PERIOD OF TIME AND SHALL BE LIMITED SOLELY TO THE REPLACEMENT OF THE DEFECTIVE GOODS.** A damaged/broken test cock or ball valve is not considered defective. Please

contact Zurn Customer Care for assistance.

Zurn will replace goods at no cost that prove defective provided Zurn is notified in writing of such defect and the goods are returned prepaid at the specified Zurn location with evidence that they have been properly maintained and used in accordance with instructions. **ZURN SHALL NOT BE RESPONSIBLE FOR ANY LABOR CHARGES OR ANY LOSS, INJURY, OR DAMAGES WHATSOEVER, INCLUDING, BUT NOT LIMITED TO, INCIDENTAL OR CONSEQUENTIAL DAMAGES.** The sole and exclusive remedy shall be limited to the replacement of the defective goods. Before installation and use, the purchaser shall determine the suitability of the product for his intended use and the purchaser assumes all risk and liability whatever in the connection therewith. All weights stated in Zurn catalogs and lists are approximate and are not guaranteed.

RETURNED GOODS

Standard cataloged material may be returned only with the written permission of Zurn. Returned goods are subject to a 25% restocking charge of total saleable material returned, plus the cost of reconditioning, if necessary, to make material sellable. Transportation charges are the responsibility of the Buyer. Credit allowance will be in the form of merchandise credit only - not cash credit. The value of the return must total at least \$100.00 to qualify for credit allowance. No credit will be allowed for parts unless originally ordered and invoiced as parts. No credit will be allowed for discontinued or made-to-order items. Items that have been specially made are not subject to return or cancellation except by special negotiation. Material must be returned within one year of invoice date for credit to be issued for Commercial Fixtures, Flush Valve Products, Specification Drainage, Tubular Brass, Zurn Wilkins, Chemical Drainage, Linear Drainage, and Commercial Drainage. No credit is allowed for Linear Drainage products that have been cut and Specification Drainage product with auxiliary tappings. Flush Valve material over one year old will be subject to a 50% handling charge. Flush Valve material over five years old will not be accepted. Commercial Drainage and Specification Drainage galvanized material will be credited at value of Dura-Coated cast iron, and chrome-plated at value of bronze. Zurn Wilkins damaged/broken test cocks or ball valves are not considered defective.

ILLUSTRATIONS OF TYPICAL INSTALLATIONS

The typical installations for various products found in each product section are intended to illustrate the products and potential options for the use of these products. Under no circumstances are they to be construed as recommended installation procedures. Consult local codes and project specifications for proper installation instructions.

SHORTAGE/DAMAGE CLAIMS

Notification of material shortages or incorrect filling of orders must be made to Zurn within 10 days of receipt. No claims over three months old will be honored. Buyer agrees to make all complaints for damage in transit or "short count" directly to the carrier; before the contents are unloaded have the carrier agent's acknowledgment of such damage noted on the bill of lading and to present to the carrier its agent's acknowledgment of such damaged material with formal claim covering said damage.

GENERAL

Zurn reserves the right to make changes in design or equipment of any item or product without incurring any obligation on previously sold items, and to discontinue items at any time, without notice. Possession of this Catalog or other sales literature is not to be construed as an offer to sell. All orders are subject to acceptance by Zurn. Catalog printed in U.S.A.

Zurn flush valves are designed to comply with Army Corp of Engineers and Naval guide specifications, Military Specification MIL.V.29193 and Federal Specification WWP541.

Zurn flush valves comply with the following standards: ASME A112.18.1/CSA B125.1, A112.19.5, A112.19.2, A112.19.6, ASSE 1037 and 101 are listed by the following agencies: Canadian Standards, IAPMO/UPC/CUPC, and CSA 125.3. Zurn flush valves are manufactured from dezincification resistant alloys. For additional compliances, contact Zurn Industries, LLC, Finish Plumbing Operation, or 1-800-997-3876.

Zurn is not responsible for typographical errors. The contents of this guide are subject to revision without notice.

© 2022 Zurn Industries, LLC Items in this guide may be covered by U.S. and foreign Patents and Patents Pending. Registered Trademarks.



ZURN INDUSTRIES, LLC Commercial Drainage Operation 1801 Pittsburgh Avenue, Erie, PA 16502, 855.663.9876 In Canada: ZURN INDUSTRIES LIMITED 7900 Goreway Drive, Unit 10, Brampton, Ontario L6T 5W6, 877.892.5216 Form No. 230-001, 11/21