

Model Z5006.02

Sundara® Tide Double Basin Hand Washing System



PATENT(S) PENDING

Product Description

Designed for modern commercial restrooms, the Sundara system delivers a superior user experience in both form and function. Crafted by world-class industrial designers Sundara combines seamless basin designs with curated faucets and soap dispensers, delivering a complete, easy to install hand washing solution.

Architect/Engineer Specification

Sundara® Tide double basin lavatory system manufactured by Zurn Industries. Lavatory shall be mounted at standard height to conform with ANSI, UFAS, TAS and ADA Accessibility Standards. Counter and integral basin to be constructed of Sundara® solid surface pure acrylic resin with aluminum trihydrate and other additives and conform to CSA B45.5/ IAPMO Z124 and IAPMO IGC 156 standards. Shroud enclosure is constructed of satin finished type 304, 18 gage stainless steel. Lavatory is furnished complete with 0.5 gpm spray aerator faucet (specify model in sensor or manual) and optional liquid soap dispenser (specify model), ½" quarter turn supply stops, 3/8" flexible supply risers, chrome 1 ½" tail piece, and chrome 1 ½" p-trap for complete system operation.

Product Features

- Sundara® engineered solid surface
- · Available in multiple colors
- Matched soap and faucet options
- · Stainless steel shroud, vandal resistant and easy to install
- Non-splash basin design
- Left or right side integrated soap hole
- Zurn One orders include all required components for installation and Z8700 series P trap along with Z8802 series supply stops with 16" flexible supplies
- Provided with chrome finish faucet, soap dispenser and grid drain. Available in alternate finishes
- · Provided with mounting bracket and wall bracket with necessary hardware for ease of installation
- Integral overflow

Standards Compliance

- ADA Compliant
- Lead Free Compliant
- NSF/ANSI 61-9 (applicable to Faucet)
- Texas Accessibility Standard (TAS)



Conforms to:

- ASME A112.18.1/CSA B125.1
- ASME A112.18.2/CSA B125.2 (applicable to Waste Fitting)
- ASME A112.6.1M (applicable to Carrier)
- CSA B45.5 / Z124
- IGC 156

Meets the American Disabilities Guidelines and ANSI A117.1 requirements when lavatory is installed 34" [864mm] from finished floor.

In Canada - Consult local codes and standards.

All dimensions and specifications are subject to change without notice.





Model Z5006.02

Sundara® Tide Double Basin Hand Washing System

Faucet (must se	lect one)					
Sensor Faucet			Manual Faucet			
9		1				
Z6950-XL-F	Z6951-XL-F	Z6953-XL-F	Z7440-XL-FC	Z81000-XL-3M	Z81101-XL-3M	
		20	J.	Ţ		
Z6954-XL-F	Z6955-XL-F	Z6956-XL-F	Z81104-XL-3M	Z812B4-XL-3F	Z86100-XL-3M	
Sensor Faucet Pow						
-HW6 : Hardwired Power Converter -LL : "10 Year Battery" -Long Life			700500 \// 014			
Sensor Faucet Mixir			Z86500-XL-3M			
	erature Mixing Valve erature Mixing Valve for	or Single Faucet				
Soap Dispense	r (must select one)				
Sensor Soap Dispenser			Manual Soap Dispen	ser		
R	65	- 8	H			
Z6950-SD	Z6951-SD	Z6953-SD	Z86100-SD			
	57		Position (For Manual	•		
			Left	Right	No Soap Hole	
Z6954-SD	Z6956-SD					
Position (For Senso Left	r Only) Right	No Soap Hole				
Alternate Finishes (Applies to sensor operated faucet, corresponding soap and grid drain) BN : Brushed Nickel (01) PN : Polished Nickel (02) PB : Polished Brass (03)		(01) (02) (03)	HighCliffe (04) Sand Storm (05) Alluvium (06)		(02) (03) (02) (03) (05) (06)	

Meets the American Disabilities Guidelines and ANSI A117.1 requirements when lavatory is installed 34" [864mm] from finished floor.

In Canada - Consult local codes and standards.

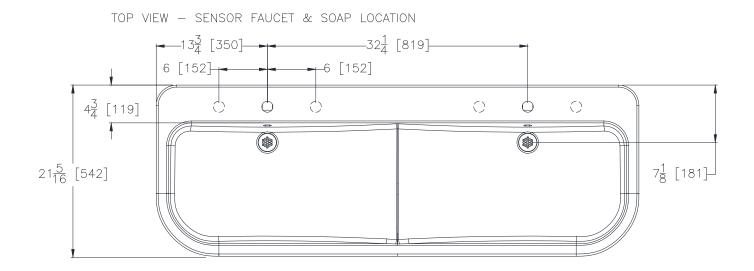
All dimensions and specifications are subject to change without notice.

ZURN INDUSTRIES, LLC 5900 Elwin Buchanan Drive, Sanford, NC U.S.A. 27330, Ph. 1-800-997-3876, Fax 919-775-3541 In Canada: ZURN INDUSTRIES LIMITED 7900 Goreway Drive, Unit 10, Brampton, Ontario L6T 5W6, Ph. 905-405-8272, Fax 905-405-1292

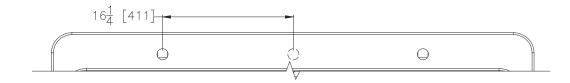
Recommended Hanging Apparatus

Z1240-EZR Sundara lavatory carrier

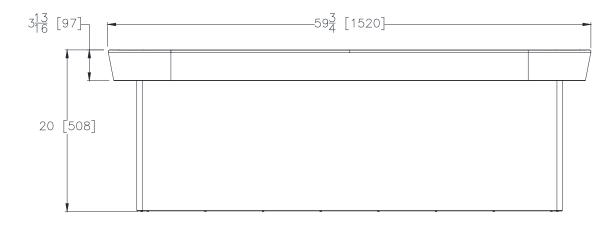




TOP VIEW - MANUAL FAUCET & SHARED SOAP LOCATION



FRONT VIEW



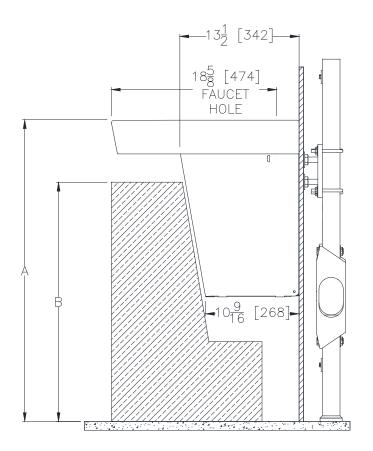
Meets the American Disabilities Guidelines and ANSI A117.1 requirements when lavatory is installed 34" [864mm] from finished floor.

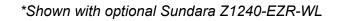
In Canada - Consult local codes and standards.

All dimensions and specifications are subject to change without notice.



SIDE VIEW





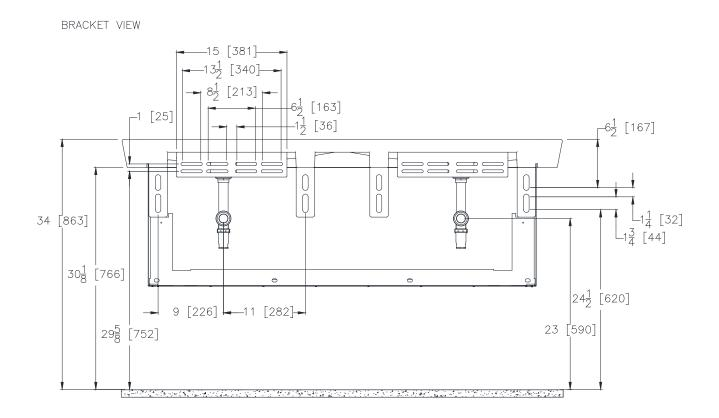
	ADA/TAS Regular Height	TAS Juvenile Height (Children 11-14 years)	ADA Juvenile Height (Children 6-12 years)	CSA Regular Height	OBC Regular Height
Α	34"(863mm)	32"(812mm)	31"(787mm)	32 1/4 (820mm)	33"(838mm)
В	27"(686mm)	28"(712mm)	24"(610mm)	26 13/16"(680mm)	27"(686mm)

Meets the American Disabilities Guidelines and ANSI A117.1 requirements when lavatory is installed 34" [864mm] from finished floor.

In Canada - Consult local codes and standards.

All dimensions and specifications are subject to change without notice.





Meets the American Disabilities Guidelines and ANSI A117.1 requirements when lavatory is installed 34" [864mm] from finished floor.

In Canada - Consult local codes and standards.

All dimensions and specifications are subject to change without notice.