

Model 500XL3FBP

Flanged Water Pressure Reducing Valve with Integral By-pass Check Valve

Application

Zurn Wilkins model 500XL3 is designed for installation on potable water lines to reduce high inlet pressure to a lower outlet pressure. The patented integral venturi enables the valve to have best-in-class flow performance. The high flow capacity makes this device most suitable for commercial plumbing systems and Industrial water lines. The balanced piston design enables the pressure reducing valve to react in a smooth and responsive manner to changes in system flow demand, while at the same time, providing protection from inlet pressure changes. Includes a removable cartridge and corrosion resistant materials. Body is drilled, tapped, and plugged to accept integral low flow by-pass kit (Model 1-500XL3BPK)

Standards Compliance

- · ASSE® Listed 1003
- · cUPC® Listed
- · CSA® Certified
- Meets the requirements of NSF/ANSI/CAN 61 & 372

Materials

Main valve body
Bell housing
Cast bronze ASTM B806
Cast bronze ASTM B584
Fasteners
Stainless steel, 300 Series
Stem
Stainless steel, 300 Series
Low lead cast bronze ASTM B806
Elastomers
Buna Nitrile (FDA approved)

EPDM (FDA approved)
Chrome Silicon, Epoxy Coated

Cartridge Noryl™

Features

Springs

Sizes: 2 1/2", 3"

Maximum working water pressure

Maximum working water temperature

Reduced pressure range
Factory preset
End connections (flanged)

Maximum working water pressure

140° F

25 psi to 75 psi

50 psi

ANSI B16.24

Class 150

Tapped and plugged for gauge (1/4 NPT)





Options

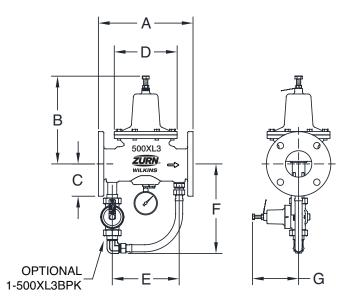
(Suffixes can be combined)

- $\hfill\Box$ HR \hfill spring range is 75-125 psi, factory set at 85 psi
- ☐ Y flanged "Y" strainer with epoxy coated ductile iron
- ☐ G with gauge

Accessories

- □ Repair kit
- ☐ 1-500XL3BPK or 1-500XL3HRBPK (used with 2-1/2" or 3" 500XL3FBP)
- ☐ 1-500XL3DUBP & 1-500XL3DUHRBP (used with 2-1/2" or 3" 500XL3)

*To be plumbed in parallel, fittings not included



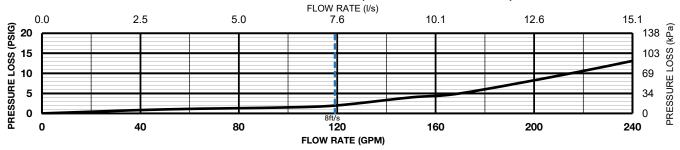
Dimensions & Weights (do not include pkg.)

SIZE			DIMENSIONS (approximate)									WEIGHT		
SIZ		CONNECTIONS	A		В		С		D _.		E		WEIGHT	
in.	mm		in.	mm	in.	mm	in.	mm	in.	mm	in.	mm	lbs.	kg.
2 1/2	65	FLANGED	10 3/8	264	10 1/4	260	2 5/8	67	7 5/16	186	7 25/32	198	36	16.3
3	80	FLANGED	11	279	10 1/4	260	2 13/16	71	7 5/16	186	7 25/32	198	41.1	18.6

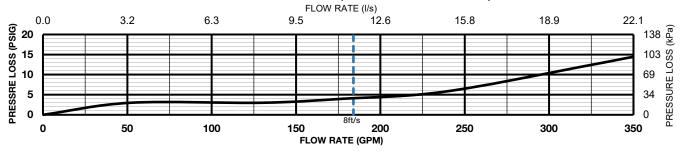
OPTIONAL 1-500XL3BPK									
F		G							
in.	mm	in.	mm						
11 5/16	287	5 3/8	137						
11 11/16	297	5 3/8	137						

Flow curves are based on a 50 psi pressure differential per ASSE 1003 capacity test

2-1/2" MODEL 500XL3FBP (STANDARD AND METRIC)

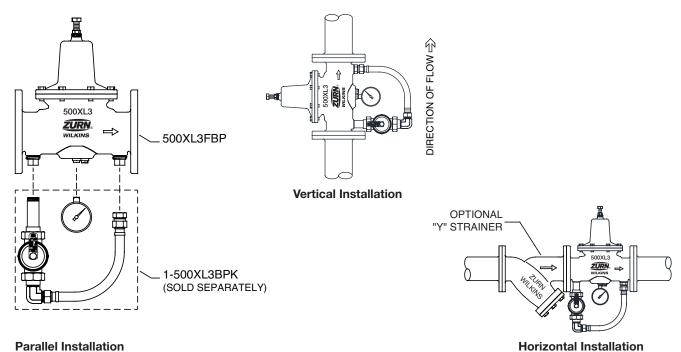


3" MODEL 500XL3FBP (STANDARD AND METRIC)



Typical Installation

Local codes shall govern installation requirements. Unless otherwise specified, the assembly shall be installed in accordance with the manufacturers' instructions and the latest edition of the Uniform Plumbing Code. The assembly shall be installed with sufficient side clearance for testing and maintenance. The Model 500XL3FBP may be installed in any position. Multiple installations, in series (back to back) are recommended for wide demand variations or where the desired pressure reduction is more than 3 to 1 (ie: 150 psi inlet reduced to 50 psi outlet). CAUTION: Anytime a reducing valve is adjusted, a pressure gauge must be used downstream to verify correct pressure setting. Do not bottom adjustment bolt on bell housing.



Specifications

The Pressure Reducing Valve shall be certified to NSF/ANSI/CAN 61 & 372, consisting of a low lead silicon bronze body and silicon bronze bell housing, and a bolt to adjust the downstream pressure. The bronze bell housing shall be affixed to the body with stainless steel bolts. The assembly shall be of the balanced piston design and shall reduce pressure in both flow and no-flow conditions with integral venturi for improved flow performance. The assembly shall be accessible for maintenance without having to remove the body from the line. Shall include a removable cartridge and corrosion resistant materials. The Pressure Reducing Valve shall be tapped and plugged to accept a Model 1-500XL3BPK low flow by-pass kit. The Pressure Reducing Valve shall be a ZURN WILKINS Model 500XL3FBP.