



TAG \_\_\_\_\_

#### ARCHITECTURAL & ENGINEERING SPECIFICATION

**Zurn Connected Faucets** transmit data 24/7 to the Zurn plumbSMART™ web portal and mobile app. Proactively monitor your faucet activations and water usage, receive real-time alerts for preset high and low usage parameters, and access system data for trends and predictive maintenance anytime and anywhere.

**Zurn AquaSense\* Sensor Faucets** are ideal for high-use applications where durability and hands-free operation are necessary. ADA compliant, polished chrome-plated cast brass sensor faucet with infrared proximity sensor for retrofit and new construction. Unit is furnished with a standard 0.5 GPM aerator, and mounting hardware.

Zurn Lead Free products (-XL) is the line of durable, high quality brass faucets and fixtures that are designed and manufactured to comply with Section 1417 of the Safe Drinking Water Act (SDWA) which mandates the weighted average lead content of no more than 0.25% of the wetted surface.

#### **PRODUCT FEATURES**

# plumbSMART™ Portal

- Know water consumption
- Track uses per fixture
- · Receive real-time alerts
- Manage maintenance tasks
- Receive insights on your data

#### SENSOR FAUCET

- · Time-out
- · Line purge
- Occupant detection
- Chrome-plated cast brass spout
- · In-line filter
- Inlet for a 1/2"[13] ball riser

# TECHNICAL SPECIFICATION

#### CONNECTED ENDPOINT

- Mounts under the sink deck
- Communicates wirelessly to Zurn gateway
- · Connects to faucet Sensor and electronics module

# **ZURN GATEWAY**

- Communicates via Ethernet or LTE
- · Works with all Zurn connected devices
- Connects all endpoints up to 1,000 ft radius
- After purchase request your gateway at: <u>zurn.com/plumbsmart-gateway</u>

or Call 1-844-987-6737



# COMPLIANCE AND CERTIFICATION

- Complies with ASME A112.18.1 / CSA B125.1
- ADA Compliant
- Lead Free Compliant

Meets the American Disabilities Guidelines and ANSI A117.1 requirements when installed according to these requirements. In Canada - Consult local codes and standards.



This device is WaterSense labeled when used with the appropriate flow rate and certified for residential and private restrooms.

# POWER SUPPLY CHOICES (SOLD SEPARATELY)

-HW6 Hardwired Power Converter

# **OPTIONAL POWER SUPPLY ACCESSORIES**

-CWB Connector Wire for Hardwire Install (7 ft)

-MJ Mini Junction Box

NOTE: For Hardwire applications furnish P6000-HW6 power converter. Order P6000-HW6 power converter separately.

The P6000-HW6 and P6000-MJ will power up to 8 sensor faucets.

Rev. F | Date: 11/16/23 | C.N. No. 145618 | Prod./Dwg. No. SS Z6920-XL-W1





## **AERATOR OPTIONS**

	FLOWRATE GPM [LPM]	VANDAL RESISTANT	WATERSENSE	OUTLET TYPE	
-Е	1.5 [5.7]	<b>(</b>	<b>③</b>	Aerator Spray Laminar Laminar	
-F	0.5 [1.9]	<b>②</b>			
-J	1.5 [5.7]	<b>(</b>	<b>②</b>		
-К	1.0 [3.8]	<b>②</b>	<b>②</b>		
-L	1.0 [3.8]	<b>(</b>	<b>②</b>	Aerator	
-М	0.35 [1.3]	<b>⊘</b>		Spray	
-N	0.5 [1.9]	<b>②</b>		Laminar	

# **SUFFIX OPTIONS**

-ADM	Above Deck Mixer		
-ADM-1	Above Deck Mixer with 4"[102] Cover Plate		
-ADM-2	Above Deck Mixer with 8"[203] Cover Plate		
-CP4	Cover Plate 4"[102] Centers		
-CP8	Cover Plate 8"[203] Centers		
-H4	Wrist Blade handle for ADM		
-MV	Temperature Mixing Valve		
-SH	Supply Hoses for Mixing Valve		
-TMV-1	Thermostatic Mixing Valve for Single Faucets		

# GATEWAY OPTIONS (REQUIRED & SOLD SEPARATELY)

-LTE ZGW-LORA-W1-LTE
-Ethernet ZGW-LORA-W1-ETH

NOTE:  $plumbSMART^m$  is free-to-connect to a basic plan with an option to upgrade to a premium plan.

NOTE: LTE charges will apply to basic plan.

ARCHITECTURAL & ENGINEERING APPROVAL

The information contained in this document is subject to change without notice.

Please contact Zurn for most up to date information.

# ZURN.

# CONNECTED HARDWIRE POWERED GOOSENECK SENSOR FAUCET

Z6920-XL-W1

TAC		
TAG		

#### **HOW IT WORKS**

Integrated sensors continuously monitor faucet activations and water usage. This data is transmitted to the Zurn gateway via LoRa communication. The Zurn gateway passes the data into the Zurn cloud where the data is enriched and presented in the plumbSMART web portal and mobile app. Facilities managers and/or maintenance personnel can view all data and trends in the plumbSMART™ portal and may opt to receive real-time alerts via email, text message and/or push notifications if any of these readings exceed customizable parameters for high hourly or daily usage levels. All notifications and alert parameters are adjustable via the plumbSMART™ portal. A maintenance planning tool and data insights hub are available in plumbSMART. For more information, visit <a href="https://www.zurn.com/innovation-efficiency/plumbSMART">https://www.zurn.com/innovation-efficiency/plumbSMART</a>.

To access the plumbSMART™ portal, a Zurn Gateway must be installed within 1,000 feet of the connected product, and connected products must be registered in the Zurn plumbSMART™ portal. A single Zurn Gateway can be used to connect hundreds of Zurn connected plumbing products.

## CONNECTING TO THE plumbSMART™ PORTAL

- Visit <u>www.zurn.com/plumbSMART-connect</u> to save time and money on your installation. You can also call us at 844-987-6737
- 2. Provide the serial number and contact name, email address, and basic information about the installation site.
- 3. We will activate your plumbSMART™ account, set up your enterprise, and give you guidance on how to register each connected product as you install it.
- 4. We will send a confirmation email with a link, or you can go to <u>plumbsmart.zurn.com</u> to log into your plumbSMART™ account for the first time.
- 5. Add other users and installers to your plumbSMART™ account.
- 6. Make sure you and/or your installers have the plumbSMART™ mobile app, which you can download from the iPhone App Store or Google Play.
- 7. Using the mobile app, scan or enter the serial number to register and locate each connected plumbing product as you install it.
- 8. Watch the how-to videos in the plumbSMART™ portal's support section if you get stuck, or call us at 844-987-6737 for support.





Rev. F | Date: 11/16/23 | C.N. No. 145618 | Prod./Dwg. No. SS Z6920-XL-W1



TAG \_\_\_\_


#### TYPICAL Z6920-XL-W1

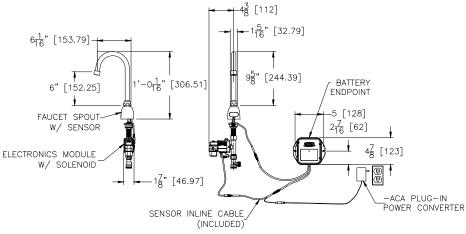
#### **AquaSense Hardwire Powered Faucet**

NOTE: Recommended through hole diameter to properly mount the

spout/shank is 1-1/8" to 1-1/4".

NOTE: Battery endpoint needs to be within 2 ft radius of faucet.



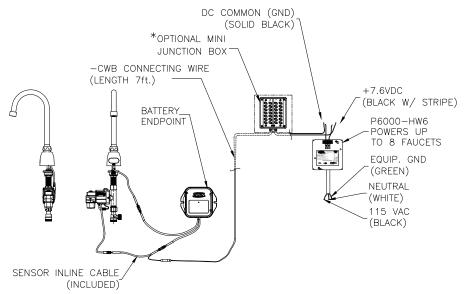


# TYPICAL Z6920-XL-W1-CWB

# **AquaSense Hardwire Powered Faucet**

NOTE: Must use either ZURN P6000-HW6 hardwire power converter or ZURN P6000-ACA plug-in power converter to ensure proper operation. Using a power converter other than ZURN may result in operation malfunction or unit failure.

NOTE: Battery endpoint needs to be within 2 ft radius of faucet.



OPTIONAL:

\* Optional -MJ mini junction box for connecting up to 8 faucets.

Rev. F | Date: 11/16/23 | C.N. No. 145618 | Prod./Dwg. No. SS Z6920-XL-W1