

Model 450DA

Double Check Detector Assembly

Application

Designed for installation on water lines in fire protection systems to protect against both backsiphonage and backpressure of polluted water into the potable water supply. Assembly shall provide protection where a potential health hazard does not exist.

Standards Compliance

(Unless otherwise noted, applies to sizes 4" thru 10")

- ASSE® Listed 1048
- CSA® Certified B64.5 (4" & 6")
- · AWWA Compliant C 510, and C550
- UL® Classified
- · C-UL® Classified
- FM® Approved
- NYC MEA 26-00-M VOL 3
- Approved by the Foundation for Cross Connection Control and Hydraulic Research at the University of Southern California
- Meets the requirements of NSF/ANSI/CAN 61*
 *(0.25% MAX. WEIGHTED AVERAGE LEAD CONTENT)

Materials

Main valve body
Access covers
Coatings
Ductile Iron ASTM A 536 Grade 4
Ductile Iron ASTM A 536 Grade 4
FDA Approved fusion epoxy finish
Stainless Steel, 300 Series

Elastomers EPDM (FDA approved)
Buna Nitrile (FDA approved)

Polymers NORYL™

Springs Stainless Steel, 300 series

Features

Sizes: 4", 6", 8", 10"

Maximum working water pressure

Maximum working water temperature

140°F

Hydrostatic test pressure

350 PSI

Find connections (Grouved for steel)

End connections (Grooved for steel)

AWWA C606

(Flanged) ANSI B16.42 Class 150

LEAD FREE NSF/ANSI/CAN 61

Options

(Suffixes can be combined)

- □ with OS & Y gate valves (standard)
- ☐ L less shut-off valves (grooved body connections)
- ☐ LM less water meter
- □ with gpm meter (standard)
- ☐ CFM with cu ft/min meter
- ☐ G with groove end gate valves
- ☐ FG with flanged inlet gate connection and grooved

outlet gate connection

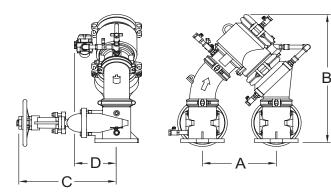
- $\hfill \square$ FSC with epoxy coated wye type strainer (flanged only)
- ☐ BG with grooved end butterfly valves with integral supervisory switches
- ☐ BF with flanged end butterfly valves with integral
- ☐ supervisory switches
- □ PI with Post Indicator Gate Valve

Accessories

- ☐ Repair kit (rubber only)
- ☐ Thermal expansion tank (Model XT)
- ☐ Valve setter (Model FLS or MJS or MJFS)
- ☐ Gate valve tamper switch (OSY-40)
- □ QT-SET Quick Test Fitting Set

Dimensions & Weights (do not include pkg.)

		WEIGHT										
MODEL 450DA SIZE		LESS SHUTOFF VALVES		OS&Y GATE (GXF)		OS&Y GATE (GXG)		WITH BFLY (GXF)		WITH BFLY (GXG)		
in.	mm	lbs.	kg	lbs.	kg	lbs.	kg	lbs.	kg	lbs.	kg	
4	100	105	48	295	134	271	123	175	79	153	69	
6	150	174	79	474	215	452	205	278	126	248	112	
8	200	402	182	878	398	824	374	592	269	546	248	
10	250	420	191	1076	488	1018	462	694	315	636	288	



		DIMENSIONS (approximate)															
MODEL 450DA SIZE		А		B WITH GATE VALVES			B WITH BFLY LESS VALVES VAI					C OS&Y CLOSED		C WITH BFLY VALVES		D	
in.	mm	in.	mm	in.	mm	in.	mm	in.	mm	in.	mm	in.	mm	in.	mm	in.	mm
4	100	18 5/16	465	30	762	27 3/4	705	21	533	22 3/4	578	18 1/4	460	9	229	8	203
6	150	18 11/16	475	35 1/2	902	32 1/8	816	25	635	30 1/8	765	23 3/4	603	10 1/4	260	10	254
8	200	29	737	46	1168	42 9/16	1081	34 7/16	845	37 3/4	959	29 1/4	743	12	305	13	330
10	250	29	737	47 1/2	1207	47 1/2	1207	34 7/16	845	45 3/4	1162	35 3/8	899	13	330	13	330

Zurn Industries, LLC | Wilkins

www.zurn.com

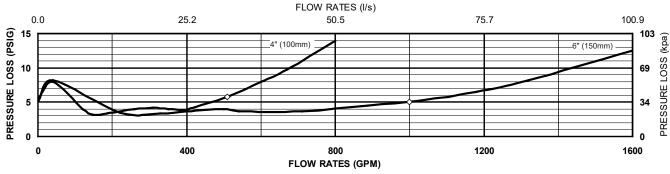
1747 Commerce Way, Paso Robles, CA U.S.A. 93446 Ph. 855-663-9876, Fax 805-238-5766

In Canada | Zurn Industries Limited

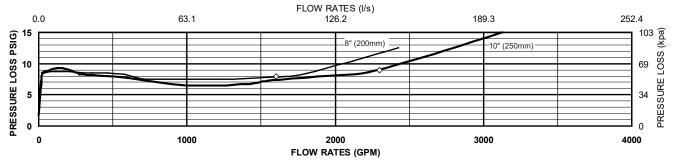
7900 Goreway Drive, Unit 10, Brampton, Ontario L6T 5W6, 877-892-5216

Rev. J Date: 12/22 Document No. BF-450DA Product No. Model 450DA Patent zurn.com/patents

MODEL 450DA 4" & 6" (STANDARD & METRIC)



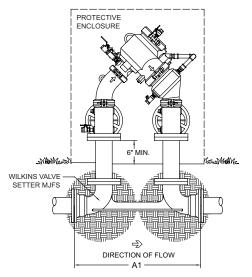
MODEL 450DA 8" & 10" (STANDARD & METRIC)



Typical Installation

Local codes shall govern installation requirements. To be installed in accordance with the manufacturer's instructions and the latest edition of the Uniform Plumbing Code. Unless otherwise specified, the assembly shall be mounted above adequate drains with sufficient side clearance for testing and maintenance. The installation shall be made so that no part of the unit can be submerged.

Capacity thru Schedule 40 Pipe (GPM)									
Pipe size	5 ft/sec	7.5 ft/sec	10 ft/sec	15 ft/sec					
2 1/2"	75	112	149	224					
3"	115 173		230	346					
4"	198	298	397	595					
6"	450	675	900	1351					
8"	780	1169	1559	2339					
10"	1229	1843	2458	3687					



OUTDOOR INSTALLATION

		DIMENSIONS (approximate)							
MOD	EL SIZE	A1 SET END END F	TO	A1 SETTER END TO END MJS					
in.	mm	in.	mm	in.	mm				
4	100	31 5/16	795	29.313	745				
6	150	34 3/4	884	32.75	832				
8	200	47	1194	44.625	1133				
10	250	51	1295	47	1194				

Specifications

The Double Check Detector Backflow Preventer shall be certified to NSF/ANSI/CAN 61, ASSE® Listed 1048 and supplied with full port OS & Y gate valves. The main body and access cover shall be epoxy coated ductile iron (ASTM A 536 Grade 4), the seat ring and check valve shall be NORYL™, the stem shall be stainless steel (ASTM A 276) and the seat disc elastomers shall be EPDM. The checks shall be accessible for maintenance without removing the device from the line. The Double Check Detector Backflow Preventer shall be a ZURN WILKINS Model 450DA.