

# Spec • Tran® Specified Civil Transportation Systems


When high volume drainage is needed in applications that require special duty loading such as airports, highways, cargo ports, and rail stations.



Specified transportation drainage systems offer Class A through F load ratings in various sizes to safely and efficiently manage rainwater and contain spills.

### **Features and Benefits**

- Perma-Trench® pre-sloped systems with radiused bottom, transfers rainwater more efficiently than cast-in-place systems
- Z874 offers heavy-duty frame and grate options allow 50,000 lb. to 200,000 lb. heavy dynamic loading
- Use the Hi-Cap® Slotted Drainage System where grating is not an option-integral mechanical joint connections eliminate added time and expense of external coupling systems
- 4 corner lock down grates have several grating options from ADA heel proof to FAA rated with load capabilities up to 200,000 lb.
- Perma-Trench® is constructed of high density polyethelene with a Manning's coefficient of .10
- Made in the U.S.A.
- System provides containment of hazardous spills
- Utility trench systems offer dual containment, sub-surface utility passageways while providing surface accessibility for maintenance



# Spec • Tran® Specified Civil Transportation Systems

## Trench Drains

# 12" Throat Opening



**Z874-12** 80" Length Pre-Sloped; HDPE with Steel Angle Frame

## 18" Throat Opening



**Z874-18** 80" Length, Pre-Sloped; HDPE with Steel Angle Frame

# Slot Drains (Hi-Cap)



**Z888-12** 80" Length

**Z888-36** 80" Length



1 3/4'

Three sizes

**Z888-18** 80" Length





available.

**Z889-12,18,36** Cleanout Port For cleanout capabilities within the run.

9-1/4" Throat Opening









INVERT

**Z882** 8" Length Pre-Sloped; HDPE

Z812 10' Length Pre-Sloped; Fiberglass

# 4" Throat Opening

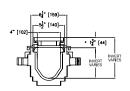






**Z806** 10' Length Pre-Sloped; Fiberglass






**Z886-HR** Two-Piece Ductile Frame and Removable Grate, Pre-Sloped



**Z886-FGF** 80" Length, Pre-Sloped; Class F Ductile Frame and Grate



**Z886-HDD** One-Piece Ductile Frame and Grate, Pre-Sloped

# Utility Trench - Special Duty





**2874-U-HD**Available in medium-duty systems with aluminum frames and covers, or steel covers.

	DIMENSIONS IN INCHES [MM]			
GRATE	A THROAT WIDTH	B MAX. DEPTH	C GRATE WIDTH	D GRATE HEIGHT
Z874-U-4-HD	[102]	22 [559]	[152]	3/4 [19]
Z874-U-9-HD	[229]	22 [559]	12 [305]	1-1/4 [32]
Z874-U-12-HD	12 [305]	30 [762]	17 [432]	1-3/4 [44]
Z874-U-18-HD	18 [457]	30 [762]	23 [584]	1-3/4 [44]
Z874-U-19-HD	19 [483]	30 [762]	24 [610]	1-3/4 [44]
Z874-U-21-HD	21 [533]	30 [762]	27 [686]	1-3/4 [44]

The Z874-U is a neutral, non-sloped utility drain system. Depths of this system may range from 4" to 30".

### Catch Basins







**Z887** 12" x 24" Catch Basin

# 21" Throat Opening





**Z874-21** 80" Length Pre-Sloped; HDPE with Steel Angle Frame

### **Fabrications**

Light rail application showr



Custom fabrications are available upon request for all Zurn Linear Trench systems.

1 to 101<sub>1</sub>

**Z887** 24" x 24" Catch Basin



**Z885** Oil Separator

CAPACITY GALLONS	DIMENSIONS IN INCHES	APPROX. WT.	
	ТОР	HEIGHT	(LBS. [KG])
140	70-1/2 x 35-1/4 [1791 x 895]	30 [762]	328 [149]
200	70-1/2 x 35-1/4 [1791 x 895]	36 [914]	354 [161]
260	70-1/2 x 35-1/4 [1791 x 895]	48 [1219]	382 [173]