## NOTES:

1. FOR GRAVITY APPLICATIONS ONLY.
2. ALL GREEN TURTLE™ UNITS ARE MANUFACTURED WITH FIBERGLASS REINFORCED PLASTICS. PHYSICAL CHARACTERISTICS AND THICKNESS: POLYESTER RESIN AND E GLASS MINIMUM THICKNESS 3/16" WALL AND 5/16" TOP AND BOTTOM BOWLS.
3. ALL UNITS ARE TO BE INSTALLED IN ACCORDANCE WITH THE MANUE FOR THE PROPERTY OF THE PROPERTY

WITH THE MANUFACTURERS INSTALLATION INSTRUCTION.

. STANDARD PIPING IS SCH 40 PVC. 5. EHT 50 - 300 UNITS COME STANDARD WITH 4" INLET

(OTHER CUSTOM SIZES AVAILABLE ON REQUEST).

6. EXTENSION COLLAR TO BE ORDERED TO MEET FINISHED GRADE. CUT ON SITE FOR FINAL ADJUSTMENT AND CAULKED WITH

SIKAFLEX BY CONTRACTOR FOR WATERTIGHT SEAL.

COVERS AVAILABLE FOR H20 TRAFFIC LOADING,

PEDESTRIAN LOADING OR ABOVE GROUND INSTALLATION. CONSULT GREEN TURTLE FOR OTHER SIZES.

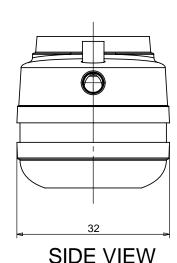
9. 30 YEAR WARRANTY AGAINST LEAKS, AND STRUCTURAL FAILURE.

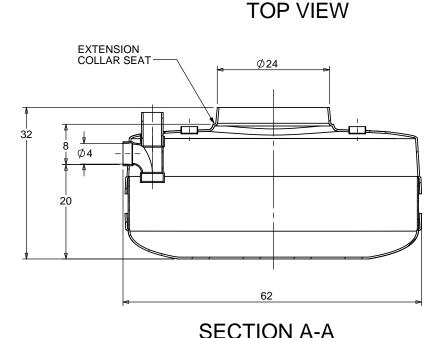
10. U.S. PATENT #5,746,912; CDN PATENT #2,195,822

## SPECIFICATIONS

PIPE SIZE: 4 INCH PVC SCH 40 INSTALLATION: BURIED ACCESSWAY SIZE: 24 INCHES

## OPTIONS





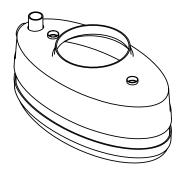
ΦĀ

**ACCESSWAY** 

INLET

Ø3" VENT

PORTS (2)



ISOMETRIC VIEW

