NOTES:

- FOR GRAVITY APPLICATIONS ONLY.
 ALL PROCEPTOR UNITS ARE MANUFACTURED WITH FIBERGLASS REINFORCED PLASTICS. PHYSICAL CHARACTERISTICS AND THICKNESS: POLYESTER RESIN AND E GLASS
- MINIMUM THICKNESS 1/4" WALL AND 3/8" TOP AND BOTTOM BOWLS.

 3. ALL PROCEPTOR UNITS ARE TO BE INSTALLED IN ACCORDANCE
- WITH THE MANUFACTURERS INSTALLATION INSTRUCTION.
- 4. STANDARD PIPING IS SCH. 40 PVC.
 5. GMC/OMC 500 3000 UNITS COME STANDARD WITH 4" INLET AND OUTLET (OTHER PIPE SIZE OPTIONS AVAILABLE ON REQUEST).
 6. EXTENSION COLLAR TO BE ORDERED TO MEET FINISHED GRADE,
- CUT ON SITE FOR FINAL ADJUSTMENT AND CAULKED WITH SIKAFLEX BY CONTRACTOR FOR WATERTIGHT SEAL.
 7. COVERS AVAILABLE FOR H20 TRAFFIC LOADING,

- PEDESTRIAN LOADING OR ABOVE GROUND INSTALLATION.

 8. CONSULT GREEN TURTLE FOR OTHER SIZES.

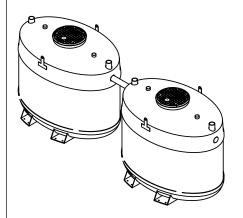
 9. 30 YEAR WARRANTY AGAINST LEAKS, AND STRUCTURAL FAILURE.

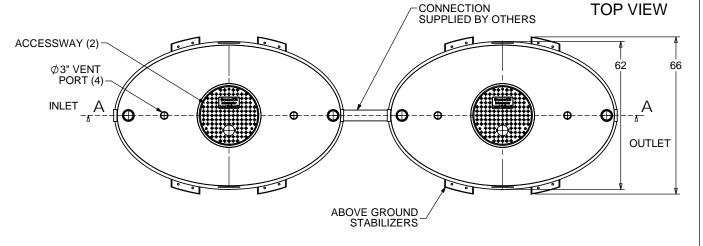
 10. U.S. PATENT #5,746,912; CDN PATENT #2,195,822

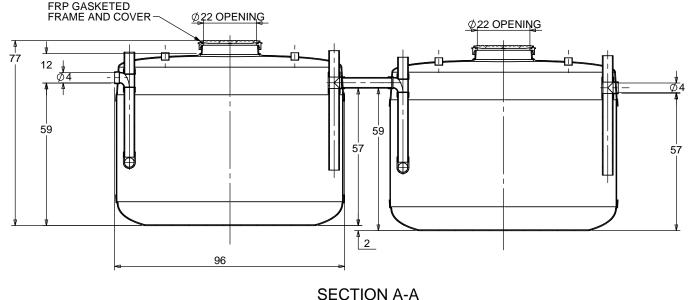
SPECIFICATIONS

PIPE SIZE: 4 INCH PVC SCH 40 INSTALLATION: ABOVE GROUND ACCESSWAY SIZE: 24 INCHES

OPTIONS







2000 GAL 1154 GAL 589 GAL

CONSULT LOCAL AUTHORITIES FOR MINIMUM SIZE OF SEPARATORS

TITLE: PROCEPTOR® OIL SEPARATOR	REV	DATE	DRAWN) HO O O		
OMC 2000(2)	1					Proce		
-	2				_		,	
	3	JUNE 03, 2005	L. SIMKINS					
	4	JANUARY 4, 2007	L. SIMKINS					
PROJECT: WO:	5	NOVEMBER 09, 2009	L. SIMKINS					
TROSECT. WO.	6	MARCH 1, 2012	L. SIMKINS				RL	
LOWER	7	FEB. 22, 2013			4			Λ
NOTES:	8	SEPT. 09, 2014						(B)
	9	APRIL 12, 2016						
	10	MAY 02, 2017		SIZE	DWG.			
	DRA	WN BY: F CHANDLER		Α	ON	1C 2000(2)		-
	DRA	WN DATE 9/14/04		SCAL	E:1:40	DO NOT SCALE	DRAWING	SHEET 1 OF 1

10