

Model 950XL3

Double Check Valve Assembly

Application

Ideal for use where Lead-Free* valves are required. Designed for installation on potable water lines to protect against both backsiphonage and backpressure of polluted water into the potable water supply. Assembly shall provide protection where a potential non-health hazard exists.

Standards Compliance (Horizontal and Vertical)

- ASSE® Listed 1015, Horizontal and Vertical Up
- cUPC® Listed
- CSA® Certified B64.5, Horizontal and Vertical Up
- AWWA Compliant C510
- UL® Classified (less shut-off valves)
- C-UL® Classified
- Approved by the Foundation for Cross Connection Control and Hydraulic Research at the University of Southern California
- Meets the requirements of NSF/ANSI/CAN 61 and 372* *(Less than 0.25% Weighted Average Lead Content)

Materials

Main valve body
Access cover
Low Lead Cast Bronze ASTM B 584
Low Lead Cast Bronze ASTM B 584
Low Lead Cast Bronze ASTM B 584
Fasteners
Stainless Steel, 300 Series
Silicone (FDA Approved)
Buna Nitrile (FDA Approved)

Polvmers Norvl™

Springs Stainless Steel, 300 Series

Ball valve handles Stainless Steel

Features

Sizes: 3/4", 1", 11/4", 11/2", 2"

Minimum working water pressure

Maximum working water pressure

Minimum working water temperature

Maximum working water temperature

Maximum working water temperature

Hydrostatic test pressure

Threaded end connections (FNPT)

20 PSI

175 PSI

33°F

180°F

4NSI B1.20.1











Options

(Suffixes can be combined)

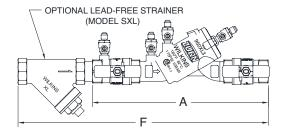
- with full port QT ball valves (standard, 3/4" -2"), and with integral male 45° flare SAE test fitting (standard, 3/4" - 1")
- ☐ FT with integral male 45° flare SAE test fitting (11/4" 2", contact factory for approvals)
- ☐ S with Model SXL lead-free bronze wye type
- \Box U with union ball valves (3/4" 2")

Accessories

- ☐ Repair kits (see repair kit guide for full list)
- ☐ Thermal expansion tank (Model XT)
- ☐ QT-SET Quick Test Fitting Set (1 1/4" 2")

Repair Kit Part Numbers

RK34-950XL3 RK1-950XL3 RK114-950XL3 (11/4" & 11/2") RK2-950XL3





Dimensions & Weights (do not include pkg.)

		DIMENSIONS (approximate)											WEIGHT		
MODE	L SIZE	А		В		С		D		E		F			BALL VES
in.	mm	in.	mm	in.	mm	in.	mm	in.	mm	in.	mm	in.	mm	lbs.	kg
3/4	20	9 15/32	241	1 9/16	42	1 5/16	34	3 3/16	82	11/16	18	14 3/16	358	3.4	1.5
1	25	11 3/4	299	1 15/16	49	1 1/2	39	3 7/16	87	7/8	22	17 9/16	446	5.2	2.4
1 1/4	32	15 1/4	387	2 1/2	64	15/8	42	4 1/4	109	1 3/16	29	20 3/8	518	10.2	4.6
1 1/2	40	15 15/16	405	3 1/16	79	15/8	41	4 5/16	110	1 1/4	33	21 9/16	548	11.9	5.4
2	50	17 11/16	449	3 1/2	89	1 15/16	49	5 1/16	128	15/8	41	24 5/8	626	18.0	8.2

Zurn Water, LLC | Wilkins

1747 Commerce Way, Paso Robles, CA U.S.A. 93446 Ph. 855-663-9876, Fax 805-238-5766

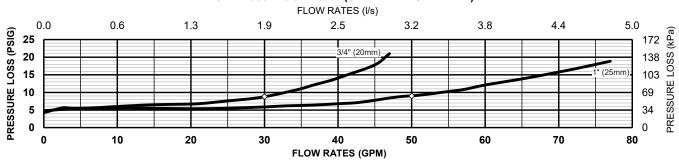
In Canada | Zurn Industries Limited

7900 Goreway Drive, Unit 10, Brampton, Ontario L6T 5W6, 877-892-5216

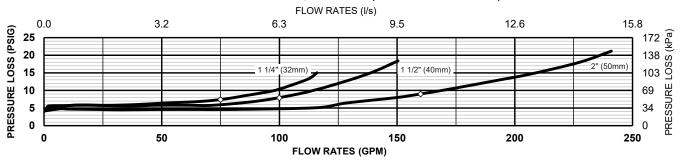
www.zurn.com

Rev. G Date: 4/24 Document No. BF-950XL3 Product No. Model 950XL3 Patent zurn.com/patents

MODEL 950XL3 3/4" & 1" (STANDARD & METRIC)



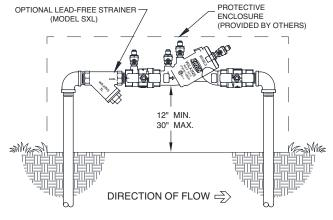
MODEL 950XL3 1 1/4", 1 1/2" & 2" (STANDARD & METRIC)

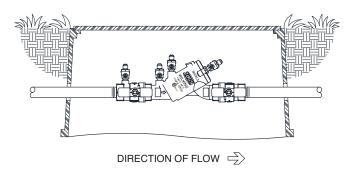


Typical Installation

Local codes shall govern installation requirements. To be installed in accordance with the manufacturer's instructions and the latest edition of the Uniform Plumbing Code. Unless otherwise specified, the assembly shall be mounted at a minimum of 12" (305mm) and a maximum of 30" (762mm) above adequate drains with sufficient side clearance for testing and maintenance. The installation shall be made so that no part of the unit can be submerged.

Capacity thru Schedule 40 Pipe									
Pipe size	5 ft/sec	7.5 ft/sec	10 ft/sec	15 ft/sec					
1/8"	1	1	2	3					
1/4"	2	2	3	5					
3/8"	3	4	6	9					
1/2	5	7	9	14					
3/4"	8	12	17	25					
1"	13	20	27	40					
1 1/4"	23	35	47	70					
1 1/2"	32	48	63	95					
2"	52	78	105	167					





OUTDOOR INSTALLATION

PIT INSTALLATION

Specifications

The Double Check Type Backflow Preventer shall be certified to NSF/ANSI/CAN 61, shall be ASSE Listed 1015, rated to 180°F, and supplied with full port ball valves. The main body and access cover shall be low lead bronze (ASTM B 584), the seat ring and all internal polymers shall be Noryl™ and the seat disc elastomers shall be silicone. The first and second check shall be located at an angle and accessible for maintenance from the top of the device, without removing the device from the line. The checks shall share a single access cover and test cocks shall be accessible from the top of the device. The Double Check Type Backflow Preventer shall be a ZURN WILKINS Model 950XL3.