

# Model 975XL3

# **Reduced Pressure Principle Assembly**

#### **Application**

Ideal for use where Lead-Free\* valves are required. Designed for installation on potable water lines to protect against both backsiphonage and backpressure of contaminated water into the potable water supply. Assembly shall provide protection where a potential health hazard exists.

#### **Standards Compliance**

- ASSE® Listed 1013
- cUPC® Listed
- CSA® Certified B64.4
- UL® Classified (less shut-off valves)
- C-UL® Classified
- AWWA Compliant C511
- Approved by the Foundation for Cross Connection Control and Hydraulic Research at the University of Southern California
- Meets the requirements of NSF/ANSI/CAN 61 and 372\* \*(Less than 0.25% Weighted Average Lead Content)

#### **Materials**

Main valve body Low Lead Cast Bronze ASTM B 584 Low Lead Cast Bronze ASTM B 584 Access covers Fasteners Stainless Steel. 300 Series Elastomers Silicone (FDA Approved) Buna Nitrile (FDA Approved)

25 PSI

175 PSI

33°F

180°F

350 PSI

**Polymers** Noryl™

**Springs** Stainless Steel, 300 Series

Stainless Steel Ball valve handles

#### **Features**

Sizes: 1/2", 3/4", 1", 11/4", 11/2", 2" Minimum working water pressure Maximum working water pressure Minimum working water temperature Maximum working water temperature Hydrostatic test pressure Threaded end connections (FNPT)

### Relief Valve discharge port:

1/2" - 1" 0.29 sq. in. 11/4" - 11/2" 0.59 sq. in. 2" 0.93 sq. in.











#### **Options**

(Suffixes can be combined)

- with full port QT ball valves (standard, 1/2" 2"), and with integral male 45° flare SAE test fitting (standard, 1/2" - 1")
- with integral male 45° flare SAE test fitting □ FT (11/4" - 2", contact factory for approvals)
- with Model SXL lead-free wye type strainer  $\sqcap$  S
- □ SE with 90° elbows (1/2" - 1")
- with union ball valves (3/4" - 2")

#### Accessories

- ☐ Air gap (Model AG-X)
- ☐ Repair kits (see repair kit guide for full list)
- ☐ Thermal expansion tank (Model XT)
- ☐ Soft seated check valve (Model 40XL2)
- ☐ Shock arrester (Model 1260XL)
- ☐ QT-SET Quick Test Fitting Set (1 1/4" 2")

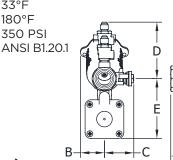
### Air Gap Part Numbers Repair Kit Part Numbers

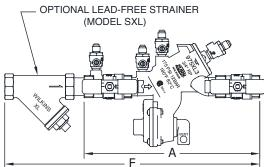
AG-4 (1 1/4" - 1 1/2") RK34-975XL3 (1/2" & 3/4")

AG-5 (2") RK1-975XL3

AG-8 (1/2" - 1") RK114-975XL3 (1 1/4" & 1 1/2")

RK2-975XL3





#### Dimensions & Weights (do not include pkg.)

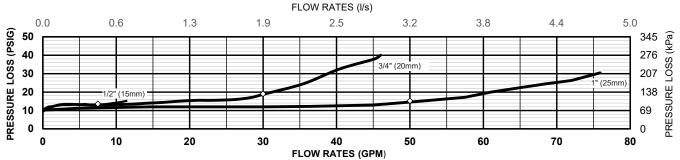
		DIMENSIONS (approximate)											WEIGHT		
MODEL SIZE		А		В		С		D		E		F		WITH BALL VALVES	
in.	mm	in.	mm	in.	mm	in.	mm	in.	mm	in.	mm	in.	mm	lbs.	kg
1/2	15	9 5/16	237	1 3/8	35	1 1/2	38	3 7/32	82	3 3/8	86	13 1/16	332	4	1.8
3/4	20	10	254	1 3/8	35	1 11/16	43	3 7/32	82	3 3/8	86	14 1/8	359	4	1.8
1	25	11 13/16	300	1 9/16	40	1 15/16	49	3 7/16	87	3 1/2	89	16 3/16	412	6	2.7
11/4	32	15 9/16	396	1 9/16	40	2 1/2	64	4 1/16	104	5 3/16	133	21 1/8	537	15	6.8
11/2	40	15 11/16	399	1 9/16	40	3 1/8	79	4 1/16	104	5 3/16	133	22 3/8	569	16	7.3
2	50	17 7/8	454	1 15/16	49	3 1/2	89	4 15/16	126	6 5/8	169	25 7/8	657	22	10

1747 Commerce Way, Paso Robles, CA U.S.A. 93446 Ph. 855-663-9876, Fax 805-238-5766 In Canada | Zurn Industries Limited

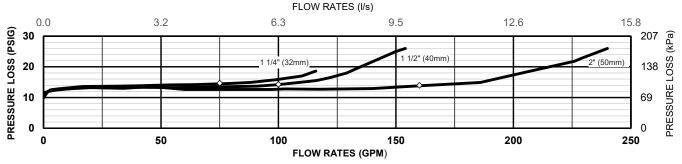
7900 Goreway Drive, Unit 10, Brampton, Ontario L6T 5W6, 877-892-5216 www.zurn.com

Rev. F Date: 4/24 Document No. BF-975XL3 Product No. Model 975XL3 Patent zurn.com/patents

# MODEL 975XL3 1/2", 3/4" & 1" (STANDARD & METRIC)



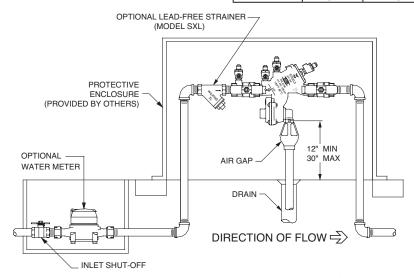
# MODEL 975XL3 1 1/4", 1 1/2" & 2" (STANDARD & METRIC)



#### **Typical Installation**

Local codes shall govern installation requirements. To be installed in accordance with the manufacturers' instructions and the latest edition of the Uniform Plumbing Code. Unless otherwise specified, the assembly shall be mounted at a minimum of 12" (305mm) and a maximum of 30" (762mm) above adequate drains with sufficient side clearance for testing and maintenance. The installation shall be made so that no part of the unit can be submerged.

Capacity thru Schedule 40 Pipe									
Pipe size	5 ft/sec	7.5 ft/sec	10 ft/sec	15 ft/sec					
1/8"	1	1	2	3					
1/4"	2	2	3	5					
3/8"	3	4	6	9					
1/2"	5	7	9	14					
3/4"	8	12	17	25					
1"	13	20	27	40					
1 1/4"	23	35	47	70					
1 1/2"	32	48	63	95					
2"	52	78	105	167					



## **OUTDOOR INSTALLATION**

#### **Specifications**

The Reduced Pressure Principle Backflow Preventer shall be certified to NSF/ANSI/CAN 61, shall be ASSE® Listed 1013, rated to 180°F, and supplied with full port ball valves. The main body and access covers shall be low lead bronze (ASTM B 584), the seat ring and all internal polymers shall be Noryl™ and the seat disc elastomers shall be silicone. The first and second checks shall be at an angle and be accessible for maintenance without removing the relief valve or the entire device from the line. The checks shall share a single access cover and test cocks shall be accessible from the top of the device. If installed indoors, the installation shall be supplied with an air gap adapter. The Reduced Pressure Principle Backflow Preventer shall be a ZURN WILKINS Model 975XL3.