

Model 20XL

Water Pressure Reducing Valve with Integral Strainer

Application

Ideal for use where Lead-Free* valves are required. Designed for installation on potable water lines to reduce high inlet pressure to a lower outlet pressure. The integral strainer makes this device most suitable for residential and water systems that require frequent cleaning of sediment and debris. The direct acting integral by-pass design prevents buildup of excessive system pressure caused by thermal expansion. The balanced stem design enables the pressure reducing valve (PRV) to react in a smooth and responsive manner to changes in system flow demand, while at the same time, providing protection from inlet pressure changes.

Standards Compliance

- ASSE® Listed 1003
- · cUPC® Listed
- · CSA® Certified B356
- · Meets the requirements of NSF/ANSI/CAN 61

Materials

Main Valve Body Lead-Free* cast bronze

Bell Housing UV resistant polymer composite

Stem Lead-Free* brass Elastomers EPDM, Buna nitrile

Cartridge Acetal

Spring 300 series stainless steel
Strainer Screen 300 series stainless steel
*(0.25% MAX. WEIGHTED AVERAGE LEAD CONTENT)

Features

Sizes 3/4", 1"

Max. working water pressure 300 psi

Max. working water temperature 140°F

Reduced pressure range 25 to 75 psi

Factory preset 50 psi

Threaded connections (FNPT) ANSI B1.20.1 Copper connections (female) ANSI B16.22









1" 20XL

1" 20XLPEX

Options

- standard with single FNPT union connection
 with female copper sweat union connection
- □ C with female copper sweat union connections□ DU with double FNPT union connections
- $\hfill \square$ DUC with double female copper sweat union connections
- $\hfill \square$ DULU with two integral FNPT connections (no unions)
- □ PEX with integral male crimp pex (ASTM F1807)

barb connections for cross-linked

polyethylene tubing

☐ EPEX - with integral male expansion pex (ASTM F1960)

barb connections for cross-linked

polyethylene tubing

Accessories

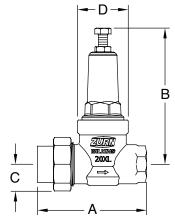
- ☐ RK34-1-20XL Repair kit, for all 3/4" and 1" 20XL
- In-line Spacer Nipple Kits
- ☐ SPK34-20XL 3/4" with FNPT union connections
- ☐ SPK34-20XLC 3/4" with copper sweat union connections
- ☐ SPK1-20XL 1" with FNPT union connections
- ☐ SPK1-20XLC 1" with copper sweat union connections

Retrofit Kits: Order and Install with 20XLDULU to replace existing PRV

	EXISITING INSTALLATION TYPE:	S	SINGLE U	NION		DOUBLE UNION					
	EXISITING MODEL:	NR3XL, NR3, BR4		70XL, 70		NR3XL, NR3, BR4		70XL, 70			
	SIZE:	3/4"	1"	3/4"	1"	3/4"	1"	3/4"	1"		
RETROFIT KIT	RFK34-NR3-20XL	•				•					
	RFK1-NR3-20XL		•				•				
	RFK34-70-20XL			•							
	RFK34-70DU-20XL							•			
	RFK1-70-20XL				•				•		

Dimensions & Weights (do not include pkg.)

SIZE			DIMENSIONS												
		CONNECTIONS	А		В		С		D		ROUGH-IN LENGTH		WEIGHT		
in.	mm		in.	mm	in.	mm	in.	mm	in.	mm	in.	mm	lbs.	kg	
3/4	20	LESS UNION	2 15/16	75	4 11/16	119	7/8	22	1 3/4	44	1 7/8	48	1.0	0.5	
3/4	20	SINGLE UNION	3 7/8	98	4 11/16	119	7/8	22	1 3/4	44	2 13/16	71	1.2	0.5	
3/4	20	DOUBLE UNION	4 7/8	124	4 11/16	119	7/8	22	1 3/4	44	3 13/16	97	1.5	0.7	
3/4	20	CRIMP PEX	4 3/16	106	4 11/16	119	3/4	20	1 3/4	44	2 7/8	73	0.8	0.4	
3/4	20	EXPANSION PEX	4 9/16	116	4 11/16	119	3/4	20	1 3/4	44	2 11/16	68	1.0	0.5	
1	25	LESS UNION	3 1/4	83	4 11/16	119	1 1/16	27	1 3/4	44	1 7/8	48	1.1	0.5	
1	25	SINGLE UNION	4 1/8	105	4 11/16	119	1 1/16	27	1 3/4	44	2 13/16	72	1.4	0.6	
1	25	DOUBLE UNION	5 1/16	129	4 11/16	119	1 1/16	27	1 3/4	44	3 3/4	95	1.7	0.8	
1	25	CRIMP PEX	4 1/4	108	4 11/16	119	3/4	20	1 3/4	44	2 11/16	68	0.9	0.4	
1	25	EXPANSION PEX	5 1/16	129	4 11/16	119	3/4	20	1 3/4	44	2 11/16	68	1.0	0.5	



Zurn Industries, LLC | Wilkins

1747 Commerce Way, Paso Robles, CA U.S.A. 93446 Ph. 855-663-9876, Fax 805-238-5766

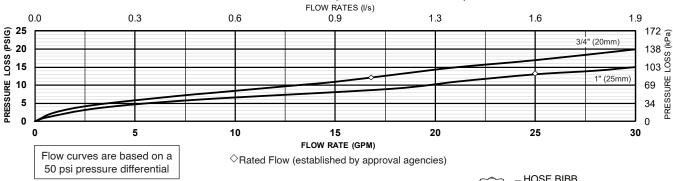
In Canada | Zurn Industries Limited

7900 Goreway Drive, Unit 10, Brampton, Ontario L6T 5W6, 877-892-5216

www.zurn.com

Rev. F Date: 2/23 Document No. REG-20XL Product No. Model 20XL Patent zurn.com/patents

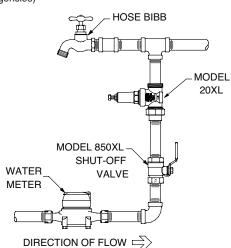
MODEL 20XL 3/4" & 1" (STANDARD AND METRIC)



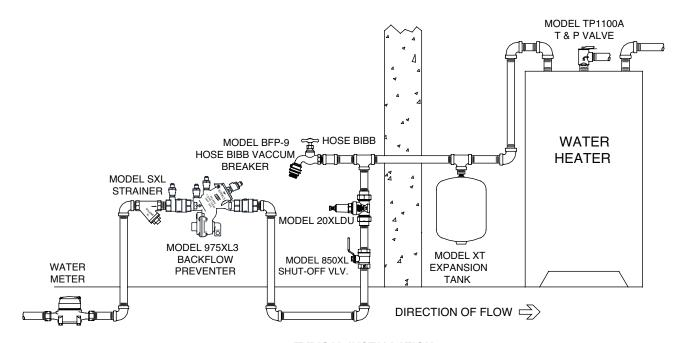
Typical Installation

Local codes shall govern installation requirements. Unless otherwise specified, the assembly shall be mounted in accordance with the latest edition of the Uniform Plumbing Code. The Model 20XL may be installed in any position. The assembly shall be installed with sufficient side clearance for testing and maintenance. Multiple installations are recommended for wide demand variations or where the desired pressure reduction is more than 3 to 1 (ie: 150 psi inlet reduced to 50 psi outlet).

<u>CAUTION:</u> Anytime a pressure reducing valve is adjusted, a pressure gauge must be used downstream to verify correct pressure setting. Do not bottom adjustment bolt on bell housing. For pex tube installations, do not exceed the rated pressure or temperature of the tube. Consult with the tubing specification sheet for details.



OUTDOOR INSTALLATION



TYPICAL INSTALLATION

Specifications

The Water Pressure Reducing Valve shall be certified to NSF/ANSI/CAN 61, ASSE® Listed 1003, and CSA® Certified B356, available with single union, double union, less union, crimp pex and expansion pex end connections. The main body shall be Lead-Free* cast bronze alloy. The bell shall be UV resistant polymer composite. The integral strainer screen shall be 300 series stainless steel. The cartridge shall incorporate an integral seat. The integral by-pass shall prevent excessive system pressure caused by thermal expansion. The seat disc elastomer shall be EPDM. The assembly shall be accessible for maintenance without removing the device from the line. The Water Pressure Reducing Valve shall be a ZURN WILKINS Model 20XL.