

# Model 625XL

# Competitor Replacement PRV with Integral By-pass Check Valve and Strainer

### **Application**

This valve directly replaces a single union competitor model 25AUB. Ideal for use where Lead-Free\* valves are required. Designed for installation on potable water lines to reduce high inlet pressure to a lower outlet pressure. The integral strainer makes this device most suitable for residential and commercial water systems requiring frequent cleaning because of sediment and debris. The direct acting integral by-pass design prevents buildup of excessive system pressure caused by thermal expansion. The balanced piston design enables the regulator to react in a smooth and responsive manner to changes in system flow demand, while at the same time, providing protection from inlet pressure changes.

# **Standards Compliance**

- ASSE® Listed 1003
- IAPMO® Listed
- · CSA® Certified
- · City of Los Angeles Approved
- Meets the requirements of NSF/ANSI/CAN 61\*
- \*(0.25% MAX. WEIGHTED AVERAGE LEAD CONTENT)

### **Materials**

Main valve body
Access covers

Low Lead Cast Bronze ASTM B 584
Low Lead Cast Bronze ASTM B 584

Low Lead Brass

Fasteners Stainless Steel, 300 Series

Stem & plunger Low Lead Cast Bronze ASTM B 584

Low Lead Brass

Elastomers Buna Nitrile, (FDA Approved)

EPDM, (FDA Approved)

Cap gaskets Natural Vulcanized Fibre

Acetal (Delrin™)

Strainer screen Stainless Steel, 300 Series Strainer

Seat Stainless Steel, 300 Series

#### **Features**

Sizes: 3/4", 1"

Maximum working water pressure 300 psi Maximum working water temperature 140°F Reduced pressure range (standard) 25 psi t

Reduced pressure range (standard) 25 psi to 75 psi Factory preset 50 psi

Factory preset 50 psi Hydrostatic test pressure 300 psi





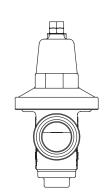
LEAD FRE

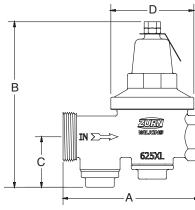


#### **Options**

(Suffixes can be combined)

- standard with 20 mesh strainer screen, SU, FNPT
  - C copper sweat connection
  - HR 75 psi to 125 psi spring range, factory set at 85 psi
- ☐ HLR 10 psi to 125 psi spring range, factory set at 50 psi ☐HTSTSC- 180°F maximum temp, stainless steel trim,
  - - spring, sealed cage
  - L less integral by-pass check valve
  - SULU single union connection valve, less union assembly (for replacements where existing union nut and
    - tailpiece will be used)
- LPV 180°F maximum temp with 10 psi to 35 psi
  - spring range, factory set at 20 psi
- LPC 140°F maximum temp with 10 psi to 35 psi spring range, factory set at 20 psi (2" field
  - set only)
    SC sealed cage bell housing and stainless steel
    - adjustment screw
- P tapped and plugged for gaugeG tapped and plugged with gauge
- CH Chrome stem & plunger





# Dimensions & Weights (do not include pkg.)

### Model 625XLSULU Shown Above

SIZE		CONNECTIONS	DIMENSIONS (approximate)								WEIGHT	
			Α		В		С		D		VVEIGHT	
in.	mm		in.	mm	in.	mm	in.	mm	in.	mm	lbs.	kg.
3/4	20	SINGLE UNION	5 5/16	135	5 1/2	140	1 1/4	32	2 3/4	70	3	1.5
3/4	20	LESS UNION	4 5/8	117	5 1/2	140	1 1/4	32	2 3/4	70	3	1.5
1	25	SINGLE UNION	6	152	7 1/4	184	2	51	3 3/8	86	5	2.5
1	25	LESS UNION	5 3/16	132	7 1/4	184	2	51	3 3/8	86	5	2.5

Zurn Industries, LLC | Wilkins

1747 Commerce Way, Paso Robles, CA U.S.A. 93446 Ph. 855-663-9876, Fax 805-238-5766

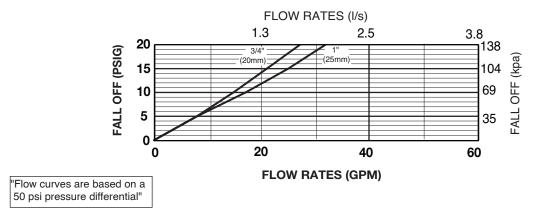
In Canada | Zurn Industries Limited

7900 Goreway Drive, Unit 10, Brampton, Ontario L6T 5W6, 877-892-5216

www.zurn.com

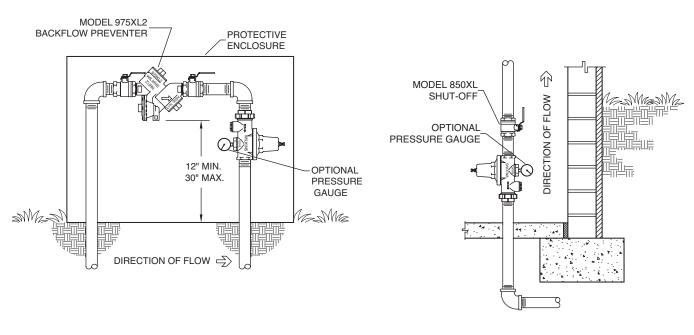
Rev. C
Date: 11/19
Document No. REG-625XL
Product No. Model 625XL
Patent zurn.com/patents

# MODEL 625XL 3/4" & 1" (STANDARD & METRIC)



# **Typical Installation**

Local codes shall govern installation requirements. Unless otherwise specified, the assembly shall be mounted in accordance with the latest edition of the Uniform Plumbing Code. The Model 625XL may be installed in any position. If installed in a pit, vault or inside application, specify the "SC" sealed cage option. Multiple installations are recommend for wide demand variations or where the desired pressure reduction is more than 4 to 1 (i.e.: 200 psi inlet reduced to 50 psi outlet). CAUTION: Anytime a reducing valve is adjusted, a pressure gauge must be used downstream to verify correct pressure setting. Do not bottom adjustment bolt on bell housing.



# **OUTDOOR INSTALLATION**

**VERTICAL INSTALLATION** 

#### **Specifications**

The Pressure Reducing Valve shall be certified to NSF/ANSI/CAN 61, consist of a low lead bronze body and bronze bell housing, shall have separate access covers for the plunger and strainer screen and shall have a bolt to adjust the downstream pressure. The Pressure Reducing Valve shall reduce pressure in both flow and no-flow conditions. The bronze bell housing and access caps shall be threaded to the body and shall not require the use of ferrous screws. The Pressure Reducing Valve shall be a ZURN WILKINS Model 600XL or 625XL.